Specialty all-steel clamps:

Hold down clamps



Simply better.

Hold down clamps

The BESSEY® table clamp offering has a variety of options available for challenging table clamping on a T-Slot table.

The BSG clamp has a traditional bar clamp configuration while the BSN family of clamps have a lever handle with a ratcheting mechanism for controlled, fast and vibration proof clamping. Ideal for machines equipped with "T" slots.

A cantilevered option keeps the handle behind the clamp's rail for minimal obstruction to the tool head while the BESSEY® FC24-8 clamp may be used in a variety of ways to accommodate your needs while clamping.

Some great choices for challenging work applications



Hold down table clamp

Vibration proof, ratchet action for rapid clamping. Pressure pad self-adjusts on the workpiece. Drop forged steel clamping arm. Mounting hole accepts ¾" bolts.

	Max Clamping Height	Throat Depth	Clamping Force	Rail Profile	Fixing Hole	Approx. Weight
BS3N	8"	4.75"	1200 lbs	0.87" x 0.41"	0.51"	3.42 lbs
BS4N	8"	4.75"	1650 lbs	1.10" x 0.43"	0.65"	5.84 lbs
2400 HD-10	9.5"	5.5"	2220 lbs	1.18" x 0.59"	0.65"	7.80 lbs
BS6N	20"	5.5"	2220 lbs	1.18" x 0.59"	0.65"	8.82 lbs





Claw machine clamp, MCL

A cantilever jaw for clamping in tight spaces with the screw positioned outside of work area. Use for drilling and light milling work. Full rotation outside of the work area. Mounting hole accepts 5%" bolts.

	Max Clamping Height	Throat Depth	Clamping Force	Rail Profile	Fixing Hole	Approx. Weight
MCL8	8"	4.84"- 5.5"	1450 lbs	1.10" x 0.43"	0.65"	6.74 lbs





Specialty all-steel clamps: Hold down clamps



Simply better.

Hold down table clamps, BSG

For fastening to tables and other equipment. Long life due to heatresistant pressure plate with sintered steel insert, which can be tilted up to 35°. Mounting hole accepts 5/8" bolts.

	Max Clamping Height	Throat Depth	Clamping Force	Rail Profile	Fixing Hole	Approx. Weight
BSG21-14	8.25"	5.5"	2650 lbs	1.18" x 0.59"	0.65"	7.10 lbs





Jig & fixture, FC

A full rotation of 360° for easy work-piece removal. The pressure plate swivels up to 35° and the bushing O/D is $1^{13}/_{16}$ ", and can fit a table thickness of ½" to 1 ½". Bushing can be set to be freely rotating, fixed or quick release position by adjusting or removing bottom plate.

	Clamping Capacity	Throat Depth	Clamping Force	Approx. Weight
FC24-8	8"	5 ½"	2660 lbs	6.45 lbs
3100459	In	ner/outer busl	hing set for FC24	

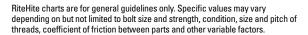




RiteHite Long Reach, Model L and Model S

Holds workpiece in place with the simple, self-positioning, single component design. Made of strong, ductile iron, for use on a T-slot hold down table in a machine shop. Swivel rocker attached to the body prevents loss. L series features a longer throw.

	Bolt Size	Max Clamping Height	Nominal Dimensions	Recommended Load Limit	Max Torque	Approx. Weight
375L	3/8"	1 ¹/́₄"	3¾ x 1 1/8 x 1 1/4	7,000 lbs	43 LB-FT	0.50 lbs
500L	1/2"	2 1/2"	5¾ x 1½ x 1½	8,800 lbs	73 LB-FT	1.39 lbs
625L	5/8"	3 ¹ /2"	6¾ x 1¾ x 1%	14,500 lbs	163 LB-FT	2.33 lbs
750L	3/4"	5"	9 x 2 1/8 x 2 1/4	19,000 lbs	237 LB-FT	4.96 lbs
1000L	1"	5"	11 ¹ /8 x 2 ⁷ /8 x 3 ³ /8	51,000 lbs	850 LB-FT	12.80 lbs
376S	3/8"	1"	3 x 1 ¹ / ₈ x 1 ¹ / ₄	8,800 lbs	55 LB-FT	0.43 lbs
501S	1/2"	1 3/4"	41/4 x 17/16 x 11/2	13,200 lbs	110 LB-FT	1.04 lbs
626S	5/8"	2 3/4"	5 ¹ / ₂ x 1 ³ / ₄ x 1 ⁵ / ₈	19,000 lbs	213 LB-FT	2.10 lbs
751S	3/4"	3 ¹ /2"	7 x 2 ¹ /8 x 2 ¹ /4	27,600 lbs	345 LB-FT	4.00 lbs
1001S	1"	3"	9 x 2 ⁷ /8 x 3 ³ /8	67,000 lbs	1,116 LB-FT	10.00 lbs









Specialty all-steel clamps: Hold down clamps



Simply better.

Compact clamp with open fixing hole, BAS

Space saving compact design. Mounting hole open for M10 / M12 (3/8, 7/16).

	Opening Max.	Throat Depth	Clamping Force	Clamping Arm Length			
BAS-C9-4	88 mm/3.46"	40 mm/1.57"	3600 lbs.	75 mm/2.95"			
3101428		Arm for BAS-C9-4					
BAS-C10-6	97 mm/3.82"	60 mm/2.36"	2700 lbs.	94 mm/3.70"			
3101429	Arm for BAS-C10-6						





BAS-CB compact clamp with closed mounting hole

Space saving compact design. Mounting hole closed for M10 / M12 (%, %).

	Opening Max.	Throat Depth	Clamping Force	Clamping Arm Length				
BAS-CB9-4	88 mm/3.46"	40 mm/1.57"	3600 lbs.	75 mm/2.95"				
3101428		Arm for BAS-CB9-4						
BAS-CB10-6	97 mm/3.82"	60 mm/2.36"	2700 lbs.	94 mm/3.70"				
3101429		Arm for BAS-CB10-6						

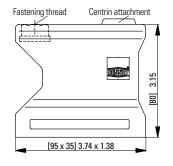




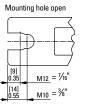
Base unit BASO

BASO adds an extra 80 mm of height. Stackable up to 10 units. Suitable for all BESSEY® BAS clamps. Mounting hole open for M10 / M12 (%, 1/16). Includes socket head screw.

BAS0	Opening Max. 80 mm/3.15"	Fastening Thread M10







BASKN wrench with T-bar

T-bar wrench with adjustment tool for M10/M12 (3/8, 7/16) socket head screws. For all BESSEY® BAS clamps.

	Width across	Width across	T-Bar
	flats, allen key	flats, ball head	length
BASKN	SW11	SW8-SW10	230 mm/9.06"



Service Part

3101431 BAS Arm Tip, set of 4

Table of dimensions BAS

	Opening Max A mm/Inches	Opening Optimal A1 mm/Inches	Throat Depth B mm/Inches	Distance B1 mm/Inches	Clamping Arm R mm/Inches	Housing Height [H] mm/Inches	Clamping Force Max. Ibs.
BAS-C9-4	88/3.46	42/1.65	40/1.57	36.5/1.44	75/2.95	78/3.07	3600
BAS-C10-6	97/3.82	42/1.65	60/2.36	36.5/1.44	94/3.70	78/3.07	2700
BAS-CB9-4	88/3.46	42/1.65	40/1.57	36.5/1.44	75/2.95	78/3.07	3600
BAS-CB10-6	97/3.82	42/1.65	60/2.36	36.5/1.44	94/3.70	78/3.07	2700
BAS0	80/3.15	-	_	_	_	80/3.15	_

besseytools.com

