DREMEL

Versatile Tool Systems™

2010-2011 Product and Accessories Catalog





Dremel Experts: US: 1 (800) 437-3635 Canada: 1 (888) 285-3476

INDEX

Corded Rotary Tools*

4 - 5	Rotary Tool Overview	12	Dremel® 200 Serie
6 - 9	Dremel® 4000	13	Dremel®100 Series
10 - 11	Dremel® 300 Series		

Cordless Rotary Tools*

14 - 15	8200 Cordless 12VMAX	20	Two-Speed Cordless
16 - 17	10.8V Lithium-Ion Cordless™	21	MiniMITE® Cordless
18 - 19	Dremel® Stylus™		

Rotary Tool Attachments*

Chain
ıts

Rotary Tool Accessories*

28 - 29	Carving/Engraving	36 - 37	Cleaning/Polishing
30	Routing	38 - 39	Sanding
31 - 32	Grinding/Sharpening	40 - 41	Miscellaneous
33 - 35	Cutting	41 - 43	Accessory Kits

Multi-Max[™] Tool System and Accessories* - 44-49

Trio™ Tool System and Accessories* - 50-52

VersaTip™ Multipurpose Tool and Accessories* - 53

Engraver and Accessories*- 54

^{*} Features and specifications subject to change without notice.



Call for Your Free Dremel DVD 1(800) 437-3635



Customer Support

Answering questions for consumers about our tools is accomplished by a well-prepared staff known as the Dremel Experts. With over 450 total years of combined work experience, the Dremel Experts are ready to serve you. Call:

1-800-4-DREMEL (1-800-437-3635) USA. 1-888-285-3476 CANADA. www.dremel.com

DREMEL

The Makers of Versatile Tool Systems™



What Is a Rotary Tool?

Rotary tools are hand held power tools that use high-speed and low torque to undertake a variety of useful tasks with control and precision. Since AJ Dremel invented the first rotary tool over 75 years ago, no other brand has worked harder to bring users a more complete and innovative system of rotary tools, accessories and attachments. Over the years Dremel rotary tools have become the gold standard in versatility, performance, and quality by which all other rotary tools are judged.



What Is an Oscillating Tool?

Oscillating tools like rotary tools use a variety of accessories to accomplish a wide range of DIY tasks for repair, remodeling and restoration. However, rather than spin like a rotary tool, oscillating tools use rapid side- to-side motion to cut, scrape, sand, remove grout, grind and more. You can rest assured that a Dremel oscillating tool will help you get the job done with superior versatility, durability, and control.



What Is a Trio Tool?

The Dremel Trio allows users to cut, sand, and rout using one multi-purpose tool. Featuring a system of accessories and attachments to increase versatility, Trio users can cut multiple materials including wood, plastic, drywall, sheet metal, wall tile and more without switching tools. The tool's unique, 360-degree cutting technology and plunge-cut ability allows users to make quick and controlled cuts, while its unique, 90-degree pivoting handle facilitates added comfort, control, and accuracy.



Tools That Perform When the Other Tools Won't.

A comment we hear frequently is, "The only way I could have done it was with a Dremel tool." The Dremel tool attributes of compact size, versatility, precision, and superior ergonomics are perfect for working in tight spaces, making one tool do many things, finishing the last detail, and doing it all with a comfortable tool. The Dremel brand versatile tool systems to help you make your large or small project a success



DREMEL

ROTARY TOOL OVERVIEW - CORDED



Model	4000	300 SERIES	200 SERIES	100 SERIES
Amps	1.6	1.15	1.15	1.15
Speed Range	5,000 through 35,000 RPM	5,000 through 35,000 RPM	15,000 and 35,000 RPM	35,000 RPM
Electronic Feedback Control	Yes	No	No	No
Number of Speeds	Variable	Variable	2	1
Soft Grip	Yes	Yes	No	No
Grip Style	In-line	In-line	In-line	In-line
Separate On/Off Speed Control	Yes	No	No	No
Accepts High Performance Attachments	Yes	No	No	No
Weight [oz.]	18.8	18.0	18.0	18.0
Warranty	5 year	4 year	3 year	2 year

TOOL VERSATILITY LEVELS

4000	High (BASIC HIGH Variable Speed	Can be used with all Dremel accessories and attachments
300 SERIES	Intermediate (BASIC HIGH) Variable Speed	Can be used with all Dremel accessories and attachments except MS400 and PL400 attachments
200SERIES	Basic + BASIC HIGH Two Speed	Can be used with all Dremel accessories and attachments except MS400 and PL400 attachments
100 SERIES	Basic BASIC HIGH Single Speed	Can be used with most Dremel accessories and a selection of attachments

ROTARY TOOL OVERVIEW - CORDLESS



Model	8200	10.8V°	STYLUS®	7.2V°	4.8V®
Voltage	10.8	10.8	7.2	7.2	4.8
Battery Type	Lithium Ion	Lithium Ion	Lithium Ion	Ni Cd	Ni Cd
Speed Range	5,000 through 30,000 RPM	5,000 through 35,000 RPM	5,000 - through 25,000 RPM	10,000 and 20,000 RPM	6,500 and 13,000 RPM
Electronic Feedback Control	No	No	No	No	No
Number of Speeds	Variable	Variable	Variable	2	2
Soft Grip	Yes	Yes	Yes	No	No
Grip Style	In-line	In-line	Pistol	In-line	In-line
Separate On/Off Speed Control	Yes	No	Yes	No	No
Accepts High Performance Attachments	Yes	No	No	No	No
Weight [oz.]	22.0	14.0	9.0	12.0	9.0
Warranty	2 year	2 year	2 year	2 year	2 year

8200	High (BASIC HIGH Variable Speed	Can be used with all Dremel accessories and attachments
10.8V°	Intermediate (BASIC HIGH Variable Speed	Can be used with all Dremel accessories and attachments except MS400 and PL400 attachments
STYLUS° 7.2V°	Basic + BASIC HIGH Two Speed	Can be used with most Dremel accessories and a selection of attachments
4.8V°	Basic BASIC HIGH Two Speed	Can be used with most Dremel accessories and no attachments

DREMEL40

Limited Warranty

Separate On/Off Switch

Does it All, Better.™

Retains speed setting for ease of use.

Quick Collet Lock

For fast accessory changes.

Pencil Grip

Close to bit.

360° Grip Zone

With soft grip for comfort and control.

Versatility

HIGH BASIC



Designed to utilize the power and performance of the High Performance Rotary Tool.







Electronic Feedback

Maintains speed under load.

DREMEL

Variable Speed

For greater versatility. Controls do not interfere with grip.



For maximum performance at all speeds.

Replaceable Motor Brushes

For longer motor life.

4000 KIT - MODEL 4000-6/50

DREMEL

CONTENTS

- 4000 High Performance Rotary Tool
- Planer
- · Flex Shaft
- · Circle Cutter
- · Sanding/Grinding Guide
- Cutting Guide
- Detail Nose Piece
- Lawn Mower and Garden Tool Sharpener
- · Storage Case
- · Accessory Case
- · Ouick Start Book
- Wrench
- 1/8" Collet

50 ASSORTED ACCESSORIES

- 107 Engraving cutter
- 150 Drill bit
- 191 High speed cutter
- 194 High speed cutter
- 401 Mandrel
- 402 Mandrel
- **405** Bristle brush
- **407** Coarse 1/2" sanding drum **408** Coarse 1/2" sanding band (2)
- **411** Coarse sanding discs (2)
- 412 Medium sanding discs (2)
- **413** Fine sanding discs (2)
- **414** Small felt wheel (3)

- **420** HD emery cut-off wheel (4)
- **421** Polishing compound
- **428** Carbon steel brush
- 429 Large felt wheel
- 432 Medium 1/2" sanding band (2) EZ423 EZ Lock cloth polishing wheel
- **442** Carbon steel brush
- **445** Fine 1/2" sanding band (2)
- **481** 3/32" collet
- **540** 1-1/4" cut-off wheel bulk
- **541** Aluminum oxide wheel
- **561** Multipurpose cutting bit
- **932** Aluminum oxide stone
- 8193 Aluminum oxide stone

84922 Silicon carbide stone EZ402 EZ Lock mandrel

EZ409 1-1/2" Thin reinforced cutoff wheel

EZ456 1-1/2" reinforced

cutoff wheel (2) **EZ476** 1-1/2" reinforced

cutoff wheel (2)

EZ511 180 and 280 grit abrasive buffs

EZ512 320 grit abrasive buff

4000 KIT - MODEL 4000-3/34



CONTENTS

- · 4000 High Performance **Rotary Tool**
- · Detailer's Grip
- · Sanding/Grinding Guide
- · Cutting Guide

- · Storage Case
- Accessory Case
- · Quick Start Book
- Wrench
- 1/8" Collet

34 ASSORTED ACCESSORIES

107 Engraving cutter

150 Drill bit

401 Mandrel

402 Mandrel

403 Bristle brush

407 Coarse 1/2" sanding drum

408 Coarse 1/2" sanding band

411 Coarse sanding discs (2)

412 Medium sanding disc

413 Fine sanding disc

414 Small felt wheel (3)

420 HD emery cut-off wheel (2)

421 Polishing compound

428 Carbon steel brush

429 Large felt wheel (2)

432 Medium 1/2" sanding band (3) EZ402 EZ Lock mandrel

445 Fine 1/2" sanding band (2)

481 3/32" collet

540 1-1/4" cut-off wheel bulk

561 Multipurpose cutting bit

932 Aluminum oxide stone

8193 Aluminum oxide stone

84922 Silicon carbide stone

85602 Silicon carbide stone

EZ456 1-1/2" reinforced

cutoff wheel

4000 KIT - MODEL 4000-2/30



CONTENTS

- 4000 High Performance **Rotary Tool**
- · Sanding/Grinding Guide
- · Circle Cutter
- · Storage Case

- Accessory Case
- Quick Start Book
- Wrench
- 1/8" Collet

30 ASSORTED ACCESSORIES

191 High speed cutter

401 Mandrel

402 Mandrel

407 Coarse 1/2" sanding drum

408 Coarse 1/2" sanding band (3)

411 Coarse sanding discs (3)

412 Medium sanding discs (2)

413 Fine sanding discs (20)

414 Small felt wheel

420 HD emery cut-off wheel (2)

421 Polishing compound

426 Fiberglass cut-off wheel (2)

428 Carbon steel brush

429 Large felt wheel

432 Medium 1/2" sanding band (2)

445 Fine 1/2" sanding band (2)

541 Aluminum oxide wheel

561 Multipurpose cutting bit

932 Aluminum oxide stone

84922 Silicon carbide stone

Limited

Warranty

DREMEL300

Dynamic Styling

For additional comfort and control every time you use your rotary tool.

Ball Bearing Universal Motor

Runs cool and smooth under load.

Increased Comfort Grip Area

For more comfort and control.

Improved Convenient Collet Lock Button

For quick and easy accessory changes.



BASIC







For longer motor life.

5,000 - 35,000 RPM **Speed Range**

No other AC power tool is faster. "Let speed do

the work!"

Keeps the wrench at your fingertips.

On-Tool Wrench Storage

300 SERIES KIT - MODEL 300-1/24



CONTENTS

- 300 Series Variable Speed Rotary Tool
- · Circle Cutter
- · Storage Case
- Accessory Case
- · Quick Start Book
- Wrench
- 1/8" Collet

ACCESSORIES

- 191 High speed cutter
- 402 Mandrel
- 403 Bristle brush
- **407** Coarse 1/2" sanding drum
- **420** HD emery cut-off wheel (2)
- **421** Polishing compound
- 422 Felt buff cone
- 426 Fiberglass cut-off wheel
- **428** Carbon steel brush
- 429 Large felt wheel
- 430 Coarse 1/4" sanding drum
- 431 Coarse 1/4" sanding band
- 442 Carbon steel brush
- 540 1-1/4" cut-off wheel

- 8193 Aluminum oxide stone
- 85422 Silicon carbide stone

24 ASSORTED

- 401 Mandrel

- 414 Small felt wheel (2)

- **432** Medium 1/2" sanding band

- **561** Multipurpose cutting bit
- 932 Aluminum oxide stone
- 952 Aluminum oxide stone

300 SERIES KIT - MODEL 300-2/28

CONTENTS

- 300 Series Variable Speed Rotary Tool
- · Lawn Mower and Garden Tool Sharpener
- · Cutting Guide
- · Storage Case
- Accessory Case
- Quick Start Book
- Wrench
- 1/8" Collet

28 ASSORTED **ACCESSORIES**

- 105 Engraving cutter
- 107 Engraving cutter
- 150 Drill bit
- High speed cutter
- 194 High speed cutter
- **401** Mandrel (2)
- 402 Mandrel
- 403 Bristle brush
- 405 Bristle brush
- **407** Coarse 1/2" sanding drum
- 408 Coarse 1/2" sanding band
- 414 Small felt wheel
- 421 Polishing compound
- 426 Fiberglass cut-off wheel
- 428 Carbon steel brush
- 429 Large felt wheel
- **432** Medium 1/2" sanding band
- 445 Fine 1/2" sanding band
- 481 3/32" collet
- **511** Medium abrasive buff
- **540** 1-1/4" cut-off wheel
- 560 Drywall cut-out bit 561 Multipurpose cutting bit
- 932 Aluminum oxide stone
- 952 Aluminum oxide stone
- 7144 Diamond wheel point
- 84922 Silicon carbide stone



200 SERIES KIT - MODEL 200-1/21



CONTENTS

- · Two-Speed Rotary Tool
- · Cutting Guide
- Corrugated Storage Case
- · Product Reference Sheet
- Wrench
- 1/8" Collet

21 ASSORTED **ACCESSORIES**

194 High speed cutter

401 Mandrel

402 Mandrel

407 Coarse 1/2" sanding drum

414 Small felt wheel (2)

415 Dressing stone

420 HD emery cut-off wheel

421 Polishing compound

425 Emery wheel (2)

426 Fiberglass cut-off wheel

429 Large felt wheel (2)

432 Medium 1/2" sanding band

445 Fine 1/2" sanding band

561 Multipurpose cutting bit

932 Aluminum oxide stone

8193 Aluminum oxide stone 83142 Silicon carbide stone

84922 Silicon carbide stone

200 SERIES KIT - MODEL 200-1/15



CONTENTS

- Two-Speed Rotary Tool
- Lawn Mower and Garden Tool Sharpener
- · Corrugated Storage Case
- · Product Reference Sheet
- Wrench
- 1/8" Collet

15 ASSORTED **ACCESSORIES**

Runs cool and smooth

- 194 High speed cutter
- 401 Mandrel

under load.

- 402 Mandrel
- **407** Coarse 1/2" sanding drum
- 408 Coarse 1/2" sanding band
- **420** HD emery cut-off wheel
- 421 Polishing compound
- **422** Felt buff cone
- 425 Emery wheel
- 426 Fiberglass cut-off wheel
- 429 Large felt wheel
- **432** Medium 1/2" sanding band
- 932 Aluminum oxide stone 8193 Aluminum oxide stone
- 83322 Silicon carbide stone

DREMEL 100 g

100 SERIES KIT - MODEL 100-N/7

· Ideal for sanding, carving and drilling.



Warranty



Versatility

BASIC

HIGH

7 ASSORTED **ACCESSORIES**

402 Mandrel

407 Coarse 1/2" sanding drum

415 Dressing stone

420 HD emery cut-off wheel

432 Medium 1/2" sanding band

932 Aluminum oxide stone

84922 Silicon carbide stone

CONTENTS

- · Single-Speed Rotary Tool
- · Product Reference Sheet
- Wrench
- 1/8" Collet

DREMEL8200

Does it All, Unplugged.™

Variable Speed: 5,000-30,000 RPM

Corded performance in a cordless tool.

Separate On/Off Switch

Retains speed setting for ease of use.

Quick Collet Lock

For fast accessory changes.

High-Performance Motor

For maximum performance at all speeds.

360° Grip Zone

With soft grip for comfort and control.

Versatility





8200 KIT - MODEL 8200-1/28



CONTENTS

- 8200 Cordless 12VMAX High Performance Rotary Tool
- · Cutting Guide
- Storage Case
- Accessory Case
- 1-Hour Battery Charger
- 12V^{MAX} Lithium-Ion Battery Pack (1)
- **Quick Start Book**
- Wrench
- 1/8" Collet

28 ASSORTED ACCESSORIES

- 191 High speed cutter
- 401 Mandrel
- 402 Mandrel
- **407** Coarse 1/2" sanding drum **408** Coarse 1/2" sanding band (3)
- **411** Coarse sanding discs (2)
- **414** Small felt wheel (2)
- **420** HD emery cut-off wheel (2)
- **421** Polishing compound
- 425 Emery wheel
- 429 Large felt wheel
- 432 Medium 1/2" sanding band (3) EZ402 EZ Lock mandrel
- **445** Fine 1/2" sanding band (2)
- **541** Aluminum oxide wheel
- 561 Multipurpose cutting bit
- 932 Aluminum oxide stone
- 8193 Aluminum oxide stone
- 84922 Silicon carbide stone
- **EZ456** 1-1/2" reinforced
- cutoff wheel



Limited Warranty For greater versatility. Controls do not interfere with grip.



CORDLESS 12VMAX HIGH PERFORMANCE ROTARY TOOL ACCESSORIES



12VMAX Lithium-Ion Battery Pack -Model 875



12VMAX 1-Hour Lithium-Ion Battery Charger -Model 876

8200 KIT - MODEL 8200-2/28



CONTENTS

- 8200 Cordless 12VMAX High Performance Rotary Tool
- · Right Angle Attachment
- · Cutting Guide
- Storage Case
- · Accessory Case
- 1-Hour Battery Charger
- 12VMAX Lithium-Ion Battery Packs (2)
- **Quick Start Book**
- Wrench
- 1/8" Collet

28 ASSORTED ACCESSORIES

- 191 High speed cutter
- 401 Mandrel
- 402 Mandrel
- **407** Coarse 1/2" sanding drum **408** Coarse 1/2" sanding band (3)
- **411** Coarse sanding discs (2)
- **414** Small felt wheel (2)
- **420** HD emery cut-off wheel (2)
- **421** Polishing compound
- **425** Emery wheel
- 429 Large felt wheel
- **432** Medium 1/2" sanding band (3)
- **445** Fine 1/2" sanding band (2)
- **541** Aluminum oxide wheel
- 561 Multipurpose cutting bit
- 932 Aluminum oxide stone
- 8193 Aluminum oxide stone
- 84922 Silicon carbide stone
- EZ402 EZ Lock mandrel EZ456 1-1/2" reinforced
- cutoff wheel

DREMEL10.8V

Variable Speed: 5,000 - 35,000 RPM

For precise control in a variety of materials and applications.

Small and Lightweight

For easier handling and less fatigue.

Soft Grip

Designed for superior control and balance.







Versatility

BASIC





DREMEL



10.8V LITHIUM-ION CORDLESS **ROTARY TOOL KIT - MODEL 8000-03**



CONTENTS

 10.8V Lithium-Ion Cordless Rotary Tool

432 Medium 1/2" sanding band (3)

541 Aluminum oxide wheel

8193 Aluminum oxide stone

84922 Silicon carbide stone

- Compact Storage Case
- 3-Hour Charger
- Wrench
- 1/8" Collet

WHY LITHIUM-ION?

More Power in a Smaller Size. Lithium-Ion technology delivers more power in a smaller size and with less weight than conventional Ni-Cd batteries.

Always Ready. When in storage, battery holds a charge 6X longer than standard Ni-Cd batteries.

No Memory Effects. Lithium-Ion batteries can be recharged at any time without reducing charge capacity or run time.

40 ASSORTED ACCESSORIES

150 Drill bit

401 Mandrel

402 Mandrel

191 High speed cutter

407 Coarse 1/2" sanding drum

408 Coarse 1/2" sanding band (4) 429 Large felt wheel (3)

409 Emery cut-off wheel (6)

411 Coarse sanding discs (10)

414 Small felt wheel (4)

420 HD emery cut-off wheel (2)

425 Emery wheel (2)

10.8V LITHIUM-ION CORDLESS ROTARY TOOL ACCESSORIES



Lithium-lon Battery Pack -Model 855-02



Lithium-lon Battery Charger -Model 856-02

DREMELSTYLUS

Versatility

25 ASSORTED **ACCESSORIES**

105 Engraving cutter **107** Engraving cutter

191 High speed cutter 194 High speed cutter 401 Mandrel 402 Mandrel 403 Bristle brush

414 Small felt wheel (4)

421 Polishing compound 425 Emery wheel

429 Large felt wheel (3)

512E Fine abrasive buff 932 Aluminum oxide stone

84922 Silicon carbide stone

430 Coarse 1/4" sanding drum

 Coarse 1/4" sanding band Medium 1/4" sanding band (2) Fine 1/4" sanding band 3/32" collet

Created to Fit Your Hand and Your Lifestvle™

- Always Ready
- Goes Everywhere

Finger-Tip On/Off Switch

For one-handed operation.

Unique Contoured Grip

Designed for superior precision, control, and comfort in your hand.

STYLUS KIT - MODEL 1100-N/25



CONTENTS

- Dremel Stylus Rotary Tool
- · Charging Base and Accessory Organizer
- Accessory Case
- Product Reference Sheet
- Wrench
- 1/8" Collet



Variable Speed 5,000 - 25,000 RPM

DREWEL

For precise control in a variety of materials and applications.



Limited Warranty

Compact and Ultra-Lightweight

Shaft Lock

For quick accessory changes.

Rechargeable 7.2V Lithium-ion Battery Holds a charge 2 years while in storage.

Docking Station Continually Charges

So the tool is always fully charged and ready to use.

Premium Accessories

Specifically for



intricate work.

WHY LITHIUM-ION?

More Power in a Smaller Size. Lithium-Ion technology delivers more power in a smaller size and with less weight than conventional Ni-Cd batteries.

Always Ready. When in storage, battery holds a charge **6X** longer than standard Ni-Cd batteries.

No Memory Effects. Lithium-Ion batteries can be recharged at any time without reducing charge capacity or run time.

7.2V TWO-SPEED CORDLESS KIT -MODEL 7700-1/15

Versatility BASIC HIGH

Limited

Warranty

- Two-speed 10.000 and 20.000 RPM.
- 7.2 volts of power. . . goes anywhere.

15 ASSORTED **ACCESSORIES**

191 High speed cutter

401 Mandrel

402 Mandrel

403 Bristle brush

407 Coarse 1/2" sanding drum

408 Coarse 1/2" sanding band

414 Small felt wheel

420 HD emery cut-off wheel

421 Polishing compound

430 Coarse 1/4" sanding drum

540 1-1/4" cut-off wheel 932 Aluminum oxide stone

952 Aluminum oxide stone

Cordless Rotary Tool 8193 Aluminum oxide stone 84922 Silicon carbide stone

· Lawn Mower and Garden Tool Sharpener

 Corrugated Storage Case

CONTENTS

Motor: 7.2V DC (7,2 V)

Two-speed: 10,000/20,000 RPM

Weight with Battery: 12oz. (340g)

 7.2 Two-Speed · Accessory Organizer

· 3-Hour Charger

· Product Reference Sheet

Wrench

• 1/8" Collet

Light and Compact. Easy to handle and fun to use — anywhere!

Removable battery pack. Continuous use to finish your projects.

Two Speeds. For control and accuracy.

758-01 3-Hour Charger. Quick battery recharge with LED light. Light indicates battery is correctly placed into the charger for proper charging.





7700-02 ACCESSORIES



7.2V Battery Pack -Model 757-01



3-Hour Battery Charger - Model 758-01

MINIMITE® CORDLESS KIT -MODEL 750-02

Versatility BASIC HIGH

Take it anywhere. 4.8 volts of power for light duty precision jobs.

Motor: 4.8V DC (4,8 V) Two-speed: 6.500/13.000 RPM Weight with Battery: 9oz. (255g)



Warranty

5 ASSORTED **ACCESSORIES**

401 Mandrel

407 Coarse 1/2" sanding drum

414 Small felt wheel

432 Medium 1/2" sanding band

84922 Silicon carbide stone



CONTENTS

- 4.8 Two-Speed MINIMITE®
- 3-Hour Charger
- Wrench
- 1/8" Collet



Light and Compact. Easy to handle and fun to use — anywhere!

Removable Battery Pack. Continuous use to finish your projects.

Two Speeds. For control and accuracy.

756-01 3-Hour Charger. Quick battery recharge with LED light. Light indicates battery is correctly placed into the charger for proper charging.



750-02 ACCESSORIES



4.8V Battery Pack -Model 755-01



3-Hour Battery Charger - Model 756-01



	ROT	ΑF	RY TOOL ATTACHMENT COMPATIBILITY KEY																			
TOOL MODEL ATTACHMENT MODEL NUMBER NUMBER										70,07	00/2/	, 65/5 1		10000V	00/10	0047						
	4000	•	٠	٠	٠	٠	٠	٠	٠	•	٠	٠	٠	•	٠	٠	•	٠	•	٠	•	
	400	۰	۰	۰	۰	۰	۰	۰	۰	•	۰	۰	۰	۰	۰	۰	۰	۰	•	۰	•	
eq	300	•	۰	•	۰	•	•	۰	۰	•	۰	•	۰	۰	۰	۰	۰	۰	۰			
Corded	398	۰	٠	۰	۰	۰	٠	۰	٠	•	۰	۰	٠	۰	۰	•	۰	۰	۰			
ၓ	395	•	۰	۰	۰	•	۰	۰	۰	•	۰	۰	۰	۰	۰	•	۰	•	۰			
	200	•	۰	۰	۰	•	۰	۰	۰	•	٠	۰	٠	•	۰	•	•	۰	•			
	100	۰	۰	۰	۰	۰	۰	۰	۰	۰	۰	۰	۰	۰	۰	۰	۰	۰	۰			
	8200	۰	۰	۰	۰	۰	۰	۰	۰	۰	۰	۰	۰	۰	۰	۰	۰	۰	۰	۰	۰	
SS	800	•	۰			٠	۰	۰	٠	۰	٠	۰	٠	۰	٠	٠	٠	٠	٠			
Cordless	770									۰			٠	۰		۰	۰					
ပ္ပ	750																					
	1100																					

Use this chart to find out which attachments work with your tool, or use the mini charts included with the attachments' descriptions. Adapters may be needed.

MULTISAW - MODEL MS400

A	4000	400	300	398	395	200	100	8200	800	780	770	750
R	•	•						•				

Goes where ordinary saws can't. Like having a jig saw, reciprocating saw, and scroll saw in one compact attachment.



• 3/8" blade stroke for fast and controlled scroll and straight line cutting.

· Pivot foot provides easier control in a variety of materials and shapes.

 Includes one wood cutting blade for straight and curved cutting.

• For use with the 400 Series. Dremel 4000 and 8200 Rotary Tools.

PLANER - MODEL PL400

A	4000	400	300	398	395	200	100	8200	800	780	770	750
\mathcal{H}	•	•						•				

Refinish furniture. fix stuck doors and cabinets. chamfer sharp edges, fit wood flooring and more.

- · High speed steel, precision-ground blade lasts up to 500 linear feet.
- 2-1/4" planing width removes approximately 1/64" with each pass.
- Features a 90 and 45 degree edge guide.
- For use with the 400 Series, Dremel 4000 and 8200 Rotary Tools.










DREMEL WORK STATION™ -MODEL 220-01

A	4000	400	300	398	395	200	100	8200	800	780	770	750
	•	•	•	•	•	•	•	•	•	•		

Functions as an articulating drill press that rotates 90°, rotary tool holder, and flex-shaft tool stand.

- Detents click the tool in place in 15° increments from vertical to horizontal.
- "Crow's Nest" provides on-board storage for Dremel accessories.
- · Durable, die-cast aluminum base.

FLEX SHAFT ATTACHMENT -MODEL 225-01



Ideal for hard to reach places and fine detail work.

- · Quick connect attach system.
- 36" long cable with new 5" bend radius provides more flexibility.
- · Comfort grip hand piece.
- · Integrated shaft lock button.
- Holds up to 1/8" shank.
- · Works with collet system and Dremel chuck.

SHAPER/ROUTER TABLE - MODEL 231

Ē	4000	400	300	398	395	200	100	8200	800	780	770	750
\mathcal{A}	•	•					•					

Converts your corded Rotary Tool into a bench mounted wood shaper.

- · Features an adjustable fence and large 8" x 6" worktable.
- · Slot, groove, sand and trim edges.

PLUNGE ROUTER ATTACHMENT -MODEL 335-01

A	4000	400	300	398	395	200	100	8200	800	780	770	750
K	•	•	•	•	•	•	•	•				

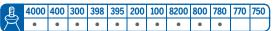
Converts your corded Rotary Tool into a plunge router

- · Clear base.
- · Two depth stops.
- · Includes edge guide and circle guide.
- · Rout circles, parallel to edge, signs and inlay work and decorative edges.





MULTIPURPOSE CUTTING KIT -**MODEL 565**



- · Allows for sturdy controlled cuts with maximum visibility.
- Easy depth adjustment. Set to the correct cutting depth for the material you are working on.
- · Includes cutting guide, 2 drywall cutting bits for cutting drywall for electrical boxes & air vents.
- Includes 1 multipurpose cutting bit for making cuts in ceiling tile, wood, plastic, fiberglass, drywall, laminate and vinyl siding.



TILE CUTTING KIT -**MODEL 566**

A	4000	400	300	398	395	200	100	8200	800	780	770	750
R	•	•	•	•	•	•	•	•	•	•		

- · Allows for sturdy controlled cuts with maximum visibility.
- · Easy depth adjustment. Set to the correct cutting depth for the material you are working on.
- · Includes cutting guide and tile cutting bit.
- · Shape ceramic wall tile around fixtures or plumbing pipes.

Not for use on ceramic floor tile.



GROUT REMOVAL ATTACHMENT -**MODEL 568**

A	4000	400	300	398	395	200	100	8200	800	780	770	750
X	•	•	•	•	•	•	•	•	•	•		

For use on wall and floor grout!

- · Multiple slide depth adjustment.
- · 30° angle for controlled cutting.
- · Guides 180° apart to keep bit centered between tiles.
- · Easy screw-on mounting.
- · Excellent cutting visibility.
- Includes 1/16" Grout Removal Bit Model 569. Made of solid carbide, the bit will remove both wall and floor grout.



570

• Also available: Model 570 1/8" Grout Removal Bit (Not included with 568).

RIGHT ANGLE ATTACHMENT -**MODEL 575**

A	4000	400	300	398	395	200	100	8200	800	780	770	750
K	•	•	•	•	•	•	•	•	•	•		

Enhances the versatility of your Dremel Rotary Tool by allowing you to get into hard-to-reach areas.

- · Quick connect system easily attaches to your rotary tool in place of the housing cap, no wrenches required.
- · Compact, durable design for those "hard-to-reach" places.



SANDING/GRINDING GUIDE™ -MODEL A576

A.	4000	400	300	398	395	200	100	8200	800	780	770	750
K	•	•	•	•	•	•	•	•	•	•	•	

Stabilizes a handheld tool by providing an edge guide or serves as a work platform when the tool is mounted in a secure position.

- · Increased control during sanding and grinding applications.
- · Platform provides greater stability during edge sanding and sharpening.
- Adjustable depth control for a precise finish.
- Attaches onto a rotary tool in place of its nose piece for quick and easy installation.
- Includes 407 1/2" 60 grit sanding drum, 932 aluminum oxide grinding stone and instructions.



407

DETAILER'S GRIP -MODEL A577

	4000	400	300	398	395	200	100	8200	800	780	770	750
K	•	•	•	•	•	•	•	•		•		

Transfers the weight of the tool to the palm of your hand for improved tool balance and control.

- · Offers enhanced grip and comfort for detailed applications.
- Provides optimal tool control when precision is required.
- Attaches onto a rotary tool in place of its nose piece for quick and easy installation.
- · Includes 107 engraving cutter and tracing stencil.





A	4000	400	300	398	395	200	100	8200	800	780	770	750
K	•	•	•	•	•	•	•	•	•	•		

Works great on wood and all wood-like materials.

- · Quick connect system attaches to your rotary tool in seconds.
- · Make clean, straight perpendicular cuts up to 1/4" thick.
- Includes blade.



RIP/CROSSCUT BLADE - MODEL 546

- · Long-lasting steel blade.
- 1-1/4" diameter, 48 teeth.
- · One blade per package.
- · For use with Mini Saw Attachment only.

LAWN MOWER AND GARDEN TOOL SHARPENER - MODEL 675

A	4000	400	300	308	205	200	100	9200	900	790	770	750
AS.	4000	400	300	330	333	200	100	0200	800	700	770	750
R	•	•	•	•	•	•	•	•	•	•	•	

The fastest, easiest, safest way to sharpen your lawn mower blade and other garden tools.

- · Guide provides optimum sharpening angle.
- · Sharpens most rotary lawn mower blades.
- · Long-wearing ABS plastic material.
- Includes grinding stone, #932 (see p.32).



CIRCLE CUTTER AND STRAIGHT FDGF GUIDF - MODFL 678-01

									•				
1	1	4000	400	300	398	395	200	100	8200	800	780	770	750
l	R	•	•	•	•	•	•	•	•	•	•		

The simple way to cut circular holes in many types of materials. Convenient measurement guides in both inches and centimeters, so you can cut out the right-sized circle every time.

- Makes circles from 3/4" -12" (1.9-30 cm).
- · Attaches quickly and easily without tools.
- · Depth adjustment allows easy setting of the correct cutting depth.
- · Straight Edge Guide allows routing or cutting in a straight line.
- Includes 1/8" Multipurpose Cutting Bit Model 561 (see p. 35).



LAWN MOWER. GARDEN TOOL AND CHAIN SAW SHARPENING KIT -MODEL A679-02

A	4000	400	300	398	395	200	100	8200	800	780	770	750
X	•	•	•	•	•	•	•	•	•	•	•	

The Dremel chain saw sharpening attachment as well as the Dremel lawn mower and garden tool sharpening attachment are included together in one kit for your convenience.

- · Guide provides optimum sharpening angle.
- · Sharpens all rotary lawn mower blades.
- · Easily sharpen the dullest of chains.

CONTENTS

- Garden Tool Sharpening
 Chain Saw Sharpening Attachment
- Lawn Mower Sharpening Gauge Attachment
- Wrench

- Attachment
- · 2 Spacers
- Instruction Manual



 4 Sharpening Stones Nos. 453, 454, 455. (see p. 31) and 932 (see p. 32)

CHAIN SAW SHARPENING ATTACHMENT - MODEL 1453

~~	4000											750
R	•	•	•	•	•	•	•	•	•	•	•	

· Easily sharpen the dullest of chains.

CONTENTS

- Sharpening Attachment
- 3 Sharpening Stones (see p. 31)
- Gauge
- · 2 Spacers
- Wrench Nos. 453, 454 and 455 • Instruction Manual

MULTI-VISE™ - MODEL 2500-01

A	4000	400	300	398	395	200	100	8200	800	780	770	750
\mathbb{R}	•	•	•	•	•	•	•	•	•	•		

Gets a Grip on Anything, Anywhere!

- Portable vise holds work piece for projects such as woodworking, home projects, crafts and hobbies.
- Clamps to any work surface up to 2-1/2" thick.
- Rotates 360° and tilts 50° allowing user to lock the workpiece in any position.
- · Tool holder turns Dremel Rotary Tools into a stationary sander, grinder or polisher.
- · Removable clamping jaws creates a stand-alone bar clamp.







CARVING - SOFT MATERIALS



HIGH SPEED CUTTERS High speed cutters can be used for shaping, hollowing, grooving, slotting, making tapered holes in soft metals, plastics and woods. No. 199 cutter can be used to make small slits.



1/4"	5/16"	5/16"	1/4"	1/4"	1/8"	1/4"	5/16"	
6,4 mm	7,9 mm	7,9 mm	6,4 mm	6,4 mm	3,2 mm	6,4 mm	7,9 mm	
5/16"	5/16"	3/32	1/8"	3/16"	5/64"	1/8"	7/32"	3/8"
7,9 mm	7,9 mm	2,4 mm	3,2 mm	4,8 mm	2,0 mm	3,2 mm	5,6 mm	9,5 mm
134	144	190	191	192	193	194	196	199

STRUCTURED TOOTH TUNGSTEN CARBIDE CUTTERS

Fast-cutting sharp teeth for greater material removal. Use on fiberglass, wood, plastic, epoxy, rubber, laminates, particle board and ceramic tile.







CARVING - HARD MATERIALS

TUNGSTEN CARBIDE CUTTERS Use for shaping, smoothing and material removal. Use on hardened steel, stainless steel, cast iron, nonferrous metals, fired ceramics, plastics, hardwoods and other hard materials. Not for use with floor tile.






ENGRAVING - SOFT MATERIALS



ENGRAVING CUTTERS Quality cutters for detail engraving, carving, routing in wood, fiberglass, plastic and soft metals.





ENGRAVING - HARD MATERIALS

DIAMOND WHEEL POINTS For fine detail work, engraving, carving, touch-up and finishing. Use on wood, jade, ceramic, glass, hardened steel, semi precious stones and other hard materials. Bits are covered with diamond particles.







7150 - Dual Package which includes 1 ea. 7103 and 7144.

1/8"

3,2 mm

ROUTING

GRINDING/SHARPENING - FERROUS MATERIALS

ROUTER BITS For routing, inlaying, and mortising in wood and other soft materials. Use with Dremel No. 330 Router Attachment, No. 335 Plunge Router Attachment, and No. 231 Shaper/Router Table. Made of high speed steel.











652

M









CHAIN SAW SHARPENING **STONES** Precision-ground for quick, easy sharpening of chain saw blades. Each package contains 2 stones.









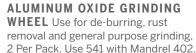






EZ Lock™ 1-1/2" **ALUMINUM** OXIDE GRINDING WHEEL -EZ541GR For use with EZ Lock™ mandrel EZ402.







GRINDING/SHARPENING - FERROUS MATERIALS

ALUMINIUM OXIDE GRINDING STONES (ORANGE/BROWN)

Use on metals, castings, welded joints, rivets and rust. Ideal for sharpening, de-burring and general purpose grinding of most materials.



→III←





GRINDING/SHARPENING - NON-FERROUS MATERIALS

SILICON CARBIDE GRINDING STONES (BLUE/GREEN)

Designed to work well on stone, glass, ceramics, porcelain and non-ferrous metals.



CUTTING

EZ Lock™ STARTER KIT -MODEL EZ406

Includes 1 EZ Lock™
mandrel and 5 reinforced
cut-off wheels.





















EZ476

DREMEL

CREMET EZ LOS JA

EZ Lock™ 1-½" THIN REINFORCED CUT-OFF WHEEL – EZ409For use with EZ Lock™. Reinforced cut-off wheels for cutting metal. 2X more cuts compared with 409. 5pc.

EZ456

EZ Lock™ 1-1/4" REINFORCED CUT-OFF WHEEL - EZ426CU

For use with EZ Lock™. Reinforced cut-off wheels for cutting metal. 2X more cuts compared with 420. 3pc.

EZ Lock™ 1-1/2" REINFORCED CUT-OFF WHEEL - EZ456

For use with EZ Lock $^{\text{TM}}$. Reinforced cut-off wheels for cutting metal. 2X more cuts compared with 426. 5pc.

EZ Lock™ 1-1/2" REINFORCED CUT-OFF WHEEL

BULK PACK – **EZ456B** For use with EZ Lock™. Reinforced cut-off wheels for cutting metal. 12pc. Bulk pack.

EZ Lock™ 1-1/2" REINFORCED CUT-OFF WHEEL - EZ476


For use with EZ LockTM. Reinforced cut-off wheel makes clean cuts in plastic. 5pc.

CUTTING - METAL [Limited use on wood and plastic]

CUT-OFF WHEELS For slicing and cutting metal, wood and plastic. Cut-off wheels make it easy to cut or slot bolts, screws, sheet metal, thin wood and plastic. The cut-off wheel cuts only along its edge. Do not attempt to sand or cut curved holes with them.



FIBERGLASS REINFORCED CUT-OFF WHEELS



456 package includes 10 cut-off wheels and a washer set. Mandrel 402 is sold separately. *Washer set only used with 456.

Cut-off wheel dispenser 20 per pack

CUTTING - WOOD

5 per pack



CARBIDE **CUTTING/SHAPING** WHEEL - 543 For

cutting and shaping on soft and hard woods. fiberglass, plastics and laminates. Do not use on metal. Mandrel included. Thickness .070" (1,8 mm).



EZ Lock™ 1-1/2" CARBIDE CUTTING WHEEL - EZ544 For use with EZ Lock™.



1 - 1/4"

CUTTING - WOOD (Continued)



RIP/CROSSCUT BLADE -546 For use with Mini Saw Attachment 670 only (page 26). Thickness .023" (0,6 mm).



CUTTING - HARD MATERIALS



DIAMOND WHEEL -**545** Great for cutting, sawing and carving of hard materials such as marble, concrete, brick, porcelain, ceramics. hard epoxy, soft and hard wood. Mandrel 402 is included. Thickness .023" (0,6 mm). Do not run in excess of 20,000 RPM.



EZ Lock™ 1-1/2" DIAMOND WHEEL -**EZ545** For use with EZ Lock™. Diamond cutting wheel makes clean cuts in hard materials.





EZ545

DRYWALL, MULTIPURPOSE, TILE AND **GROUT ACCESSORIES**

DRYWALL CUTTING BIT - 560*

Gives you fast clean cuts in drywall.

MULTIPURPOSE CUTTING BIT - 561* Cuts hardwood up to 3/8" and softwood up to 5/8". Also cuts plastic, fiberglass, drywall, laminate, aluminum & vinyl siding.

TILE CUTTING BIT - 562*

Cuts ceramic wall tile, cement board, and plaster. (Not for use on floor tile.)

CARBIDE GROUT REMOVAL BITS -569 AND 570[†]

Ideal for replacing wall and floor grout or removing grout to replace broken tiles.

† Use with grout removal guide (page 24).





^{*}Use with cutting guide (page 24).



CLEANING/POLISHING

POLISHING ACCESSORIES Ideal for polishing metals and plastics. Using polishing compound No. 421 with wheels produces a high luster.













Use with either EZ402, or with 402. Mandrels sold separately.

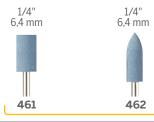
POLISHING COMPOUND - 421

Use with felt or cloth accessories to polish metals and plastics. Compound will remove a dull oxidized film and/or light surface imperfections. A solid compound.



RUBBER POLISHING POINTS Blue points for finishing and polishing all ferrous metals. Removes small burrs and scratch marks left by grinding and sanding, and cleans and defines grooves. Also effective on many stones and ceramics.









EMERY IMPREGNATED POLISHING WHEEL

Ideal for general polishing of most ferrous metal, stone, glass and ceramic. Use 425 with mandrel 402.







ABRASIVE BRUSH - 538

Dremel's strongest and longest lasting brush. Extra-thick nylon bristles are coated with an abrasive grit for material removal on the toughest jobs. Use for de-burring metal or wood and for removing rust and paint. Do not run brush in excess of 20.000 RPM. 538





POLISHING WHEEL - 520

Use for light stock removal and high luster polishing of metals and hard plastics. The wheel is impregnated with a silicon carbide abrasive and lubricant, eliminating the need for polishing compound.





BRISTLE BRUSHES

Use for light de-burring, cleaning, polishing of silverware, jewelry and other precious metals; can use with polishing compound.





CARBON STEEL BRUSHES

Versatile brush for removing rust and corrosion, polish metal surfaces. Deburr and blend surface junctures, clean electrical components.





531

1/2"

530

3/4"

STAINLESS STEEL BRUSHES

Stainless steel brushes do not cause "after-rust" when used on corrosiveresistant materials like pewter, aluminum and stainless steel.





BRASS BRUSHES

Brass brushes are non-sparking and softer than steel. They will not scratch soft metals like gold, copper, brass.



Do not run brushes in excess of 15,000 RPM.

532

1/8"

SANDING



DETAIL ABRASIVE BRUSHES

Great for detail cleaning and light sanding. Use on metal, glass, wood, aluminum and plastics. Not to be used in excess of 15.000 RPM.





36 Grit

Coarse



120 Grit

Medium





Fine

EZ402 402 220 Grit EZ Lock"

COMPATIBLE



Use with either EZ402, or 402. Mandrels sold separately.



SANDING BANDS For rough shaping and smoothing wood and fiberglass; removing rust from metal surfaces; shaping rubber surfaces. Sander bands are easily replaceable on drums, and are available in packages of 6 each.







1/4" diameter

rubber surfaces. 36 pieces per pack.

412

220 Grit

Medium



407

402

408* 432*

1/2" diameter



1/8"

3,2 mm

60 Grit

120 Grit 240 Grit

SANDING DISCS For rough shaping and smoothing wood

and fiberglass; removing rust from metal surfaces; shaping

413

240 Grit

Fine

60 Grit

Use 411, 412

and 413 with

mandrel 402.

120 Grit 240 Grit

*6 per pack

411

180 Grit

Coarse



FINISHING ABRASIVE BUFFS


Great for cleaning and light sanding. Use on metal, glass, wood, aluminum and plastics. The 512 fine-grit buff is particularly ideal for removing tarnish from brass. Not to be used in excess of 15.000 RPM.











512E

320 Grit Fine



EZ Lock[™]



Use 511E and 512E with either EZ402. or 402. Mandrels sold separately.



CARBIDE SHAPING WHEEL

A powerful shaping tool that quickly and efficiently removes material. Easily creates compound curves and works on a variety of materials including woods, fiberglass, laminates, plastic. and leather. Mandrel included.







FLAPWHEELS Flapwheels grind and polish flat or contoured surfaces. They are used most effectively as a finishing sander after heavier surface sanding and material removal is completed.





MISCELLANEOUS

MANDRELS



EZ Lock™ EZ402 - Use with EZ409. EZ426CU. EZ456. EZ471SA. EZ472SA, EZ473SA, EZ476, 423E, 511E, 512E. . EZ541GR. EZ544 and EZ545.



401 – Use with 414 and 422. Mav be used with 429.



402 – Use with 409. 411, 412, 413, 420, 423E. 425, 426, 429, 456, EZ471SA, EZ472SA. EZ473SA, 511E, 512E, 540. and 541.

GLASS DRILLING BITS Diamond tipped drill bits for use on glass and ceramic wall tile. Lubricant included. Use with 480 collet.





1/8-IN. GLASS DRILL -MODEL 662DR



1/4-IN. GLASS DRILL -MODEL 663DR

DREMEL CHUCK – 4486 This chuck allows you to quickly and easily change accessories on Dremel Rotary Tools without changing collets. Accepts accessories with 1/32" - 1/8" shanks. Use with rotary tool models 275, 285, 300, 395. 398, 400, 4000, 750, 770, 780, 800 and 8200, Also use with Dremel attachments 212, 225, 575, and 961.



OUICK CHANGE COLLET NUT SET - MODEL 4485 Includes Collet Nut and 4 Collets. For use with all Rotary Tools except models 1, 2 &

1/8" 3/32" 1/16" 1/32" 3,2 mm 2,4 mm 1,6 mm 0,8 mm



481

480



483

4484

WRENCH - 90962

For ease of changing bits.

DRESSING STONE -415* Clean



(25

,4 mm)

grinding wheels.

Shape or reshape for desired applications.

*Available as service part only.

MANAGEMENT CARBON MOTOR BRUSHES

BRUSH	TOOLS	TYPE
90826*	260	
90827*	270, 280, 370 & 380	
90828*	232 & 332	
90929*	275, 285 & 395	1&2
90930*	275, 285, 300, 395 & 595	3,4,5&6
90930*	6000	1 & 2
90930-04	100, 200, 275, 285, 300, 395 & 595	4,5&6
90930-04	6000	1 & 2
90931	398	
90935	732	
90936	Advantage 9000	
90937	400 XPR™	

260, 270, 280 series 1 or earlier. Collets also available separately.

DRILL BIT SET - MODEL 628







1/8-IN. DRILL - MODEL 150* Use with 480 collet.

482

1/32-IN. DRILL - MODEL 660 4 pc. per pack. Use with 483 collet.

3/64-IN. DRILL - MODEL 661 4 pc. per pack. Use with 482 collet.

MINI ACCESSORY KITS

CLEANING/POLISHING KIT - MODEL 684-01 Polish a variety of materials to a high luster, clean those tough-to-reach areas, plus a whole lot more!





EZ LOCK™ SANDING/POLISHING KIT - MODEL EZ684-01 Polish a variety of materials to a high luster, clean those tough-to-reach areas, remove













rust, plus a whole lot more! BRAD POINT DRILL BIT SET -1/8" 3.2 mm MODEL 631-01 Titanium coated 5/32" brad points stay on center and begin 4.0 mm drilling immediately. For use on wood. Use with 480 collet. 3/16"

4,8 mm 1/4" 6.4 mm









MINI ACCESSORY KITS

SANDING/GRINDING KIT - MODEL 686-01 Sharpen lawn tools, remove rust, sand down a sticking door, and engrave on glass, plus a whole lot more!





GENERAL PURPOSE KIT - MODEL 687-01 Everything you need to cut, carve, sand, grind, clean, and polish, plus a whole lot more!





CUTTING KIT - MODEL 688-01 Reslot a screw. cut conduit, sheet metal, rusted hose clamps, plus a whole lot more!





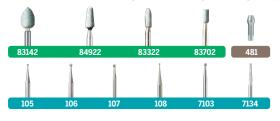
EZ LOCK™ CUTTING KIT - MODEL EZ688-01 Reslot a screw, cut conduit, sheet metal, rusted hose clamps, plus a whole lot more!







CARVING/ENGRAVING KIT - MODEL 689-01 Sharpen lawn tools, remove rust, sand down a sticking door, and engrave on glass, plus a whole lot more!





ROUTER BIT KIT - MODEL 692 For routing, inlaying and mortising in wood and other soft materials. Use with #330 Router Attachment, #335 Plunge Router Attachment, and #231 Shaper/Router Table.





SUPER ACCESSORY KIT - MODEL 709-01 This versatile and re-usable accessory kit includes everything you need to cut, grind, sand, polish, drill, sharpen, clean and more.



ALL-PURPOSE ACCESSORY KIT -MODEL 710-02 This versatile and re-usable accessory kit includes everything you need to cut, grind, sand, polish, drill, sharpen, clean and more.



DREMEL MULTI-MAX

Repair. Remodel. Restore.™

The new Dremel® Multi-Max™ Oscillating Tool System offers remodeling enthusiasts a versatile and effective multitasking tool. With fast side-to-side motion, the Multi-Max can take on a variety of projects that involve repair, remodeling or restoration.





MULTI-MAX™ KIT - MODEL 6300-05



CONTENTS

- · Dremel Multi-Max Oscillating Tool
- · 3 Sanding Sheets
- 3/4" Wood Flush Cut Blade
- 3" Wood & Drywall Saw Blade
- Hook & Loop Pad
- Carry Case
- Manual

Quick Fit™ Accessory **Change System**

Provides accessory changes twice as fast as similar oscillating tool systems.

QUICK FIT

for fast accessory changes

CORDLESS

DREMEL MULTI-MAX

Repair. Remodel. Restore. Unplugged.™

Dremel® is taking its high-performance Multi-Max™ Oscillating Tool System to a whole new level of convenience - no cords attached. For the first time, do-it-yourself enthusiasts can use the cordless Dremel Multi-Max oscillating tool to Repair, Remodel, Restore, Unplugged™.



Variable Speed 3,000-21,000 Oscillations Per Minute (OPM)

For a variety of applications.



Separate On/Off Switch

Maintains a previously selected speed setting.

Soft-Start Feature

Provides smooth starts.

Quick Fit™ Accessory **Change System**

Provides accessory changes twice as fast as similar oscillating tool systems.

High Performance Motor Cuts through a 1-1/4" oak

door jamb.

Ergonomic Grip

Allows for comfort and control.

Compact Design

Provides access in tight areas.





CORDLESS MULTI-MAX™ KIT - MODEL 8300-01



CONTENTS

- · Cordless Dremel Multi-Max Oscillating Tool
- 3 Sanding Sheets
- HCS Wood Flush Cut Blade
- 3" Wood & Drywall Saw Blade
- Hook & Loop Pad
- 1-Hour Battery Charger
- 12VMAX Lithium-Ion Battery Packs (2)
- Deluxe Storage Case
- Manual

CORDLESS 12VMAX HIGH PERFORMANCE OSCILLATING TOOL ACCESSORIES



12VMAX Lithium-lon Battery Pack -Model 875



12VMAX 1-Hour Lithium-lon Battery Charger -Model 876

DREMEL MULTI-MAX

SANDING

Restore windows, make stuck doors work, and remove rust from metal. Available in assorted grit for sanding bare or painted wood and metal.



Hook & Loop Pad



Sanding Sheets - Paint

6 per pack: 80(2), 120(2), 240(2) Grit

18 per pack: 80(6), 120(6), 240(6) Grit

6 per pack: 60(2), 120(2), 240(2) Grit

Sanding Sheets - Wood 18 per pack: 60(6), 120(6), 240(6) Grit



ММ70Р

MM80P

MM70W

MM80W

SCRAPING

Use the rigid scraper blade for removing stuck vinyl flooring, carpeting and carpet pad, and the flexible scraper blade for projects such as removing old caulking around the tub or shower.



Rigid Scraper Blade



Flexible Scraper Blade



GROUT REMOVAL

Remove wall and floor grout to free a broken tile. Available in a 1/8" size and a 1/16" size.



1/8" Grout Removal Blade

1/16" Grout Removal Blade



CUTTING



Flush cut a baseboard to install new flooring or cut out drywall to install a new light switch. Choose from four blades to accomplish a variety of tough cuts.

3/8" Wood Flush Cut Blade

3/4" Wood & Metal Flush Cut Blade (also great for cutting plastics)

3/4" Wood Flush Cut Blade

3" Wood & Drywall Saw Blade

1-1/8" Wood & Metal Flush Cut Blade





Bulk Packs - 3 per pack

MM450



1-1/8" Hard Wood Flush Cut Blade





3-Pack Cutting Assortment (MM440, MM450, MM422)



MM422B MM440B

MM450B

GRINDING

Prepare surfaces for ceramic floor tile replacement. Use the diamond paper to remove cement, plaster, and thin-set mortar. Use the carbide rasp to grind and shape flat surfaces, cement, tile adhesives, stone and rasp wood.



Diamond Paper

60 Grit

Carbide Rasp



DREMELTRIO

□ Cut. ■ Sand. ➡ Rout.™





Limited Warranty



optimal control. 90° Pivoting Handle

10,000 - 20,000 RPM Variable Speed Switch For greater versatility and

For superior comfort and control.



For comfort during extended use.

Telescoping Foot

For accurate depth control while cutting, sanding and routing.

On Board Dust Extraction Port

To maintain a clean workspace.

Non-marring Base

To protect delicate work pieces.







DREMEL TRIO™ KIT - MODEL 6800-02



CONTENTS

- · Dremel Trio Tool
- Compact Depth Guide
- Dust Port Adapter
- Storage Case
- Manual
- Wrench

9 ASSORTED ACCESSORIES

TR407 Coarse 1/2" sanding mandrel TR408 Coarse 1/2" sanding band (2) TR432 Medium 1/2" sanding band (2) TR445 Fine 1/2" sanding band (2) TR563 Multipurpose cutting bit

TR654 Straight router bit

TRIO ATTACHMENTS



STRAIGHT EDGE/CIRCLE **GUIDE - MODEL TR800**



DUST PORT ADAPTER -MODEL TR810



COMPACT DEPTH GUIDE -**MODEL TR805**



DREMELTRIO

TRIO ACCESSORIES

Trio accessories are exclusive to the Dremel Trio tool system and not interchangeable with Dremel rotary tools. Dremel Trio tool only uses Dremel Trio 3/16" shaft accessories.



CUTTING

PILOTED CUTTING BIT - TR560 Fast, clean cuts in drywall.

MULTIPURPOSE CUTTING BIT (STEEL) - TR561 Softwood, plywood composites, drywall, acoustic tile, plastic and aluminum.

WALL TILE CUTTING BIT - TR562 Wall tile, plaster, cement board and backer board.

HARDWOOD/SHEET METAL BIT (CARBIDE) - TR563 Wood, plywood composites, laminate/engineered flooring and sheet metal.






SANDING

1/2" SANDING BANDS Shape wood and sand edges and curves.






*6 per pack

ROUTING





VERSATIP™ MULTIPURPOSE **TOOL - MODEL 1550**

Multipurpose tool for wood burning, soldering, hot knife cutting of styrofoam and plastics, cutting and fusing rope.

CONTENTS

- VersaTip[™] Tool
- 5 Tips (470, 471, 473 474 & 499)
- Tool Stand
- Handy Tip Storage Tube



Max. Tip Temp: 1,050° F (565° C)

Volts: 110-120V. AC

Watts: 30

Tool Length: 7-3/8" (187,3 mm) **Tool Weight:** 2.5 oz. (71 g)

Maximum tip temperature 1,050° F. Safely burn faster and darker.

5 Different design tips. Replaceable and interchangeable for maximum versatility.

Short shaft length. Excellent control of tip.

Ergonomic, stay cool design. Maximum user comfort and control.

Versatile tool stand. Convenient for storage and protects work surface.





ACCESSORIES*:



Soldering Tip -Model 470

Fine Cutting Tip -

Model 474



General Purpose Tip -Model 471



Model 473



Hot Knife Tip -Model 499

*Available only through Service Center.

ENGRAVER - MODEL 290-01

Identify and personalize your valuables. Use for decorative engraving.

- · Engraves metal, glass, wood, plastic, and ceramics.
- · Holding area allows for extended use.
- · Soft grip adds extra comfort and control.



Motor: 115V, AC/115V, 60Hz, .2 amps/0.2 A Strokes: 7,200/SPM **Tool Weight:** 12 oz. (340 g)



Light and compact design. Comfortable use for precision engraving performance.




Stroke adjustment dial. Regulates engraving depth from fine lines to deep grooves.



Replaceable carbide and diamond points. Engrave on soft or hard materials.

ACCESSORIES:



Model 9924 (normal applications) Diamond Point -Model 9929 (for continuous use)