
# **GEARVRENCH** FORGE AHEAD



## **Torque Wrench Guide**

Electronic Torque Wrenches, Micrometer Torque Wrenches, Certified Torque Wrenches and Beam Torque Wrenches





## 🖅 GEARWRENCH

#### **Electronic Torque Wrenches With Angle**

- · Digitally tracks torgue and angle measurement. Multiple alerts when the target torque is reached prevent over-torqueing of bolts. Handle vibrates, buzzer sounds and LCD screen alerts when the target torque is reached
- Three function modes: peak torque, angle and peak angle
- "Target Torque Alert" and "Target Angle Alert" gives a warning as the target torque or target angle is approached, so there is less chance of over torqueing a bolt
- Accurate in clockwise direction +/- 2% and +/-3% in a counter-clockwise direction, from 20% to 100% of full scale
- Angle Accuracy (+/-1% of Reading) + (+/-1 degree @ angular velocity >10 degree/sec <180 degree/sec) + (+/-1 degree of test fixture)
- Five torgue measurement units are available: Nm, ft-lbs, in-lbs, kqf-m, kqf-cm
- Ten torque setting presets for frequently repeated applications
- Meets or exceeds ASME B107.300
- · Requires 2 AA (alkaline) batteries





SKU #	Drive Size	Primary Scale Range - Max Torque	Primary Scale Increments	Secondary Scale - Max Torque	Secondary Scale Increments	Tooth Count	Head Thickness (ins)	Head Width (ins)	Overall Length (ins)	Weight (Ibs)
85078	3/8"	10 – 100 ft-lb	0.1 ft-lb	10 – 135 Nm	0.1 Nm	72	0.70	1.25	16.75	2.07
85079	1/2"	25 - 250 ft-lb	0.1 ft-lb	34 - 340 Nm	0.1 Nm	72	0.85	1.58	25.0	3.08

#### **Electronic Torque Wrenches**

- · Digitally tracks torque measurement. Multiple alerts when the target torque is reached prevent over torqueing of bolts. Handle vibrates, buzzer sounds and LED light shows solid
- "Target Torgue Alert" gives a warning as the target torgue setting is approached, so there is less chance of over torqueing a bolt

85076

3/8" drive

- Accurate in clockwise direction +/- 2% and +/-3% in a counter-clockwise direction, from 20% to 100% of full scale
- Five torque measurement units are available: Nm, ft-lbs, in-lbs, kgf-m, kgf-cm
- Meets or exceeds ASME B107.300
- Requires 2 AA (alkaline) batteries



Handle and housing are oil and solvent resistant

85077 1/2" drive

SKU #	Drive Size	Primary Scale Range - Max Torque	Primary Scale Increments	Secondary Scale - Max Torque	Secondary Scale Increments	Tertiary Scale - Max Torque	Tertiary Scale Increments	Tooth Count	Head Thickness (ins)	Head Width (ins)	Overall Length (ins)	Weight (lbs)
85076	3/8″	10 Nm - 135 Nm	0.1 Nm	7.4 ft-lb - 99.6 ft-lb	0.1 ft-lb	88.5 in-lb - 1194 in-lb	1 in-lb	72	0.70	1.25	15.75	1.88
85077	1/2"	30 Nm - 340 Nm	0.1 Nm	25.1 ft-lb - 250.8 ft-lb	0.1 ft-lb	300 in-lb - 3008 in-lb	1 in-lb	72	0.85	1.58	25.75	2.79

#### Beam Torque Wrenches

- Pointer moves clockwise or counter-clockwise to measure torque in standard or metric scales
- Accurate to +/- 7 degrees
- Serviceable by bending pointer to zero before use
- 1/4" drive features ball-type handle to localize force, ensuring accuracy
- $\cdot$  3/8" and 1/2" drives feature palm-fit handle that pivots on beam to maintain constant distance from drive point to load point for precise measurement

0	1/4" drive		Ball-type handle
Ct.		U	Palm-fit handle
-	3/8" & 1/2" drives		

SKU #	Drive Size	Primary Scale Range - Primary Scale Max Torque Increments		Secondary Scale - Max Torque	Secondary Scale Increments	Overall Length (ins)	Weight (Ibs)
2955N	1/4"	0 in-lb - 80 in-lb	2.5 in-lb	0 Nm - 9 Nm	0.25 Nm	11.25	0.50
2956N	3/8"	0 in-lbs - 800 in-lbs	50 in-lb	0 Nm - 90 Nm	12.00 Nm	16.00	1.00
2957N	1/2"	0 ft-lb - 150 ft-lb	5 ft-lb	0 Nm - 190 Nm	27.00 Nm	20.00	2.50

#### 120XP Micrometer Torque Wrenches



- $\cdot\,$  Accurate in clockwise direction +/- 3% from 20% to 100% of full scale
- Meets or exceeds ASME B107.300
- · Enclosed head design for extreme resistance to dirt infiltration
- Teardrop low profile head and flush mounted on/off switch allow better access in tight spaces
- Injection molded cases with removable lids for convenient storage



High definition scale markings are easier to read



85176 3/8" drive

3/8" drive

120 positions, 3 degree ratcheting arc

85181 1/2" drive

> Knurled aluminum grip
> Midpoint marked for accuracy

Sku #	Drive Size	Primary Scale Range - Max Torque	Primary Scale Increments	Secondary Scale - Max Torque	Secondary Scale Increments	Tooth Count	Head Thickness (ins)	Head Width (ins)	Overall Length (ins)	Weight (Ibs)
85171	1/4″	30 – 200 in-lb	1 in-lb	3.95 – 23.16 Nm	0.11 Nm	120 position	0.39	0.96	11	0.85
85176	3/8"	10 – 100 ft-lb	1 ft-lb	20.3–142.4 Nm	1.4 Nm	120 position	0.55	1.25	18.5	2.55
85181	1/2"	30 – 250 ft-lb	2 ft-lb	54.2-352.6 Nm	2.7 Nm	120 position	0.75	1.75	24.75	3.7

#### **Micrometer Torque Wrenches**

- Accurate in clockwise direction +/- 3% from 20% to 100% of full scale
- Meets or exceeds ASME B107.300

85060

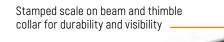
1/4" drive

- Thin profile, sealed tear-drop head design for access and durability
- Pull adjustment collar for easy and quick torque setting changes

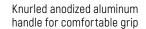
85062

3/8" drive

• Midpoint on handle clearly marked for accuracy



85066 1/2" drive



Head Width **Overall Length** Primary Scale Range -Primary Scale Secondary Scale Secondary Scale Tooth Head Sku # Drive Size Weight (lbs) Max Torque (ins) Thickness (ins) Increments Max Torque Increments Count (ins) 85060 1/4" 30 - 200 in-lb 1 in-lb 3.95 - 23.16 Nm 0.11 Nm 22 1.10 0.80 0.54 10.5 85061 3/8" 4.52 - 29.38 Nm 0.23 Nm 1.4 30 - 250 in-lb 1 in-lb 30 0.72 14.0 1.95 85062 3/8" 10 - 100 ft-lb 1 ft-lb 20.3 - 142.4 Nm 1.4 Nm 30 0.72 1,4 18.0 2.50 85063 1/2" 20 - 150 ft-lb 1 ft-lb 33.9 - 210.2 Nm 1.4 Nm 32 0.81 1.75 21.9 3.10 85066 1/2" 30 - 250 ft-lb 2 ft-lb 54.2 - 352.6 Nm 2.7 Nm 32 0.81 1.75 24.3 3.50

#### FORGE AHEAD

### 🖅 GEARWRENCH

#### Micrometer Torque Wrenches-Flex Head

- Accurate in clockwise direction +/- 3% from 20% to 100% of full scale
- Meets or exceeds ASME B107.300
- Ratcheting head flexes up to 30 degrees for improved access
- $\cdot\,$  Thin profile, sealed tear-drop head design for access and durability
- $\cdot$  Pull adjustment collar for easy and quick torque setting changes
- Midpoint on handle clearly marked for accuracy

Stamped scale on beam and thimble collar for durability and visibility

85087

1/2" drive

Knurled anodized aluminum handle for comfortable grip

Sku #	Drive Size	Primary Scale Range - Max Torque	Primary Scale Increments	Secondary Scale - Max Torque	Secondary Scale Increments	Tooth Count	Head Thickness (ins)	Head Width (ins)	Overall Length (ins)	Weight (lbs)
85086	3/8"	5 ft-lb - 75 ft-lb	0.5 Ft-lb	10.17 - 105.1 Nm	0.68 Nm	30	0.72	1.4	17.7	2.42
85087	1/2"	30 ft-lb - 250 ft-lb	2 Ft-lb	54.2 - 352.6 Nm	2.7 Nm	36	0.93	1.75	25.25	3.82

#### Tire Shop Micrometer Torque Wrench

- Use for checking wheel lug nuts to manufacturer recommended torque value
- $\cdot\,$  Helps prevent the warping of brake rotors caused by over torqueing
- Tough "Tire Tread" rubber cover on head, lock ring and handle provides cushioning effect to reduce fatigue and tool damage
- Accurate in clockwise direction +/- 3% from 20% to 100% of full scale

Pull adjustment collar for easy and quick torque setting changes



Stamped scale on beam & thimble collar for durability and visibility

Sku #	Drive Size	Primary Scale Range - Max Torque	Primary Scale Increments	Secondary Scale - Max Torque	Secondary Scale Increments	Tooth Count	Head Thickness (ins)	Head Width (ins)	Overall Length (ins)	Weight (lbs)
85088	1/2"	30 ft-lb - 250 ft-lb	2 ft-lb	54.2 - 352.6 Nm	2.7 Nm	32	0.99	2.21	24.9	3.47

#### Micrometer Torque Wrench 3/4" Drive

- Accurate in clockwise direction +/- 3% from 20% to 100% of full scale
- Meets or exceeds ASME B107.300
- Twist locking collar provides secure locking mechanism

A range of torque wrenches can be ordered with a

"Certificate of Calibration". The certification is the

documentation of the actual calibration of the torque

wrench and includes, model number, serial number, the

date, actual torque reading, information about the test

equipment and test equipment calibration standards.

Stamped scale on beam and thimble collar for durability – and visibility



Pliable, elastomer handle grip for superior comfort and oil and solvent resistance

Sku #	Drive Size	Primary Scale Range - Max Torque	Primary Scale Increments	Secondary Scale - Max Torque	Secondary Scale Increments	Tooth Count	Head Thickness (ins)	Head Width (ins)	Overall Length (ins)	Weight (lbs)
85065	3/4"	100 ft-lb - 600 ft-lb	2.5 ft-lb	152.6 - 830.6 Nm	3.4 Nm	36	1.14	2.62	42.4	15.80

#### **Certified Micrometer Torque Wrenches**

Sku # Description Cert Part # 85171 1/4" Dr 30 - 200 in-Ib 120XP Ratchet Head 85171CERT 85060 1/4" Dr 30 – 200 in-lb 85060CERT 3/8" Dr 30 - 250 in-lb 85061 85061CERT 3/8" Dr 10 - 100 ft-lb 120XP Ratchet Head 85176 85176CERT 85062 3/8" Dr 10 - 100 ft-lb 85062CERT 85086 3/8" Dr 5 – 75 ft-lb Flex-Head 85086CERT 85063 1/2" Dr 20 - 150 ft-lb 85063CERT 1/2" Dr 30 - 250 ft-lb 120XP Ratchet Head 85181 85181CERT 85066 1/2" Dr 30 - 250 ft-lb 85066CERT 85087 1/2" Dr 30 - 250 ft-lb Flex Head 85087CERT 85065 3/4" Dr 100 - 600 ft-lb 85065CERT

Apex Tool Group, LLC 1000 Lufkin Road, Apex, NC 27539 www.apextoolgroup.com ©2018 Apex Tool Group, LLC

GEARWRENCH" is registered as a trademark of Apex Brands, Inc. a Division of Apex Tool Group, LLC Specifications subject to change without notice. ATG-4115 T551045



#### FORGE AHEAD