# D

### Small Tool Instruments Calipers Height Gages Depth Gages



### **Digimatic** Caliper



am-Height Milutoyo


### *Digimatic* Height Gages



Linear Height



**Depth Gages** 



#### **INDEX**

INDEX	
Calipers	
Super Caliper-Solar Powered	D-2
ABSOLUTE Solar Caliper	D-3
ABSOLUTE Coolant Proof Caliper	D-4,5
ABSOLUTE Digimatic Caliper	D-6,7
Dial Caliper	D-8,9
Vernier Caliper	D-10-14
ABSOLUTE Digimatic & Vernier Caliper	D-15
Long Jaw Vernier Caliper	D-16
ABSOLUTE Digimatic Caliper	D-17
Digimatic Carbon Fiber Caliper	D-18,19
ABSOLUTE Coolant Proof Carbon Fiber Caliper	D-20
ABSOLUTE Back-Jaw Centerline Caliper	D-21
Offset Caliper	D-22
Offset Centerline Caliper	D-23
Point Caliper	D-24
Blade Type Caliper	D-25
Neck Caliper	D-26
Tube Thickness Caliper	D-27
ABSOLUTE Low Force Caliper	D-28
ABSOLUTE Snap Caliper	D-28
Scribing Caliper	D-29
ABSOLUTE Inside Caliper	D-30,31
MyCAL-Lite	D-32
Center Line Gage	D-32 D-33
Depth Base Attachment	D-33
Quick Guide to Precision Measuring	D-34-36
Instruments -Calipers	D 34 30
Digimatic Height Gages	
Digimatic Height Gage	D-37,38
Dial Height Gage	D-39
ABSOLUTE Digimatic Height Gage	D-40,41
Vernier Height Gage	D-42,43
Carbide-Tipped Scriber	D-44
Optional Accessories for Height Gage	D-44
CERA Caliper Checker	D-45
Linear Height LH-600E	D-46,47
QM-Height	D-48,49
Depth Gages	לד,טד ט
Depth Micrometer	D-50,51
Depth Micro Checker	D-51
ABSOLUTE Digimatic Depth Gage	D-52
Vernier Depth Gage	D-53,54
ABSOLUTE Digimatic Depth Gage	D-53,54
Dial Depth Gage	D-55
Extension Bases	D-55
ABSOLUTE Digimatic/Dial Depth Gage	D-55,57
Tire Tread Depth Gage	D-58



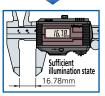
### **Super Caliper-Solar Powered**

### SERIES 500 — No battery or origin reset needed for IP67 Digital Caliper

#### **FEATURES**

• With no annoying origin restoration necessary, a measurement can be started any time and there is no restriction on operating speed.

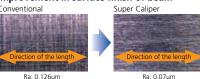






- World's unique\* solar-powered Super Caliper that is eco-friendly with no battery. \*According to Mitutoyo investigation in January, 2005
- The impact resistance of the display unit has been increased for improved usability in workshop conditions.
- IP67 protection assures waterproof reliability.
- This Super Caliper uses components that do not contain harmful substances and is compatible with RoHS Directives.
- Supplied in fitted plastic case.

#### Improvement in surface finish of beam





#### **SPECIFICATIONS**

	Wetric						
ĺ	Range	Order No.	Accuracy	Resolution			
	0 - 150mm	500-776	±0.02mm	0.01mm			
	0 - 150mm	500-774*	±0.02mm	0.01mm			
	0 - 200mm	500-777	±0.02mm	0.01mm			
ĺ	0 - 200mm	500-775*	±0.02mm	0.01mm			

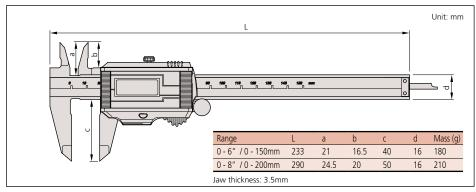
<sup>\*</sup>Without SPC data output

#### Inch/Metric

Range	Order No.	Accuracy	Resolution
0 - 6" / 0 - 150mm	500-786	±.001"	.0005" / 0.01mm
0 - 6" / 0 - 150mm	500-784*	±.001"	.0005" / 0.01mm
0 - 8" / 0 - 200mm	500-787	±.001"	.0005" / 0.01mm
0 - 8" / 0 - 200mm	500-785*	±.001"	.0005" / 0.01mm

<sup>\*</sup>Without SPC data output

#### **DIMENSIONS AND MASS**













#### **Technical Data**

Accuracy: Refer to the list of specifications Resolution: .0005 "/0.01mm or 0.01mm

Repeatability: .0005" / 0.01mm

ICD Display:

Length standard: ABSOLUTE electromagnetic induction linear

encoder Max. response speed: Unlimited Solar battery\* Dust/Water protection level: IP67

\*Can be used continuously above 60 lux ambient illumination.

Battery:

Origin-set, inch/mm conversion (on inch/metric models only)

Counting value composition error

#### **Optional Accessories**

05CZA624: SPC cable with data switch (40" / 1m) 05CZA625: SPC cable with data switch (80" / 2m)

#### **IP67** protection level

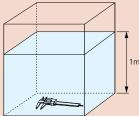
Level 6: Dust-tight

No ingress of dust.

Protected against the effects of temporary Level 7:

immersion in water.

Ingress of water in quantities causing harmful effects shall not be possible when the enclosure is temporarily immersed 1 meter in water under standardized conditions of pressure and time (30 min.)



#### About the charge function (Super Caliper)

The minimum illumination required in the uncharged state is 60 lux. As shown in the table 'JIS Z 9110 Artificial Illumination Intensity Standard', this Super Caliper can be used without problems in a normal work environment.

The charge function allows the operator to use this Super Caliper without interrupting work even if the ambient illumination is temporarily insufficient.

- In the fully charged state this Super Caliper can operate for approximately an hour in an environment of 50lux illumination (less than the minimum necessary illumination intensity).
- The time necessary for full charge differs, depending on the charging conditions. If this Super Caliper is left unused in an illumination of 500 lux (usual for manufacturing environments), it takes approximately one hour to reach full charge.





Mitutoyo's Absolute Solar Digimatic Caliper retains its origin point even the display turns off for the entire life of the caliper. At 60 Lux and up the ABSOLUTE solar caliper is turned on ready to start measurement.

#### **FEATURES**

- No more repeated zero setting caused by low light intensity.
- Hard-coated solar panel for increased durability.
- No fear for overspeed errors.
- With thumb roller.



#### **Technical Data**

Accuracy: Refer to the list of specifications Resolution: .0005"/0.01mm or 0.01mm

Repeatability:.0005" / 0.01mm Display:

Length standard: ABSOLUTE electrostatic capacitance type

linear encoder Max. response speed: Unlimited

Battery: Solar battery\*
\*Can be used continuously above 60 lux ambient illumination.

#### Function

Origin-set, Data hold, Data output,

inch/mm conversion (on inch/metric models only) Counting value composition error

#### **Optional Accessories**

Data hold unit (SPC output model only) 959143: 959149: SPC cable with data switch (40" / 1m) 959150: SPC cable with data switch (80" / 2m)

#### **SPECIFICATIONS**

#### Metric

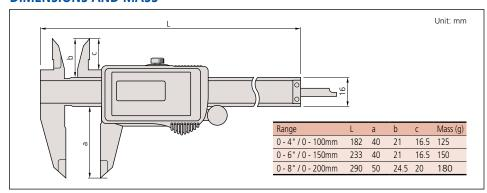
Range	Order No.	Accuracy	Resolution	Remarks
0 - 100mm	500-443	±0.02mm	0.01mm	ø1.9mm round depth bar
0 - 100mm	500-453*	±0.02mm	0.01mm	ø1.9mm round depth bar
0 - 150mm	500-444	±0.02mm	0.01mm	
0 - 150mm	500-454*	±0.02mm	0.01mm	
0 - 200mm	500-445	±0.02mm	0.01mm	
0 - 200mm	500-455*	±0.02mm	0.01mm	

<sup>\*</sup>without SPC data output

#### Inch/Metric

Range	Order No.	Accuracy	Resolution	Remarks
0 - 4" / 0 - 100mm	500-463	±.001"	.0005" / 0.01mm	.075" round depth bar
0 - 4" / 0 - 100mm	500-473*	±.001"	.0005" / 0.01mm	.075" round depth bar
0 - 6" / 0 - 150mm	500-464	±.001"	.0005" / 0.01mm	
0 - 6" / 0 - 150mm	500-474*	±.001"	.0005" / 0.01mm	
0 - 8" / 0 - 200mm	500-465	±.001"	.0005" / 0.01mm	
0 - 8" / 0 - 200mm	500-475*	±.001"	.0005" / 0.01mm	

<sup>\*</sup>without SPC data output





### **ABSOLUTE Coolant Proof Caliper**

SERIES 500 — with Dust/Water Protection Conforming to IP67 Level

#### **FEATURES**

- Can be used in workshop conditions exposed to coolant, water, dust or oil.
- Easy to use no need to wipe or clean the
- Advanced design styling.

- Incorporates absolute measurement system.
- Automatic power-on/off.
- Data output function.
- With thumb roller.
- Supplied in fitted plastic case.











Built-in ABS (absolute) scale means that these calipers are ready to use immediately after power-on without origin resetting. It's as easy as vernier caliper measurements.



#### Certificate of inspection

		Inspection result/F	tésultats			
Product name/Désignation	Digimatic CaliperPied à coulisse Digimatio	Measuring length	Permissible values	Instrumental errors/Erro		
Model No /Modèle	CD-15P8	Position de mesure	Erreur admissible	External/External	internalfinterne	
Code No./ Référence	500-622	. 04	+0.01		-0.01	
Serial No./No. de série	03416811		10.03			
řeasuring range/Capacité de mesure	0-150mm	- 0		0.00		
Minimum indication/Résolution	0.01mm	- 100		0.00	0.01	
Standard Vancantora /	100	±0.02	-0.01	0.00		
empérature de Référence	20°C	200				Unit:mm
C Manager/Responsable Qualité Contri	o y gatibo	200			_	Unité:mm
2C starteger mesponsable Qualité Contri	9. 8	ф0.16	+0.0005 -0.0015		-	
espection standard : Mitutoyo standar		0			_	
Based on : JISB7507:1993.DIN662:196		2			_	
Traceable to: NMU/AIST by JCSS No		4	±0.0010		_	
PTB via 3785 PTB 02.4		6			_	Unit inch
F18 18 3100 F18 02,4040 F18 03		8			-	Unité inch
			Charact Laborrook	Passed /Passed C	antormité annieres	_

#### **Technical Data**

Accuracy: Refer to the list of specifications Resolution: .0005"/0.01mm or 0.01mm Repeatability: .0005" / 0.01mm

LCD Display:

Length standard: ABSOLUTE electromagnetic induction

linear encoder Max. response speed: Unlimited

SR44 (1 pc./2 pcs\*), 938882 Battery: Battery life: Approx. 3 years under normal use (1 year: over 12" / 300mm models)

Dust/Water protection level: IP67

\*0 - 300mm model

**Function** 

Origin-set, Zero-setting, Automatic power on/off, Data output, inch/mm conversion (on inch/metric models only) Low voltage, Counting value composition error

**Optional Accessories** 

**05CZA624**: SPC cable with data switch (40" / 1m) **05CZA625**: SPC cable with data switch (80" / 2m)

Connecting cable for **U-Wave-T** 

02AZD790A: SPC cable for U-Wave (160mm)

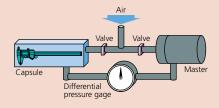




Measurement data output function is available with a water-resistant SPC cable.

#### Air leakage detection system used for water-proof testing

Generally, air leakage tests are performed to evaluate water resistance. Testing begins by placing a measuring tool into the capsule. Next, air with equivalent pressure is supplied to the capsule and the master, then the valves are closed. If none of the air in the capsule seeps into the measuring tool, the capsule's air pressure will remain equal to that in the master, and the differential pressure gage will continue to point to the center. However, if some air does seep into the measuring tool, it will create an air pressure difference in the amount indicated by the differential pressure gage. Thus, detection of air pressure differences is used as a criterion for judging leakage. Every single unit of the ABS Coolant Proof calipers and Coolant Proof micrometer is tested this way for air leakage to help ensure product quality.





#### **IP67** protection level

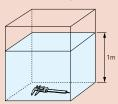
Level 6: Dust-tight

No ingress of dust.

Level 7: Protected against the effects of temporary

immersion in water.

Ingress of water in quantities causing harmful effects shall not be possible when the enclosure is temporarily immersed 1 meter in water under standardized conditions of pressure and time (30



#### **SPECIFICATIONS**

Metric IP67 model

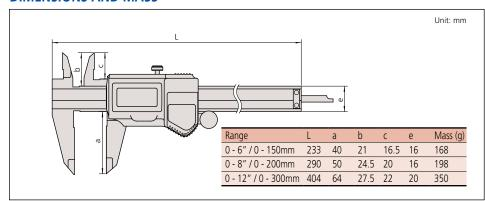
Range	Order No.	Accuracy	Resolution	Remarks
0-150mm	500-702-10*	+/-0.02mm	0.01mm	
0-150mm	500-712-10	+/-0.02mm	0.01mm	
0-150mm	500-719-10	+/-0.02mm	0.01mm	dia. 1.9mm rod depth bar
0-150mm	500-721-10	+/-0.02mm	0.01mm	carbide-tipped jaws for ID measurement
0-150mm	500-723-10	+/-0.02mm	0.01mm	carbide-tipped jaws for OD & ID measurement
0-200mm	500-703-10*	+/-0.02mm	0.01mm	
0-200mm	500-713-10	+/-0.02mm	0.01mm	
0-200mm	500-722-10	+/-0.02mm	0.01mm	carbide-tipped jaws for ID measurement
0-200mm	500-724-10	+/-0.02mm	0.01mm	carbide-tipped jaws for OD & ID measurement
0-300mm	500-704-10*	+/-0.03mm	0.01mm	
0-300mm	500-714-10	+/-0.03mm	0.01mm	

<sup>\*</sup>without SPC data output

Inch/Metric IP67 model

				·
Range	Order No.	Accuracy	Resolution	Remarks
0-6"/0-150mm	500-752-10*	+/001"	.0005"/0.01mm	
0-6"/0-150mm	500-762-10	+/001"	.0005"/0.01mm	
0-6"/0-150mm	500-768-10*	+/001"	.0005"/0.01mm	.075" rod depth bar
0-6"/0-150mm	500-769-10	+/001"	.0005"/0.01mm	.075" rod depth bar
0-6"/0-150mm	500-731-10*	+/001"	.0005"/0.01mm	carbide-tipped jaws for OD measurement
0-6"/0-150mm	500-735-10	+/001"	.0005"/0.01mm	carbide-tipped jaws for OD measurement
0-6"/0-150mm	500-733-10*	+/001"	.0005"/0.01mm	carbide-tipped jaws for OD & ID measurement
0-6"/0-150mm	500-737-10	+/001"	.0005"/0.01mm	carbide-tipped jaws for OD & ID measurement
0-8"/0-200mm	500-753-10*	+/001"	.0005"/0.01mm	
0-8"/0-200mm	500-763-10	+/001"	.0005"/0.01mm	
0-8"/0-200mm	500-732-10*	+/001"	.0005"/0.01mm	carbide-tipped jaws for OD measurement
0-8"/0-200mm	500-736-10	+/001"	.0005"/0.01mm	carbide-tipped jaws for OD measurement
0-8"/0-200mm	500-734-10*	+/001"	.0005"/0.01mm	carbide-tipped jaws for OD & ID measurement
0-8"/0-200mm	500-738-10	+/001"	.0005"/0.01mm	carbide-tipped jaws for OD & ID measurement
0-12"/0-300mm	500-754-10*	+/0015"	.0005"/0.01mm	
0-12"/0-300mm	500-764-10	+/0015"	.0005"/0.01mm	

<sup>\*</sup>without SPC data output



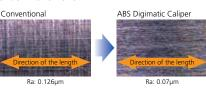


### **ABSOLUTE Digimatic Caliper**

#### SERIES 500 — with Exclusive ABSOLUTE Encoder Technology

Mitutoyo's absolute Digimatic Caliper is the next generation of electronic calipers. It keeps track of its origin point once set. Whenever turned on, the large LCD screen displays the actual slider position ready to start measurement. No more repeated zero setting is necessary with the absolute encoder technology as well as no more care for overspeed errors.

### High quality guide surface finish for smooth slider movement



#### **FEATURES**

- Large and clear LCD readout.
- The ZERO/ABS key allows the display to be Zero-Set at any slider position along the scale for incremental comparison measurements. This switch will also allow return to the absolute (ABS) coordinate and display of the true position from the origin point (usually jaws-closed point).
- Data Hold Unit (959143) is optional.
- Carbide-tipped jaw type calipers are also available.
- Thumb roller included only on calipers up to and including 12" or 300mm.
- Supplied in fitted plastic case. Except 40" / 1000mm supplied in wooden case.



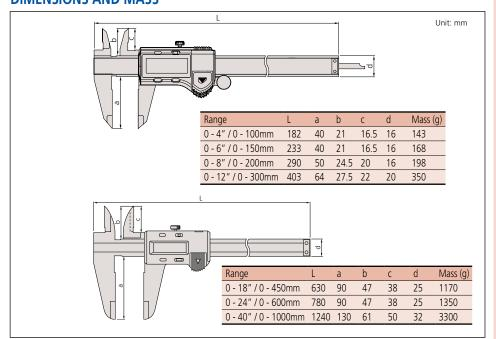




The new Mitutoyo ABS Digimatic Caliper line with exclusive AOS sensor technology. The patented Advanced Onsite Sensor (AOS) offers improved measurement dependability by increasing resistance to harsh workshop conditions.



#### **DIMENSIONS AND MASS**



#### **Technical Data**

Accuracy: Refer to the list of specifications Resolution: .0005"/0.01mm or 0.01mm Repeatability:.0005"/ 0.01mm

Display: LCD Length standard:

ABSOLUTE electromagnetic induction type linear encoder

(200mm and smaller models)

ABSOLUTE electrostatic capacitance type linear encoder

(300mm and larger models)
Max. response speed: Unlimited
Battery: SR44 (1 pc.), **938882** 

Battery life: Approx. 3.5 years under normal use

#### **Function**

Origin-set, Zero-setting, Data output,

inch/mm conversion (on inch/metric models only)

Alarm: Low voltage, Counting value composition error

#### **Optional Accessories**

**959143**: Data hold unit

**959149**: SPC cable with data switch (40" / 1m) **959150**: SPC cable with data switch (80" / 2m)

Connecting cable for **U-Wave-T** 

**02AZD790C:** SPC cable for **U-Wave** (160mm)

959143





#### **SPECIFICATIONS**

#### Metric

Range	Order No.	Accuracy	Resolution	Remarks
0 - 100mm	500-150-30	±0.02mm	0.01mm	ø1.9mm rod depth bar
0 - 150mm	500-151-30	±0.02mm	0.01mm	_
0 - 150mm	500-154-30	±0.02mm	0.01mm	Carbide-tipped jaws for OD measurement
0 - 150mm	500-155-30	±0.02mm	0.01mm	Carbide-tipped jaws for OD & ID measurement
0 - 150mm	500-158-30	±0.02mm	0.01mm	ø1.9mm rod depth bar
0 - 200mm	500-152-30	±0.02mm	0.01mm	_
0 - 200mm	500-156-30	±0.02mm	0.01mm	Carbide-tipped jaws for OD measurement
0 - 200mm	500-157-30	±0.02mm	0.01mm	Carbide-tipped jaws for OD & ID measurement
0 - 300mm	500-153	±0.03mm	0.01mm	_
0 - 450mm	500-500-10	±0.05mm	0.01mm	Without Thumb Roller
0 - 600mm	500-501-10	±0.05mm	0.01mm	Without Thumb Roller
0 - 1000mm	500-502-10	±0.07mm	0.01mm	Without Thumb Roller

#### Inch/Metric

Range	Order No.	Accuracy	Resolution	Remarks
0 - 4" / 0 - 100mm	500-170-30	±.001"	.0005" / 0.01mm	.075" rod depth bar
0 - 4" / 0 - 100mm	500-195-30*	±.001"	.0005" / 0.01mm	.075" rod depth bar
0 - 6" / 0 - 150mm	500-171-30	±.001"	.0005" / 0.01mm	_
0 - 6" / 0 - 150mm	500-174-30	±.001"	.0005" / 0.01mm	Carbide-tipped jaws for OD measurement
0 - 6" / 0 - 150mm	500-175-30	±.001"	.0005" / 0.01mm	Carbide-tipped jaws for OD & ID measurement
0 - 6" / 0 - 150mm	500-178-30	±.001"	.0005" / 0.01mm	.075" rod depth bar
0 - 6" / 0 - 150mm	500-196-30*	±.001"	.0005" / 0.01mm	_
0 - 6" / 0 - 150mm	500-159-30*	±.001"	.0005" / 0.01mm	Carbide-tipped jaws for OD measurement
0 - 6" / 0 - 150mm	500-160-30*	±.001"	.0005" / 0.01mm	Carbide-tipped jaws for OD & ID measurement
0 - 8" / 0 - 200mm	500-172-30	±.001"	.0005" / 0.01mm	_
0 - 8" / 0 - 200mm	500-176-30	±.001"	.0005" / 0.01mm	Carbide-tipped jaws for OD measurement
0 - 8" / 0 - 200mm	500-177-30	±.001"	.0005" / 0.01mm	Carbide-tipped jaws for OD & ID measurement
0 - 8" / 0 - 200mm	500-197-30*	±.001"	.0005" / 0.01mm	_
0 - 8" / 0 - 200mm	500-163-30*	±.001"	.0005" / 0.01mm	Carbide-tipped jaws for OD measurement
0 - 8" / 0 - 200mm	500-164-30*	±.001"	.0005" / 0.01mm	Carbide-tipped jaws for OD & ID measurement
0 - 12" / 0 - 300mm	500-173	±.0015"	.0005" / 0.01mm	_
0 - 12" / 0 - 300mm	500-167	±.0015"	.0005" / 0.01mm	Carbide-tipped jaws for OD measurement
0 - 12" / 0 - 300mm	500-168	±.0015"	.0005" / 0.01mm	Carbide-tipped jaws for OD & ID measurement
0 - 12" / 0 - 300mm	500-193*	±.0015"	.0005" / 0.01mm	_
0 - 12" / 0 - 300mm	500-165*	±.0015"	.0005" / 0.01mm	Carbide-tipped jaws for OD measurement
0 - 12" / 0 - 300mm	500-166*	±.0015"	.0005" / 0.01mm	Carbide-tipped jaws for OD & ID measurement
0 - 18" / 0 - 450mm	500-505-10	±.002"	.0005" / 0.01mm	Without Thumb Roller
0 - 24" / 0 - 600mm	500-506-10	±.002"	.0005" / 0.01mm	Without Thumb Roller
0 - 40" / 0 - 1000mm	500-507-10	±.003"	.0005" / 0.01mm	Without Thumb Roller

\*without SPC data output



## **Dial Caliper**

#### **SERIES 505**

#### **FEATURES**

- New designed dial movement for ultra smooth sliding and high shock protection.
- Improved finish on sliding surfaces for longevity.
- New face for easier readibility.Removal of TiN coating on sliding surfaces without sacrificing wear life.
- Lock screw for dial bezel and for holding the sliding jaw position.
- Can measure OD, ID, depth, and steps.
- Models available with carbide-tipped OD and ID jaws.
- Supplied in fitted plastic case.





.100" per one revolution



.200" per one revolution



1mm per one revolution



2mm per one revolution

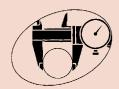


#### **SPECIFICATIONS**

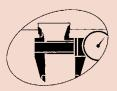
Metric -	1mm Per One	Revolution		
Range	Order No.	Accuracy	Graduation	Remarks
0-150mm	505-732	+/-0.03mm	0.01mm	_
0-200mm	505-733	+/-0.03mm	0.01mm	_

Metric	Metric 2mm Per One Revolution								
Range	Order No.	Accuracy	Graduation	Remarks					
0-150mm	505-730	+/-0.03mm	0.02mm	_					
0-150mm	505-734	+/-0.03mm	0.02mm	Carbide-tipped jaws for OD measurement					
0-150mm	505-735	+/-0.03mm	0.02mm	Carbide-tipped jaws for OD & ID measurement					
0-200mm	505-731	+/-0.03mm	0.02mm	_					
0-300mm	505-745	±/₌0 0/mm	0.02mm	_					

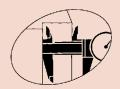
#### "Quadri" (4-way) Measurement



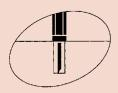
1. Outside measurement



2. Inside measurement



3. Step measurement



4. Depth measurement

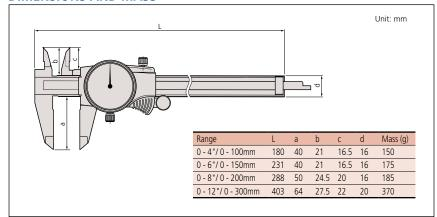
#### **SPECIFICATIONS**

Inch .1" Per One Revolution

Range	Order No.	Accuracy	Graduation	Remarks
0-6"	505-742	+/001"	.001"	-
0-6"	505-742-51	+/001"	.001"	Blue Dial Face
0-6"	505-742-52	+/001"	.001"	Purple Dial Face
0-6"	505-742-53	+/001"	.001"	Green Dial Face
0-6"	505-745-54	+/001"	.001"	Red Dial Face
0-6"	505-745-55	+/001"	.001"	Orange Dial Face
0-6"	505-745-56	+/001"	.001"	Black Dial Face
0-6"	505-736	+/001"	.001"	Carbide-tipped jaws for OD measurement
0-6"	505-738	+/001"	.001"	Carbide-tipped jaws for OD & ID measurement
0-8"	505-743	+/002"	.001"	-
0-8"	505-737	+/002"	.001"	Carbide-tipped jaws for OD measurement
0-8"	505-739	+/002"	.001"	Carbide-tipped jaws for OD & ID measurement
0-12"	505-746	+/002"	.001"	_
0-12"	505-747	+/002"	.001"	Carbide-tipped jaws for OD measurement
0-12"	505-748	+/002"	.001"	Carbide-tipped jaws for OD & ID

Inch .2" Per One Revolution

Range	Order No.	Accuracy	Graduation	Remarks
0-6"	505-740	+/001"	.001"	_
0-6"	505-744	+/001"	.001"	Carbide-tipped jaws for OD measurement
0-8"	505-741	+/002"	.001"	_
0-12"	505-749	+/002"	.001"	_
0-12"	505-750	+/002"	.001"	Carbide-tipped jaws for OD measurement

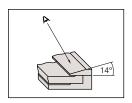


## **Vernier Caliper**

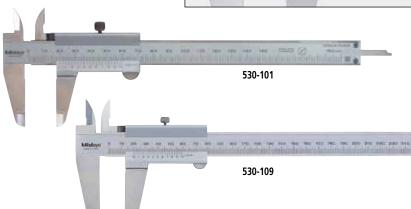
#### SERIES 530 — Standard Model


#### **FEATURES**

- Can measure OD (outside diameter), ID (inside diameter), depth, and steps.
- The small vernier face angle (14°) provides easy reading.
- Dual reading scales on vernier. (metric/inch and inch models only)
- Lock screw for holding the sliding jaw position.
- Carbide-tipped jaw type calipers are also available.
- Supplied with vinyl holster in fitted carton. Except 24" / 600mm models are carton only. 40" / 1000mm supplied in wooden case.

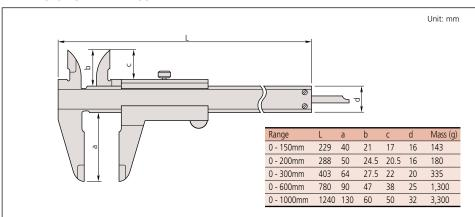








Carbide-tipped jaw type





Round depth bar type

### "Quadri" (4 way) Measurement Measurement Applications




**OD** measurement



**ID** measurement



Step measurement



Depth measurement

#### **SPECIFICATIONS**

#### Metric

Range	Order No.	Accuracy	Graduation	Remarks
0 - 150mm	530-102	±0.05mm	0.05mm	ø 1.9mm Depth bar
0 - 150mm	530-101	±0.05mm	0.05mm	_
0 - 150mm	530-320	±0.05mm	0.05mm	Carbide-tipped jaws for OD measurement
0 - 150mm	530-335	±0.05mm	0.05mm	Carbide-tipped jaws for OD & ID measurement
0 - 150mm	530-122*	±0.03mm	0.02mm	High accuracy model
0 - 200mm	530-108	±0.05mm	0.05mm	_
0 - 200mm	530-321	±0.05mm	0.05mm	Carbide-tipped jaws for OD measurement
0 - 200mm	530-123*	±0.03mm	0.02mm	High accuracy model
0 - 300mm	530-109	±0.08mm	0.05mm	_
0 - 300mm	530-322	±0.08mm	0.05mm	Carbide-tipped jaws for OD measurement
0 - 300mm	530-124*	±0.04mm	0.02mm	High accuracy model: ±0.04mm
0 - 600mm	530-501**	±0.1mm	0.05mm	_
0 - 1000mm	530-502 **	±0.15mm	0.05mm	_

<sup>\*</sup>Graduation: 0.02mm \*\*No depth measuring bar

Metric/Inch with metric/inch dual scale

With methorner dual scale								
Range	Order No.	Accuracy	Vernier Graduation		Remarks			
			Lower Scale	Upper Scale				
0 - 150mm / 0 - 6"	530-104	±0.05mm	0.05mm	1/128"	_			
0 - 150mm / 0 - 6"	530-316	±0.05mm	0.05mm	1/128"	_			
0 - 150mm / 0 - 6"	530-312*	±0.03mm	0.02mm	.001"	High accuracy model			
0 - 200mm / 0 - 8"	530-114	±0.05mm	0.05mm	1/128"	_			
0 - 200mm / 0 - 8"	530-118*	±0.03mm	0.02mm	.001"	High accuracy model			
0 - 300mm / 0 - 12"	530-115	±0.08mm	0.05mm	1/128"	_			
0 - 300mm / 0 - 12"	530-119*	±0.04mm	0.02mm	.001"	High accuracy model			

<sup>\*</sup>Graduation: 0.02mm

Inch with inch/inch dual scale

Range	Order No.	Accuracy	Vernier Graduation		Remarks
			Lower Scale	Upper Scale	
0 - 6"	530-105	±.0015"	.001"	1/128"	_
0 - 8"	530-116	±.0015"	.001"	1/128"	_




## **Vernier Caliper**

### **SERIES 531 — with Thumb Clamp**

#### **FEATURES**

- The slider moves only when the spring loaded thumb clamp is depressed.
- Can measure OD, ID, depth, and steps
- Supplied with vinyl holster in fitted carton.



#### **SPECIFICATIONS**

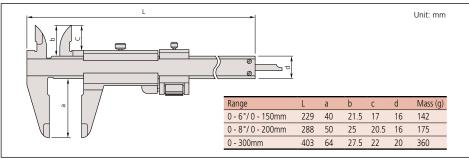
#### Metric

Range	Order No.	Accuracy	Graduation	Remarks
0 - 150mm	531-101	±0.05mm	0.05mm	_
0 - 200mm	531-102	±0.05mm	0.05mm	_
0 - 300mm	531-103	±0.08mm	0.05mm	_

#### Metric/Inch with metric/inch dual scale

Range	Order No.	Accuracy	Graduation		Remarks
			Lower Scale	Upper Scale	
0 - 150mm / 0 - 6"	531-122	±0.05mm	0.05mm	1/128"	with inch/mm conversion label
0 - 150mm / 0 - 6"	531-128	±0.03mm	0.02mm	.001"	High accuracy model
0 - 200mm / 0 - 8"	531-108	±0.05mm	0.05mm	1/128"	_
0 - 200mm / 0 - 8"	531-129	±0.03mm	0.02mm	.001"	High accuracy model
0 - 300mm / 0 - 12"	531-109	±0.08mm	0.05mm	1/128"	_
0 - 300mm / 0 - 12"	531-112	±0.04mm	0.02mm	.001"	High accuracy model

#### **DIMENSIONS AND MASS**




### "Quadri" (4 way) Measurement


**Measurement Applications** 




**OD** measurement



**ID** measurement



Step measurement



Depth measurement

### "Quadri" (4 way) Measurement


**Measurement Applications** 




**OD** measurement



**ID** measurement



Step measurement




Depth measurement

### **Vernier Caliper**

#### **SERIES 532** — with Fine Adjustment

#### **FEATURES**

- Provided with a fine-adjustment carriage to feed the slider finely.
- Can measure OD, ID, depth, and steps.
- Supplied with vinyl holster in fitted carton.



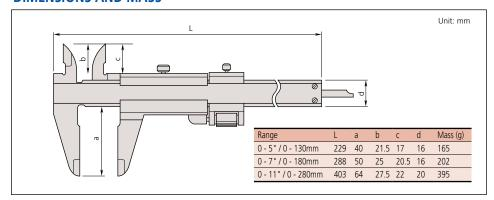
#### **SPECIFICATIONS**

#### Metric

Range	Order No.	Accuracy	Graduation
0 - 130mm	532-101	±0.03mm	0.02mm
0 - 180mm	532-102	±0.03mm	0.02mm
0 - 280mm	532-103	±0.04mm	0.02mm

Metric/Inch with me	tric/inch dual scale
---------------------	----------------------

Range	Order No.	Accuracy	Graduation	
			Lower Scale	Upper Scale
0 - 130mm / 0 - 5"	532-119	±0.03mm	0.02mm	.001"
0 - 180mm / 0 - 7"	532-120	±0.03mm	0.02mm	.001"
0 - 280mm / 0 - 11"	532-121	±0.04mm	0.02mm	.001"





### **Vernier Caliper**

#### **SERIES 160** — with Nib Style Jaws and Fine Adjustment

#### **FEATURES**

- The jaws have round measuring faces for accurate ID measurement.
- With fine adjustment carriage to feed the slider finely.
- Inside and outside measurements can be directly read from the upper and lower slider graduations, respectively.
- Supplied with vinyl holster in fitted carton. Except 12" / 300mm, 18" / 450mm and 24" / 600mm are fitted carton only. Over 24" / 600mm supplied in wooden case.



#### **SPECIFICATIONS**

Metric with metric/metric dual scale

Range*	Order No.	Accuracy	Graduation		Mass (g)
			Lower Scale	Upper Scale	
0 (10) - 300mm	160-127	±0.04mm	0.02mm	0.02mm	450
0 (20) - 450mm	160-128	±0.05mm	0.02mm	0.02mm	1,200
0 (20) - 600mm	160-101	±0.05mm	0.02mm	0.02mm	2,600
0 (20) - 1000mm	160-104	±0.07mm	0.02mm	0.02mm	3,500
0 (20) - 1500mm	160-110	±0.09mm	0.02mm	0.02mm	4,850
0 (20) - 2000mm	160-113	±0.12mm	0.02mm	0.02mm	10,200

<sup>\*( ):</sup> Minimum dimension in ID measurement

Metric/Inch with metric/inch dual scale

Range*	Order No.	Accuracy	Graduation		Mass (g)
			Lower Scale	Upper Scale	
0 (10) - 300mm / 0 (.3") - 12"	160-150	±0.04mm	0.02mm	.001"	450
0 (20) - 450mm / 0 (.5") - 18"	160-151	±0.05mm	0.02mm	.001"	1,200
0 (20) - 600mm / 0 (.5") - 24"	160-153	±0.05mm	0.02mm	.001"	1,400
0 (20) - 1000mm / 0 (1") - 40"	160-155	±0.07mm	0.02mm	.001"	3,500
0 (20) - 1500mm / 0 (1") - 60"	160-157	±0.09mm	0.02mm	.001"	4,850
0 (20) - 2000mm / 0 (1") - 80"	160-159	±0.12mm	0.02mm	.001"	10,200

<sup>\*( ):</sup> Minimum dimension in ID measurement

Inch with inch/inch dual scale

Range*	Order No.	Accuracy	Graduation		Mass (g)
			Lower Scale	Upper Scale	
0 (.3") - 12"	160-124	±.0015"	.001"	.001"	450
0 (.5") - 18"	160-116	±.002"	.001"	.001"	1,200
0 (.5") - 24"	160-102	±.002"	.001"	.001"	1,400
0 (1") - 40"	160-105	±.003"	.001"	.001"	3,500
0 (1") - 60"	160-111	±.004"	.001"	.001"	4,850
0 (1") - 80"	160-114	±.005"	.001"	.001"	10,200

<sup>\*( ):</sup> Minimum dimension in ID measurement

Inch/Metric with inch/metric dual scale

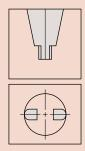
Range*	Order No.	Accuracy	Graduation		Mass (g)
			Lower Scale	Upper Scale	
0 (.3") - 12" / 0 (10) - 300mm	160-125	±.0015"	.001"	0.02mm	450
0 (.5") - 18" / 0 (20) - 450mm	160-119	±.002"	.001"	0.02mm	1,200
0 (.5") - 24" / 0 (20) - 600mm	160-103	±.002"	.001"	0.02mm	1,400
0 (1") - 40" / 0 (20) - 1000mm	160-106	±.003"	.001"	0.02mm	3,500
0 (1") - 60" / 0 (20) - 1500mm	160-112	±.004"	.001"	0.02mm	4,850
0 (1") - 80" / 0 (20) - 2000mm	160-115	±.005"	.001"	0.02mm	10,200

<sup>\*( ):</sup> Minimum dimension in ID measurement

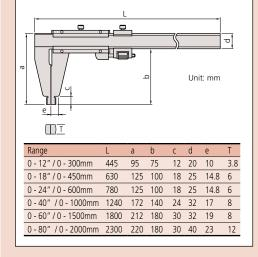
#### **Technical Data**

Accuracy: Refer to the list of specifications. Graduation: Refer to the list of specifications.





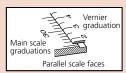
Round surface of jaws for accurate ID











#### **Technical Data**

Accuracy: Refer to the list of specifications.

LCD Display\*:

Length standard\*: ABSOLUTE electrostatic capacitance type

linear encoder

Max. response speed\*: Unlimited Battery\*: SR44 (1 pc.), **938882** 

Battery life\*: Approx. 3.5 years under normal use \*Digital models \*\*Analog models

#### **Function of Digital Model**

Origin-set, Zero-setting, Data output,

inch/mm conversion (on inch/metric models only)

Low voltage, Counting value composition error

#### **Optional Accessories for Digital Model**

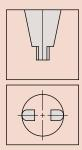
959143: Data hold unit

959149: SPC cable with data switch (40" / 1m) 959150: SPC cable with data switch (80" / 2m) 05CZA624: SPC cable with data switch (40" / 1m) for IP67

05CZA625: SPC cable with data switch (80" / 2m) for IP67

model






Round surface of jaws for accurate ID measurement

### **ABSOLUTE Digimatic & Vernier Caliper**

SERIES 550, 160 — with Nib Style Jaws

#### **FEATURES**

- The rounded faces of the jaws are ideal for accurate ID (inside diameter) measurement.
- Inside and outside measurements can be directly read from the upper and lower slider graduations (Series 160).
- With fine-adjustment carriage type is available (Series 160).
- Parallax-free vernier scale type is available for easy and positive measurement (Series 160).
- With SPC output (Series 550).
- Supplied in fitted plastic case. Except 40"/ 1000mm supplied in wooden case.



#### **SPECIFICATIONS**

Metric	Digital	mode

Range*	Order No.	Accuracy	Resolution	Mass (g)	Remarks
0 (10) - 200mm	550-301-10	±0.03mm	0.01mm	180	IP67
0 (10) - 300mm	550-331-10	±0.03mm	0.01mm	380	w/ offset/preset function for easy ID measurement, IP67
0 (20) - 450mm	550-203-10**	±0.05mm	0.01mm	1,110	
0 (20) - 600mm	550-205-10**	±0.05mm	0.01mm	1,290	
0 (20) - 1000mm	550-207-10**	±0.07mm	0.01mm	3,350	

<sup>\*( ):</sup> Minimum dimension in ID measurement \*\*Models are not IP67 rated

#### Inch/Metric Digital model

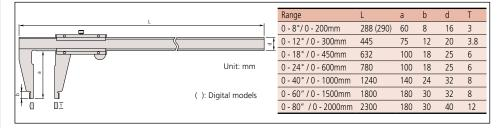
	Range*	Order No.	Accuracy	Resolution	Mass (g)	Remarks
Ī	0 (.4") - 8" / 0 (10) - 200mm	550-311-10	±.001"	.0005" / 0.01mm	180	IP67
	0 (.4") - 12" / 0 (10) - 300mm	550-341-10	±.0015"	.0005" / 0.01mm	380	w/ offset/preset function for easy ID measurement, IP67
	0 (.5") - 18" / 0 (20) - 450mm	550-223-10**	±.002"	.0005" / 0.01mm	1,110	_
	0 (.5") - 24" / 0 (20) - 600mm	550-225-10**	±.002"	.0005" / 0.01mm	1,290	_
	0 (1") - 40" / 0 (20) - 1000mm	550-227-10**	±.003"	.0005" / 0.01mm	3,350	_

<sup>\*( ):</sup> Minimum dimension in ID measurement \*\*Models are not IP67 rated

#### Metric with metric/metric dual scale

Range*	Order No.	Accuracy	Graduation	Mass (g)	Remarks
0 (20) - 450mm	160-130	±0.10mm	0.02mm	1,100	
0 (20) - 600mm	160-131	±0.10mm	0.02mm	1,300	_
0 (20) - 1000mm	160-132	±0.15mm	0.02mm	3,350	_
0 (20) - 1500mm	160-133	±0.22mm	0.05mm	4,850	
0 (20) - 2000mm	160-134	±0.28mm	0.05mm	10,000	

<sup>\*( ):</sup> Minimum dimension in ID measurement



## **Long Jaw Vernier Caliper**

#### **SERIES 534**

#### **FEATURES**

• Long jaws for measuring hard-to-reach features.

•Supplied in fitted wooden case.



Metric with metric/metric dual scale without fine adjustment

Range*	Order No.	Accuracy	Graduation		Mass (g)
			Lower Scale	Upper Scale	
0 (10) - 300mm	534-109	±0.07mm	0.05mm	0.05mm	400
0 (20) - 500mm	534-110	±0.13mm	0.05mm	0.05mm	1,400

<sup>\*( ):</sup> Minimum dimension in ID measurement

Metric with metric/metric dual scale

Range*	Order No.	Accuracy	Graduation		Mass (g)
			Lower Scale	Upper Scale	
0 (10) - 300mm	534-113	±0.04mm	0.02mm	0.02mm	460
0 (20) - 500mm	534-114	±0.06mm	0.02mm	0.02mm	1,500
0 (20) - 750mm	534-115	±0.08mm	0.02mm	0.02mm	2,900
0 (20) - 1000mm	534-116	±0.10mm	0.02mm	0.02mm	3,500

\*( ): Minimum dimension in ID measurement

Metric/Inch with metric/inch dual scale

Range*	Order No.	Accuracy	Graduation		Mass (g)
			Lower Scale	Upper Scale	
0 (10) - 300mm / 0 (.3") - 12"	534-101	±0.07mm	0.05mm	1/128"	460
0 (10) - 300mm / 0 (.3") - 12"	534-105	±0.04mm	0.02mm	.001"	460
0 (20) - 500mm / 0 (.8") - 20"	534-102	±0.13mm	0.05mm	1/128"	1,500
0 (20) - 500mm / 0 (.8") - 20"	534-106	±0.06mm	0.02mm	.001"	1,500
0 (20) - 700mm / 0 (.8") - 30"	534-103	±0.16mm	0.05mm	1/128"	2,900
0 (20) - 700mm / 0 (.8") - 30"	534-107	±0.08mm	0.02mm	.001"	2,900
0 (20) - 1000mm / 0 (.8") - 40"	534-104	±0.20mm	0.05mm	1/128"	3,500
0 (20) - 1000mm / 0 (.8") - 40"	534-108	±0.10mm	0.02mm	.001"	3,500

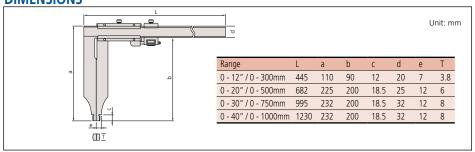
\*( ): Minimum dimension in ID measurement

Inch \_\_\_\_ with inch/inch dual scale

Range*	Order No.	Accuracy	Graduation		Mass (g)
			Lower Scale	Upper Scale	
0 (.3") - 12"	534-117	±.002"	.001"	.001"	400
0 (.8") - 20"	534-118	±.003"	.001"	.001"	1500
0 (.8") - 30"	534-119	±.004"	.001"	.001"	2900
0 (.8") - 40"	534-120	±.004"	.001"	.001"	3500

<sup>\*( ):</sup> Minimum dimension in ID measurement

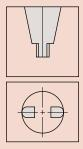
#### **DIMENSIONS**



#### **Technical Data**

Accuracy: Refer to the list of specifications. Graduation: Refer to the list of specifications.





Round surface of jaws for accurate CD measurement









#### **Technical Data**

Accuracy: Refer to the list of specifications. Resolution: 0.01mm or .0005 "/0.01mm

Display: LCD Length standard: ABSOLUTE electrostatic capacitance type

linear encoder

Max. response speed: Unlimited

Battery: SR44 (1 pc.), **938882**Battery life: Approx. 3.5 years under normal use

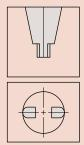
#### **Function of Digital Model**

Origin-set, Zero-setting, Data output, inch/mm conversion (on inch/metric models only)

Low voltage, Counting value composition error

#### **Optional Accessories for Digital Model**

05CZA624: SPC cable with data switch (1m / 40") IP67 05CZA625: SPC cable with data switch (2m / 80") IP67



Round surface of jaws for accurate ID measurement

### **ABSOLUTE Digimatic Caliper**

**SERIES 551** — with Nib Style and Standard Jaws

#### **FEATURES**

- The rounded faces of the jaws are ideal for accurate ID (inside diameter) measurement.
- With SPC output.

• Supplied in fitted plastic holster in carton. 18" / 450mm and larger supplied wooden



#### **SPECIFICATIONS**

Metric Digital model

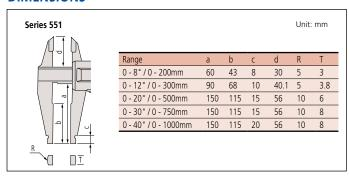
Digital Model							
Range*	Order No.	Accuracy	Resolution	Mass (g)	Remarks		
0 (10) - 200mm	551-301-10	±0.03mm	0.01mm	180	IP67		
0 (10) - 300mm	551-331-10	±0.04mm	0.01mm	380	with offset/preset function for easy ID measurement, IP67		
0 (20) - 500mm	551-204-10**	±0.06mm	0.01mm	1,060	_		
0 (20) - 750mm	551-206-10**	±0.06mm	0.01mm	1,410	_		
0 (20) - 1000mm	551-207-10**	±0.07mm	0.01mm	3,430	_		

<sup>\*( ):</sup> Minimum dimension in ID measurement \*\* Models are not IP67 rated

Inch/Metric	Digital model

Range	*	Order No.	Accuracy	Resolution	Mass (g)	Remarks
0 (.4")	) - 8" / 0 (10) - 200mm	551-311-10	±.001"	.0005" / 0.01mm	180	IP67
0 (.4")	) - 12" / 0 (10) - 300mm	551-341-10	±.002"	.0005" / 0.01mm	380	w/ offset/preset function for easy ID measurement, IP67
0 (.5")	) - 20" / 0 (20) - 500mm	551-224-10**	±.0025"	.0005" / 0.01mm	1,060	_
0 (.5")	) - 30" / 0 (20) - 750mm	551-226-10**	±.0025"	.0005" / 0.01mm	1,410	_
0 (1")	- 40" / 0 (20) - 1000mm	551-227-10**	±.003"	.0005" / 0.01mm	3,430	_

<sup>\*( ):</sup> Minimum dimension in ID measurement \*\* Models are not IP67 rated





### **Digimatic Carbon Fiber Caliper**

#### **SERIES 552** — with optional jaw attachments

#### **FEATURES**

- Lightweight Digimatic Calipers that employ CFRP (Carbon Fiber Reinforced Plastics) in the beam and jaws.
- Highly durable and easy to handle.
- The range of applications can be expanded by using the optional attachments.
- Direct readout of ID measurements from the LCD. (Offset value can be set easily by pressing the Offset key.)
- Preset function for setting a desired starting point.
- With SPC data output.
- Special model available with ceramic jaws which are suitable for measuring abrasive and magnetic products.
- Supplied in fitted wooden case.







#### **Technical Data**

Accuracy: Refer to the list of specifications. Resolution: .0005"/0.01mm or 0.01mm

Length standard: Electrostatic capacitance type linear

encoder

Max. response speed: unlimited SR44 (1 pc.), 938882 Battery:

Battery life: Approx. 3,000 hours in continuous use



#### **SPECIFICATIONS**

#### Metric

Range*	Order No.	Accuracy	Resolution	Remarks
0(20)-450mm	552-302-10	+/-0.04mm	0.01mm	
0(20)-450mm	552-150-10	+/-0.06mm	0.01mm	long jaws 200mm
0(20)-450mm	552-155-10	+/-0.04mm	0.01mm	ceramic jaws
0(20)-600mm	552-303-10	+/-0.04mm	0.01mm	
0(20)-600mm	552-151-10	+/-0.06mm	0.01mm	long jaws 200mm
0(20)-600mm	552-156-10	+/-0.04mm	0.01mm	ceramic jaws
0(20)-1000mm	552-304-10	+/-0.05mm	0.01mm	
0(20)-1000mm	552-152-10	+/-0.07mm	0.01mm	long jaws 200mm
0(20)-1500mm	552-305-10	+/-0.09mm	0.01mm	
0(20)-1500mm	552-153-10	+/-0.11mm	0.01mm	long jaws 200mm
0(20)-2000mm	552-306-10	+/-0.12mm	0.01mm	
0(20)-2000mm	552-154-10	+/-0.14mm	0.01mm	long jaws 200mm

<sup>\*( ):</sup> Minimum dimension in ID measurement

#### Inch/Metric

Range*	Order No.	Accuracy	Resolution	Remarks
0(.5")-18"	552-312-10	+/002"	.0005"/0.01mm	
0(.5")-18"	552-160-10	+/0025"	.0005"/0.01mm	long jaws 7.9"
0(.5")-18"	552-165-10	+/002"	.0005"/0.01mm	ceramic jaws
0(.5")-24"	552-313-10	+/002"	.0005"/0.01mm	
0(.5")-24"	552-161-10	+/0025"	.0005"/0.01mm	long jaws 7.9"
0(.5")-24"	552-166-10	+/002"	.0005"/0.01mm	ceramic jaws
0(1")-40"	552-314-10	+/002"	.0005"/0.01mm	
0(1")-40"	552-162-10	+/003"	.0005"/0.01mm	long jaws 7.9"
0(1")-60"	552-315-10	+/004"	.0005"/0.01mm	
0(1")-60"	552-163-10	+/0045"	.0005"/0.01mm	long jaws 7.9"
0(1")-80"	552-316-10	+/005"	.0005"/0.01mm	
0(1")-80"	552-164-10	+/0055"	.0005"/0.01mm	long jaws 7.9"

<sup>\*( ):</sup> Minimum dimension in ID measurement

Origin-set, Zero-setting, Presetting, Offsetting, Data hold, Data output,

inch/mm conversion (on inch/metric models only)

Low voltage, Counting value composition error

#### **Optional Accessories**

05CZA624: SPC cable with data switch (40"/1m) 05CZA625: SPC cable with data switch (80"/2m)

914055: Centerline attachments (mm)\* 914056: Centerline attachments (inch)\*

914057: Pointed ID measuring attachments (mm)\* Pointed ID measuring attachments (inch)\* Attachment clamps (for models up to 914058 914053:

24" / 600mm range)

Attachment clamps (for models over 914054

24" / 600mm range)

\* Attachment clamps are required and not available for long jaw

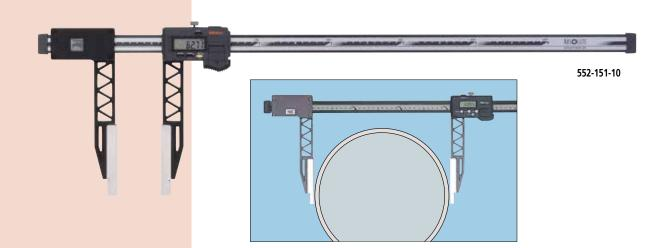


**Centerline Attachments** 

Pointed ID Measuring Attachments



**Attachment Clamps** 





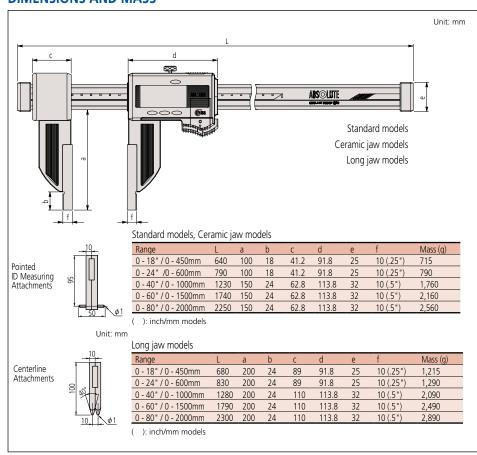




Ceramic jaws

Centerline attachments

ID point attachments



### **ABSOLUTE Coolant Proof Carbon Fiber Caliper**

#### **SERIES 552** — with Interchangeable Jaws

#### **FEATURES**

- The range of applications can be expanded by using interchangeable jaws (optional).
- Quick and easy exchanging of jaws due to the unique clamping mechanism. (A pair of clamping wheels is a standard accessory.)
- Provided with preset function for setting a desired starting point, which allows direct readout of offset measurements.
- SPC data output.









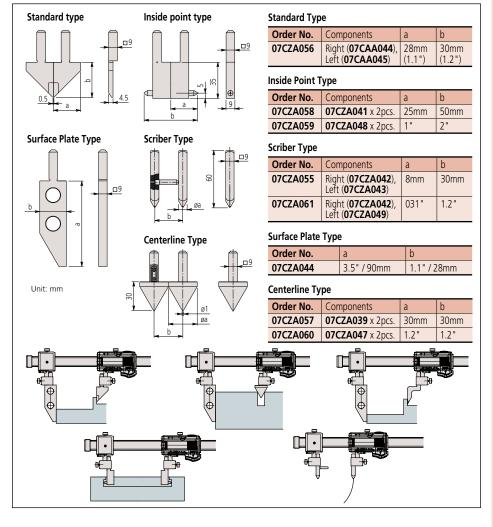
552-192-10 with optional interchangeable jaws



#### Inch/Metric

Range	Order No.	Accuracy	Mass(g)
0 - 18" / 0 - 450mm	552-191-10	±.002"	650
0 - 24" / 0 - 600mm	552-192-10	±.002"	725
0 - 40" / 0 - 1000mm	552-193-10	±.002"	1480
0 - 60" / 0 - 1500mm	552-194-10	±.004"	1880
0 - 80" / 0 - 2000mm	552-195-10	±.005"	2280

#### **Interchangeable Jaws (Optional)**



#### **Technical Data**

Refer to the list of specifications. .0005 "/0.01mm Accuracy:

Resolution:

Display:

Scale type: ABSOLUTE electromagnetic linear encoder

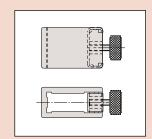
Max. response speed: Unlimited

SR44 (1 pc.), 938882

Battery life: Approx. 5,000 hours in continuous use

Dust/Water protection level: IP66

Standard accessory: Jaw clamps (2 pcs.), 05GZA033



#### **Functions**

Origin-set, Zero-setting, Presetting, Offsetting, Data hold, Automatic power on/off, Data output, inch/mm conversion

Low voltage, Counting value composition error

#### **Optional Accessories**

05CZA624: SPC cable with data switch (40" / 1m) 05CZA625: SPC cable with data switch (80" / 2m) **02AZD790A**: SPC cable for U-WAVE w/ data switch (160mm)



## **ABSOLUTE Back-Jaw Centerline Caliper**

SERIES 573 — Center-to-Center & Edge-to-Center Types



#### **Technical Data**

Accuracy: Refer to the list of specifications.

Resolution: 0.01mm

Length standard\*: ABSOLUTE electrostatic capacitance type

linear encoder

Max. response speed: Unlimited Battery: SR44 (1 pc.), **938882**Battery life: Approx. 3.5 years under normal use

Origin-set, Zero-setting, Power On/Off, Data output, inch/mm conversion (on inch/metric models only) Low voltage, Counting value composition error


#### **Optional Accessories**

959143: Data hold unit

SPC cable with data switch (1m) 959149: SPC cable with data switch (2m) 959150:

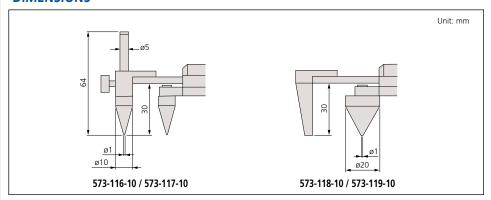
#### **FEATURES**

- Specially designed to measure the distance between two centers or the distance from an edge to center.
- Provided with jaws on the back of the slider, measurements can be read easily by looking down.
- Direct reading of pitch measurements is available due to the offset value setting function.
- With SPC data output.
- Supplied fitted in wooden case.



Center-to-center distance type								
Range	Order No.	Accuracy	Resolution	Mass (g)				
10 - 200mm	573-116-10	±0.10mm	0.01mm	482				
10 - 300mm	573-117-10	+0 15mm	0.01mm	578				

Metric Edge-to-center distance type						
Range	Order No.	Accuracy	Resolution	Mass (g)		
10 - 200mm	573-118-10	±0.10mm	0.01mm	485		
10 - 300mm	573-119-10	±0.15mm	0.01mm	581		
	10 - 200mm	Range Order No. 10 - 200mm 573-118-10	Range         Order No.         Accuracy           10 - 200mm         573-118-10         ±0.10mm	Range         Order No.         Accuracy         Resolution           10 - 200mm         573-118-10         ±0.10mm         0.01mm		






## **Offset Caliper**

#### SERIES 573, 536 — ABSOLUTE Digimatic and Vernier Type

#### **FEATURES**

- Main scale jaw can slide up and down to facilitate measurement of stepped sections. (Hard-to-get-at dimensions such as A, B, C can be accurately measured.)
- With depth bar.
- With SPC data output. (Series 573)
- Supplied in fitted plastic case.





#### **SPECIFICATIONS**

Metric \_\_\_\_\_ Digital model

Range	Order No.	Accuracy	Resolution	Mass (g)
0 - 150mm	573-601	±0.02mm	0.01mm	168
0 - 200mm	573-602	±0.02mm	0.01mm	198
0 - 300mm	573-604	±0.03mm	0.01mm	350

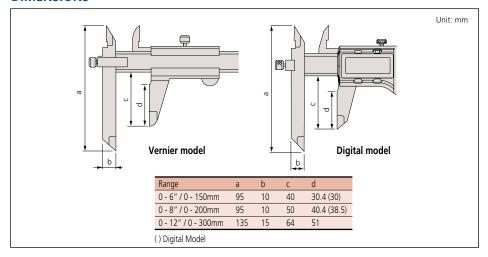
#### Metric

Range	Order No.	Accuracy	Graduation	Mass (g)
0 - 150mm	536-101	±0.05mm	0.05mm	150
0 - 200mm	536-102	±0.05mm	0.05mm	200
0 - 300mm	536-103	±0.08mm	0.05mm	400

Inch/Metric	Digital mode

Range	Order No.	Accuracy	Resolution	Mass (g)
0 - 6" / 0 - 150mm	573-701	±.001"	.0005" / 0.01mm	168
0 - 8" / 0 - 200mm	573-702	±.001"	.0005" / 0.01mm	198
0 - 12" / 0 - 300mm	573-704	±.0015"	.0005" / 0.01mm	350

#### **DIMENSIONS**











#### **Technical Data**

Accuracy: Refer to the list of specifications. Resolution\*: .0005"/0.01mm or 0.01mm Graduation\*\*: 0.05mm

LCD

Length standard\*: ABSOLUTE electrostatic capacitance type

linear encoder

Max. response speed\*: Unlimited

Battery\*: SR44 (1 pc.), **938882**Battery life\*: Approx. 3.5 years under normal use \*Digital models \*\*Analog models

#### **Function of Digital Model**

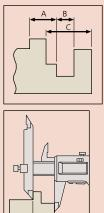
Origin-set, Zero-setting, Power On/Off, Data output, inch/mm conversion (on inch/metric models only) Low voltage, Counting value composition error

#### **Optional Accessories for Digital Model**

05CZA624: SPC cable with data switch (40" / 1m) 05CZA625: SPC cable with data switch (80" / 2m)

Connecting cable for **U-Wave-T 02AZD790A:** SPC cable for **U-Wave** (160mm)













#### **Technical Data**

Accuracy: Refer to the list of specifications. Resolution\*: .0005"/0.01mm or 0.01mm

Graduation\*\*: 0.05mm Display\*: LCD

Length standard\*: ABSOLUTE electrostatic capacitance type

linear encoder

Max. response speed\*: Unlimited Battery\*: SR44 (1 pc.), 938882

Battery life\*: Approx. 3.5 years under normal use \*Digital models \*\*Analog models

#### **Function of Digital Model**

Origin-set, Zero-setting, Power On/Off, Data output, inch/mm conversion (on inch/metric models only) Low voltage, Counting value composition error

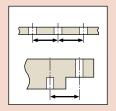
#### **Optional Accessories for Digital Model**

**05CZA624**: SPC cable with data switch (40" / 1m) **05CZA625**: SPC cable with data switch (80" / 2m)

Connecting cable for **U-Wave-T** 

02AZD790A: SPC cable for U-Wave (160mm)






### **Offset Centerline Caliper**

SERIES 573, 536 — ABSOLUTE Digimatic and Vernier Type

#### **FEATURES**

- Specially designed for center to center distance measurements on the same and offset planes.
- Can also measure from edge to center.
- Hole diameter should be in the range of 1.5mm - 10mm (.06" - .4").
- With SPC data output. (Series 573)
- Supplied in fitted plastic case.



#### **SPECIFICATIONS**

Metric	Digital model
--------	---------------

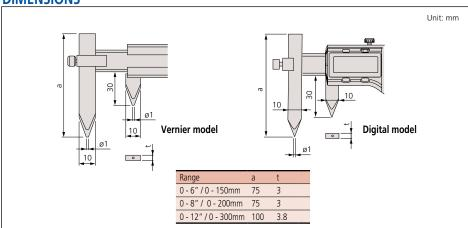
Range	Order No.	Accuracy	Resolution	Mass (g)
10 - 150mm	573-605	±0.03mm	0.01mm	157
10 - 200mm	573-606	±0.03mm	0.01mm	177
10 - 300mm	573-608	±0.04mm	0.01mm	320

#### Inch/Metric Digital model

Range	Order No.	Accuracy	Resolution	Mass (g)
.4 - 6" / 10 - 150mm	573-705	±.0015"	.0005" / 0.01mm	157
.4 - 8" / 10 - 200mm	573-706	±.0015"	.0005" / 0.01mm	177
.4 - 12" / 10 - 300mm	573-708	±.0015"	.0005" / 0.01mm	320

#### Metric

Range	Order No.	Accuracy	Graduation	Mass (g)
10 - 150mm	536-105	±0.05mm	0.05mm	140
10 - 200mm	536-106	±0.05mm	0.05mm	160
10 - 300mm	536-107	±0.08mm	0.05mm	320



### **Point Caliper**

#### SERIES 573, 536 — ABSOLUTE Digimatic and Vernier Type


#### **FEATURES**

- Narrow tip jaws fit into very small grooves and tracks, making many previously difficult outside measurements far easier to obtain.
- With depth bar.
- With SPC data output. (Series 573)

Mass (g)

163

• Supplied in fitted plastic case.



#### **SPECIFICATIONS**

Metric	Digital model			
Range	Order No.	Accuracy	Resolution	Mass (g)
0 - 150mm	573-621	±0.02mm	0.01mm	163
0 - 150mm	573-625	±0.02mm	0.01mm	163

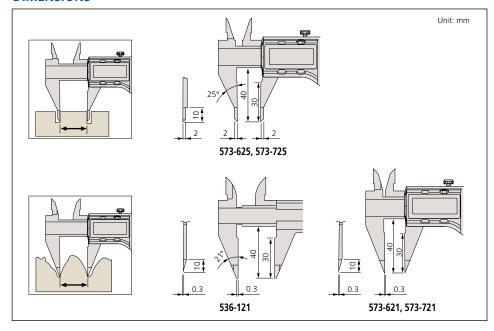
Inch/Metric Digital model				
Range	Order No.	Accuracy	Resolution	
0 - 6" / 0 - 150mm	573-721	±.001"	.0005" / 0.01mm	

0 - 6" / 0 - 150mm **573-725** ±.001" .0005" / 0.01mm 163

### Metric

Range	Order No.	Accuracy	Graduation	Mass (g)
0 - 150mm	536-121	±0.05mm	0.05mm	150

#### **DIMENSIONS**











#### **Technical Data**

Accuracy: Refer to the list of specifications. Resolution\*: .0005"/0.01mm or 0.01mm

Graduation\*\*: 0.05mm

Display\*: LCD Length standard\*: ABSOLUTE electrostatic capacitance type

linear encoder

Max. response speed\*: Unlimited Battery\*: SR44 (1 pc.), 938882

Battery life\*: Approx. 3.5 years under normal use \*Digital models \*\*Analog models

#### **Function of Digital Model**

Origin-set, Zero-setting, Power On/Off, Data output, inch/mm conversion (on inch/metric models only) Low voltage, Counting value composition error

#### **Optional Accessories for Digital Model**

**05CZA624**: SPC cable with data switch (40" / 1m) **05CZA625**: SPC cable with data switch (80" / 2m)











#### **Technical Data**

Accuracy: Refer to the list of specifications. Resolution\*: .0005"/0.01mm or 0.01mm

Graduation\*\*: 0.05mm Display\*: LCD

Length standard\*: ABSOLUTE electrostatic capacitance type

linear encoder

Max. response speed\*: Unlimited

Battery\*: SR44 (1 pc.), 938882 Battery life\*: Approx. 3.5 years under normal use \*Digital models \*\*Analog models

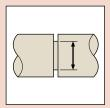
#### **Function of Digital Model**

Origin-set, Zero-setting, Power On/Off, Data output, inch/mm conversion (on inch/metric models only) Low voltage, Counting value composition error

#### **Optional Accessories for Digital Model**

**05CZA624**: SPC cable with data switch (40" / 1m) 05CZA625: SPC cable with data switch (80" / 2m)






## **Blade Type Caliper**

SERIES 573, 536 — ABSOLUTE Digimatic and Vernier Type

#### **FEATURES**

- The thin blade type jaws fit into very small grooves and making previously difficult outside measurements far easier to obtain.
- The OD measuring faces are carbidetipped.
- With depth bar.
- With SPC data output. (Series 573)
- Supplied in fitted plastic case.



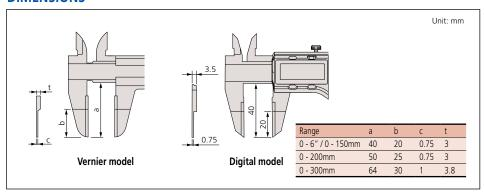
#### **SPECIFICATIONS**

Metric	Digital model			
Range	Order No.	Accuracy	Resolution	Mass (g)
0 - 150mm	573-634	±0.02mm	0.01mm	168

Inch/Metric Digital model				
Range	Order No.	Accuracy	Resolution	Mass (g)
0 - 6" / 0 - 150mm	573-734	±.001"	.0005" / 0.01mm	168

#### Metric

Range	Order No.	Accuracy	Graduation	Mass (g)
0 - 150mm	536-134	±0.05mm	0.05mm	130
0 - 200mm	536-135	±0.05mm	0.05mm	160
0 - 300mm	536-136	±0.08mm	0.05mm	340



### **Neck Caliper**

### SERIES 573, 536 — ABSOLUTE Digimatic and Vernier Type

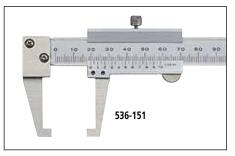
#### **FEATURES**


recesses.

• Point jaw type can measure wall thickness inside bores and recesses.









• With SPC data output. (Series 573)

#### **SPECIFICATIONS**

Metric Digital model					
	Range	Order No.	Accuracy	Resolution	Mass (g)
	0 - 150mm	573-651	±0.03mm	0.01mm	157
	0 - 150mm	573-652*	±0.03mm	0.01mm	157

<sup>\*</sup>Point jaw type

Inch/Metric Digital model

Range	Order No.	Accuracy	Resolution	Mass (g)
0 - 6" / 0 - 150mm	573-751	±.0015"	.0005" / 0.01mm	157
0 - 6" / 0 - 150mm	573-752*	±.0015"	.0005" / 0.01mm	157

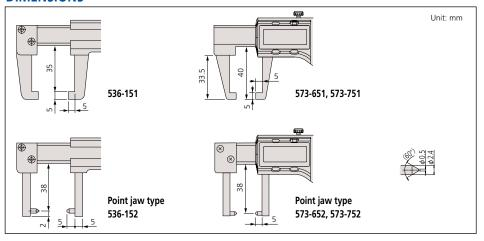
<sup>\*</sup>Point jaw type

#### Metric

Range	Order No.	Accuracy	Graduation	Mass (g)
0 - 150mm	536-151	±0.05mm	0.05mm	140
0 - 150mm	536-152*	±0.05mm	0.05mm	140

<sup>\*</sup>Point jaw type

#### **DIMENSIONS**











#### **Technical Data**

Accuracy: Refer to the list of specifications. Resolution\*: 0.01mm or .0005 "/0.01mm

Graduation\*\*: 0.05mm

Display\*: LCD

Length standard\*: ABSOLUTE electrostatic capacitance type

linear encoder

Max. response speed\*: Unlimited

Battery\*: SR44 (1 pc.), 938882
Battery life\*: Approx. 3.5 years under normal use
\*Digital models \*\*Analog models

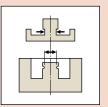
#### **Function of Digital Model**

Origin-set, Zero-setting, Power On/Off, Data output, inch/mm conversion (on inch/metric models only) Low voltage, Counting value composition error

#### **Optional Accessories for Digital Model**

05CZA624: SPC cable with data switch (1m / 40") 05CZA625: SPC cable with data switch (2m / 80")













#### **Technical Data**

Refer to the list of specifications. Accuracy:

LCD

Length standard: ABSOLUTE electrostatic capacitance type

linear encoder

Max. response speed\*: Unlimited
Battery\*: SR44 (1 pc.), 938882
Battery life\*: Approx. 3.5 years under normal use
\*Digital models \*\*Analog models

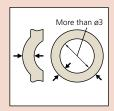
#### **Function of Digital Model**

Origin-set, Zero-setting, Power On/Off, Data output, inch/mm conversion (on inch/metric models only))
Alarm: Low voltage, Counting value composition error

#### **Optional Accessories for Digital Model**

**05CZA624**: SPC cable with data switch (40" / 1m) **05CZA625**: SPC cable with data switch (80" / 2m)





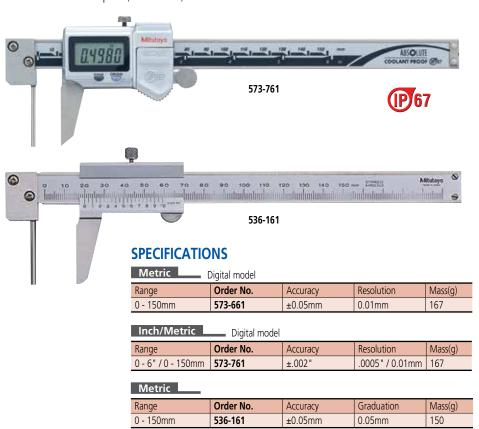
### **Tube Thickness Caliper**

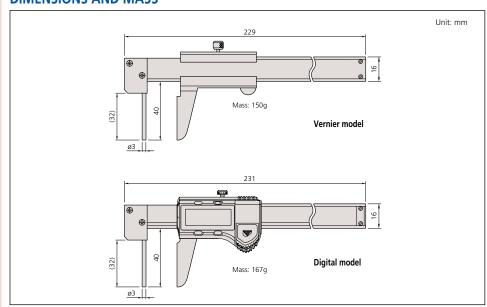
SERIES 573, 536 — ABSOLUTE Digimatic and Vernier Type

#### **FEATURES**

- The main scale jaw is a round bar that facilitates measurements of tube wall thickness.
- With SPC data output. (Series 573)

• Supplied in fitted plastic case.







### **ABSOLUTE Low Force Caliper**

#### **SERIES 573**

#### **FEATURES**

 Due to the low measuring force these calipers are ideal for elastic or resilient workpieces such as plastic parts and rubber parts that standard calipers cannot measure.

- With SPC data output.
- Supplied in fitted plastic case.



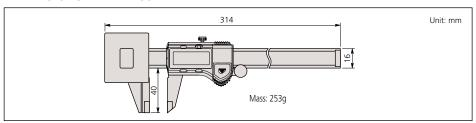
#### Metric

Range	Order No.	Accuracy	Resolution	Mass (g)
0 - 180mm	573-191-20	±0.05mm	0.01mm	253

#### Inch/Metric

Range	Order No.	Accuracy	Resolution	Mass (g)
0 - 7" / 0 - 180mm	573-291-20	±.002"	.0005" / 0.01mm	253

#### **DIMENSIONS AND MASS**



### **ABSOLUTE Snap Caliper**

#### **SERIES 573**

#### **FEATURES**

 The ABSOLUTE Digimatic snap caliper features a spring-loaded mechanism to allow quick and efficient GO/NO-GO inspection for mass production parts.

- With SPC data output.
- Supplied in fitted plastic case.

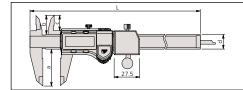


Range	Order No.	Accuracy	Resolution	Mass (g)
0 - 100mm	573-181-20	±0.02mm	0.01mm	213
0 - 150mm	573-182-20	±0.02mm	0.01mm	233

#### Inch/Metric

Range	Order No.	Accuracy	Resolution	Mass (g)
0 - 4" / 0 - 100mm	573-281-20	±.001"	.0005" / 0.01mm	213
0 - 6" / 0 - 150mm	573-282-20	±.001"	.0005" / 0.01mm	233

#### **DIMENSIONS AND MASS**



Range	L	а	b	С	d	Mass (g)
0 - 100mm	233	40	21	16.5	16	213
0 - 150mm	290	50	24.5	20	16	233





#### **Technical Data**

Accuracy: Refer to the list of specifications. Resolution: .0005"/0.01mm or 0.01mm

Display: LC

Length standard: ABSOLUTE electrostatic capacitance type

linear encoder

Measuring force: 0.49N to 0.98N (50gf to 100gf)

Jaw retraction: 0.3mm Max. response speed: Unlimited Battery: SR44 (1 pc.), **938882** 

Battery life: Approx. 3.5 years under normal use

#### **Function**


Origin-set, Zero-setting, Power On/Off, Data output, inch/mm conversion (on inch/metric models only)

Alarm: Low voltage, Counting value composition error

#### **Optional Accessories**

**959143**: Data hold unit

**959149**: SPC cable with data switch (40" / 1m) SPC cable with data switch (80" / 2m)



#### Measurement procedures



To measure resilient workpieces take the measurement when the pointer is between the two index lines.





#### **Technical Data**

Accuracy: Refer to the list of specifications. Resolution: .0005"/0.01mm or 0.01mm Repeatability: .0005" / 0.01mm

Display: LO

Length standard: ABSOLUTE electrostatic capacitance type

linear encoder

Measuring force: 7N to 14N (700gf to 1400gf) Jaw retraction: 2mm

Max. response speed: Unlimited Battery: SR44 (1 pc.), **938882** 

Battery: SR44 (1 pc.), **938882**Battery life: Approx. 3.5 years under normal use

#### **Function**

Unit: mm

Origin-set, Zero-setting, Power On/Off, Data output, inch/mm conversion (on inch/metric models only)

Alarm: Low voltage, Counting value composition error

#### **Optional Accessories**

**959143**: Data hold unit

**959149**: SPC cable with data switch (40" / 1m) **959150**: SPC cable with data switch (80" / 2m)









#### **Technical Data**

Accuracy: Refer to the list of specifications.

Display:

Length standard: ABSOLUTE electrostatic capacitance type

Max. response speed: Unlimited

Battery: SR44 (1 pc.), **938882**Battery life: Approx. 3.5 years under normal use

Origin-set, Zero-setting, Power On/Off, Data output, inch/mm conversion (on inch/metric models only) Low voltage, Counting value composition error

#### **Optional Accessories**

**05CZA624**: SPC cable with data switch (40" / 1m) **05CZA625**: SPC cable with data switch (80" / 2m)

## **Scribing Caliper**

SERIES 573, 536 — ABSOLUTE Digimatic and Vernier Type

#### **FEATURES**

- The carbide-tipped jaws facilitate fine scribing on workpiece.
- With depth bar.
- With SPC data output. (Series 573)

• Supplied in fitted plastic case.

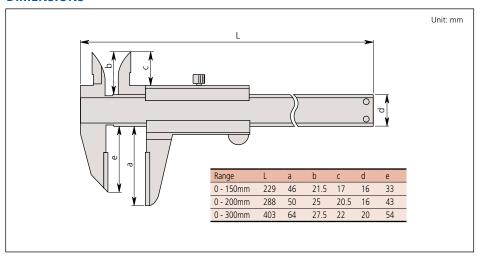


#### **SPECIFICATIONS**

Metric Digital model				
Range	Order No.	Accuracy	Resolution	Mass (g)
0 - 150mm	573-676	±0.02mm	0.01mm	166
0 - 200mm	573-677	±0.02mm	0.01mm	196
0 - 300mm	573-679	±0.03mm	0.01mm	345

Metric	Vernier	type
--------	---------	------

Range	Order No.	Accuracy	Graduation	Mass (g)
0 - 150mm	536-221	±0.05mm	0.05mm	150
0 - 200mm	536-222	±0.05mm	0.05mm	180
0 - 300mm	536-223	±0.08mm	0.05mm	355





### **ABSOLUTE Inside Caliper**

SERIES 573, 536 — Knife-edge/Inside Groove/Point Jaw Type

#### **FEATURES**

Knife-edge type

• Specially designed for inside measurements in hard-to-reach places.

• With SPC data output. (Series 573)

• Supplied in fitted plastic case. 18" / 450mm and 24"/ 600mm supplied in wooden case.









## **IP** 67 573-742

536-142

Inside groove type





### Metric \_\_\_\_\_ Digital model

Range	Order No.	Accuracy	Remarks	Mass (g)
10 - 200mm	573-642	±0.05mm	Knife-edge type, Measurable min. hole diameter: ø10mm	227
10 - 160mm	573-645	±0.05mm	Inside groove type, Measurable min. hole diameter: ø10mm	147
20 - 170mm	573-646	±0.03mm	Point jaw type, Measurable min. hole diameter: ø20mm	157

Inch/Metric \_\_\_\_\_ Digital model

Range	Order No.	Accuracy	Remarks	Mass (g)
.4" - 8" / 10-200mm	573-742	±.002"	Knife-edge type, Measurable min. hole diameter: ø.4"	227
.4" - 6" / 10-150mm	573-745	±.002"	Inside groove type, Measurable min. hole diameter: ø.4"	147
8" - 6" / 20-150mm	573-746	+ 0015"	Point jaw type. Measurable min, hole diameter: ø 8"	157

#### Metric

Range	Order No.	Accuracy	Remarks	Mass (g)
10 - 200mm	536-142	±0.12mm	Knife-edge type, Measurable min. hole diameter: ø10mm	210
10 - 150mm	536-145	±0.05mm	Inside groove type, Measurable min. hole diameter: ø10mm	130
20 - 150mm	536-146	±0.05mm	Point jaw type, Measurable min. hole diameter: ø20mm	140
30 - 300mm	536-147	±0.08mm	Point jaw type, Measurable min. hole diameter: ø30mm	370
70 - 450mm	536-148	±0.10mm	Point jaw type, Measurable min. hole diameter: ø70mm	1,250
70 - 600mm	536-149	±0.12mm	Point jaw type, Measurable min. hole diameter: ø70mm	1,430

#### **Technical Data**

Accuracy: Refer to the list of specifications. Resolution\*: .0005"/0.01mm / 0.01mm

Graduation\*\*: 0.05mm Display\*: LCD

Length standard\*: ABSOLUTE electrostatic capacitance type

linear encoder

Max. response speed\*: Unlimited

Battery!: SR44 (1 pc.), 938882
Battery life\*: Approx. 3.5 years under normal use
\*Digital models \*\*Analog models

#### **Function of Digital Model**

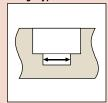
Origin-set, Zero-setting, Power On/Off, Data output, inch/mm conversion (on inch/metric models only)

Alarm: Low voltage, Counting value composition error

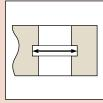
#### **Optional Accessories for Digital Model**

**05CZA624**: SPC cable with data switch (40" / 1m) **05CZA625**: SPC cable with data switch (80" / 2m)

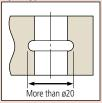
#### Knife-edge type

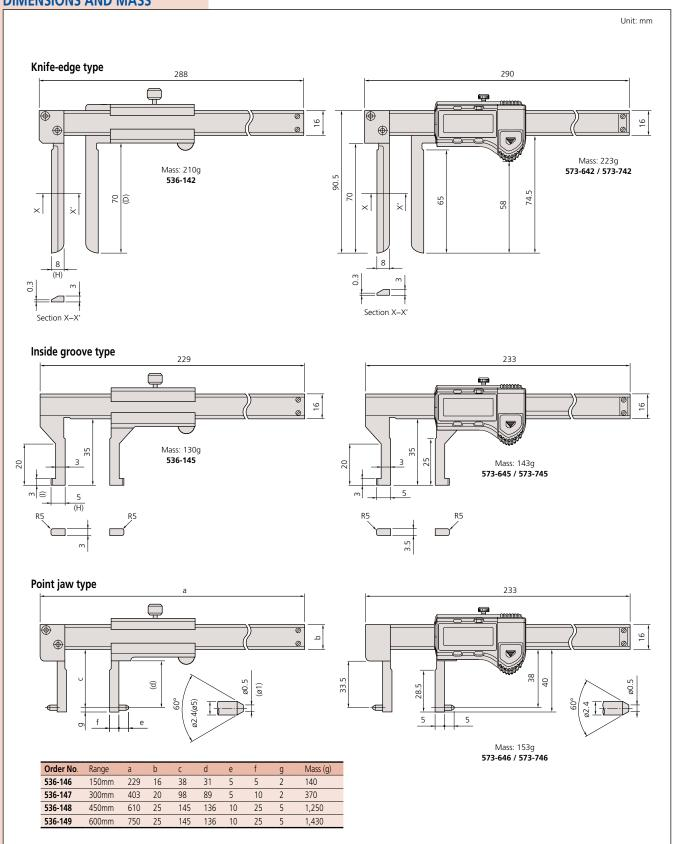


#### Inside groove type



#### Point jaw type






## **MyCAL-Lite**

### **SERIES 700** — Digital Caliper for DIY

#### **FEATURES**

- The "MyCAL-Lite" is an ideal measuring tool for DIY.
- The LCD screen allows error-free readout of measurements.
- With depth measuring bar.

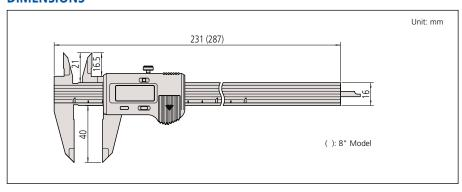


#### **SPECIFICATIONS**

#### Inch/Metric

Range	Order No.	Accuracy	Mass (g)
0 - 6" / 0 - 150mm	700-113-10	±.005" / ±0.2mm	150
0 - 8" / 0 - 200mm	700-123-10	±.005" / ±0.2mm	170

#### **DIMENSIONS**



#### **Technical Data**

Accuracy: Refer to the list of specifications. Resolution: .001" / 0.1mm

Display: LCD Length standard: Electrostatic capacitance type linear encoder

Max. response speed: 1800mm/s
Battery: SR44 (1 pc.), **938882**Battery life\*: Approx. 2 years under normal use

#### **Function**

Zero-setting, Power on/off inch/mm conversion

Low voltage, Counting value composition error Alarm:

### **Center Line Gage**

**Optional Accessories for Caliper** 

#### **FEATURES**

Pairs of conical probes are specially designed for Digimatic, Dial and Vernier calipers to quickly measure centerline distances.





#### 050018

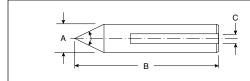
Application for 12" Vernier, Dial and Digimatic Calipers requiring dimensions over .5".

#### **SPECIFICATIONS**

Center Line Gage

Order No.	Description
050001	For 4, 6 and 8" Calipers
050018	For 12" Calipers

#### **DIMENSIONS**



	Α	В	С
050001	.375"	2.187"	.141"
050018	.500"	2.75"	.154"

### **Depth Base Attachment**

**Optional Accessories for Caliper** 

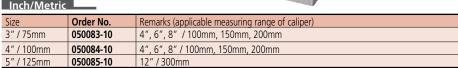
#### **FEATURES**


• For 4", 6", 8", 12" / 100mm, 150mm, 200mm, 300mm, vernier, dial and digital calipers which have a depth measuring bar.

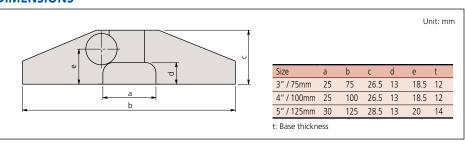
• Finely grounded base surface and secure locking clamp.

050084-10







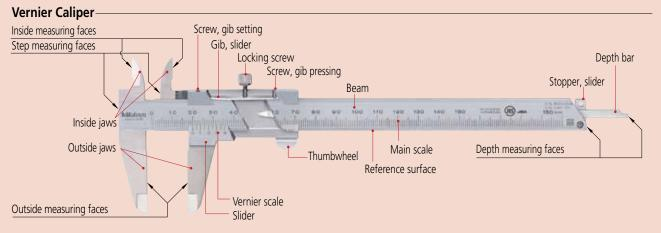




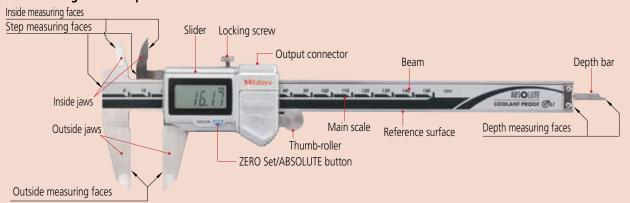
# Quick Guide to Precision Measuring Instruments



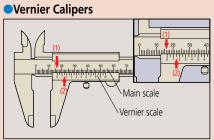
#### Nomenclature



#### **Absolute Digimatic Caliper**

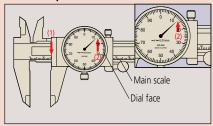


#### How to Read the Scale



Graduation	0.05mm	
(1) Main scale	16	mm
(2) Vernier	0.15	mm

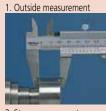
#### Dial Calipers





Graduation	0.01mm	
(1) Main scale	16	mm
(2) Dial face	0.13	mm
Reading	16.13	mm

Note) Above left, 0.15 mm (2) is read at the position where a main scale graduation line corresponds with a vernier graduation line.

#### Measurement examples







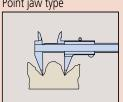


#### Special Purpose Caliper Applications

16.15 mm

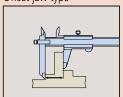
Point jaw type

Reading



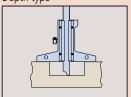
For uneven surface measurement

Offset jaw type



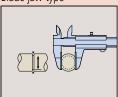
For stepped feature measurement

Depth type



For depth measurement

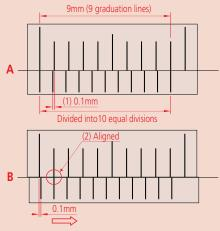
#### Blade jaw type



For diameter of narrow groove measurement

#### Vernier scale

This is a short auxiliary scale that enables accurate interpolation between the divisions of a longer scale without using mechanical magnification. The principle of operation is that each vernier scale division is slightly smaller than a main scale division, so that successive vernier graduations successively coincide with main scale graduations as one is moved relative to the other. Specifically, n divisions on a vernier scale are the same length as n-1 divisions on the main scale it works with, and n defines the division (or interpolation) ratio. Although n may be any number, in practice it is typically 10, 20, 25, etc., so that the division is a useful decimal fraction. The example below is for n = 10. The main scale is graduated in mm, and so the vernier scale is 9mm (10 divisions) long, the same as 9mm (9 divisions) on the main scale. This produces a difference in length of 0.1mm (1) as shown in figure A (the 1st vernier graduation is aligned with the first main scale graduation). If the vernier scale is slid 0.1mm to the right as shown in figure B, the 2nd graduation line on the vernier scale moves into alignment with the 2nd line on the main scale (2), and so enables easy reading of the 0.1mm displacement.



Some early calipers divided 19 divisions on the main scale by 20 vernier divisions to provide 0.05mm resolution. However, the closely spaced lines proved difficult to read and so, since the 1970s, a long vernier scale that uses 39 main scale divisions to spread the lines is generally used instead, as shown below.

#### • 19mm Vernier scale



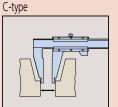
Scale reading 1.45mm

#### 39mm vernier scale (long vernier scale)

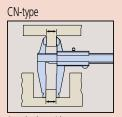


Scale reading 30.35mm

Calipers were made that gave an even finer resolution of 0.02mm. These required a 49-division vernier scale dividing 50 main scale divisions. However, they were difficult to read and are now hard to find since Digital calipers with an easily read display and resolution of 0.01mm appeared.



Standard outside measurement Inside measurement of a stepped hole Measurement of a stepped part

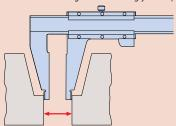


Standard outside measurement Measurement of a stepped hole Measurement of a stepped part

#### About Long Calipers

Steel rules are commonly used to roughly measure large workpieces but if a little more accuracy is needed then a long caliper is suitable for the job. A long caliper is very convenient for its user friendliness but does require some care in use. In the first place it is important to realize there is no relationship between resolution and accuracy. For details, refer to the values in our catalog. Resolution is constant whereas the accuracy obtainable varies dramatically according to how the caliper is used.

The measuring method with this instrument is a concern since distortion of the main beam causes a large amount of the measurement error, so accuracy will vary greatly depending on the method used for supporting the caliper at the time. Also, be careful not to use too much measuring force when using the outside measuring faces as they are furthest away from the main beam so errors will be at a maximum here. This precaution is also necessary when using the tips of the outside measuring faces of a long-jaw caliper.



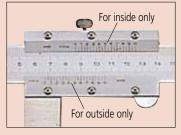
#### Small hole measurement with an M-type caliper


A structural error d occurs when you measure the internal diameter of a small hole.

 $\varnothing$ D: True internal diameter  $\varnothing$ d: Measured diameter  $t_1$ ,  $t_2$ : Thickness of the inside jaw  $t_3$ : C: Distance between the inside jaws  $t_4$ :  $t_4$ :  $t_4$ :  $t_5$ :  $t_6$ :  $t_6$ :  $t_6$ :  $t_7$ :  $t_8$ :  $t_$ 

#### Inside Measurement with a CM-type Caliper

Because the inside measuring faces of a CM-type caliper are at the tips of the jaws the measuring face parallelism is heavily affected by measuring force, and this becomes a large factor in the measurement accuracy attainable. In contrast to an M-type caliper, a CM-type caliper cannot measure a very small hole diameter because it is limited to the size of the stepped jaws, although normally this is no inconvenience as it would be unusual to have to measure a very small hole with this type of caliper. Of course, the radius of curvature on the inside measuring faces is always small enough to allow correct hole diameter measurements right down to the lowest limit (jaw closure). Mitutoyo CM-type calipers are provided with an extra scale on the slider for inside measurements so they can be read directly without the need for calculation, just as for an outside measurement. This useful feature eliminates the possibility of error that occurs when having to add the inside-jaw-thickness correction on a single-scale caliper.



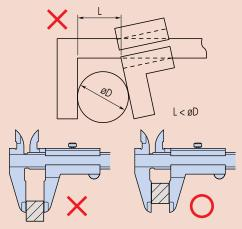




#### General notes on use of caliper

#### 1. Potential causes of error

A variety of factors can cause errors when measuring with a caliper. Major factors include parallax effects, excessive measuring force due to the fact that a caliper does not conform to Abbe's Principle, differential thermal expansion due to a temperature difference between the caliper and workpiece, and the effect of the thickness of the knife-edge jaws and the clearance between these jaws during measurement of the diameter of a small hole. Although there are also other error factors such as graduation accuracy, reference edge straightness, main scale flatness on the main blade, and squareness of the jaws, these factors are included within the instrumental error tolerances. Therefore, these factors do not cause problems as long as the caliper satisfies the instrumental error tolerances. Handling notes have been added to the JIS so that consumers can appreciate the error factors caused by the structure of the caliper before use. These notes relate to the measuring force and stipulate that "as the caliper does not have a constant-force device, you must measure a workpiece with an appropriate even measuring force. Take extra care when you measure it with the root or tip of the jaw because a large error could occur in such cases."



#### 2. Inside measurement

Insert the inside jaw as deeply as possible before measurement. Read the maximum indicated value during inside measurement. Read the minimum indicated value during groove width measurement.

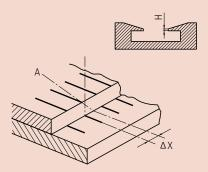
#### 3. Depth measurement

Read the minimum indicated value during depth measurement.

#### 4. Parallax error when reading the scales

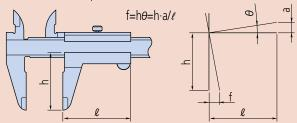
Look straight at the vernier graduation line when checking the alignment of vernier graduation lines to the main scale graduation lines.

If you look at a vernier graduation line from an oblique direction (A), the apparent alignment position is distorted by  $\Delta X$  as shown in the figure below due to a parallax effect caused by the step height (H) between the planes of the vernier graduations and the main scale graduations, resulting in a reading error of the measured value. To avoid this error, the JIS stipulates that the step height should be no more than 0.3 mm.



#### 5. Moving Jaw Tilt Error

If the moving jaw becomes tilted out of parallel with the fixed jaw, either through excessive force being used on the slider or lack of straightness in the reference edge of the beam, a measurement error will occur as shown in the figure. This error may be substantial due to the fact that a caliper does not conform to Abbe's Principle.



Example: Assume that the error slope of the jaws due to tilt of the slider is 0.01mm in 50mm and the outside measuring jaws are 40mm deep, then the error (at the jaw tip) is calculated as (40/50)x0.01mm = 0.008mm.

If the guide face is worn then an error may be present even using the correct measuring force.

#### 6. Relationship between measurement and temperature

The main scale of a caliper is engraved (or mounted on) stainless steel, and although the linear thermal expansion coefficient is equal to that of the most common workpiece material, steel, i.e.  $(10.2 \pm 1) \times 10^6$  / K, note that other workpiece materials, the room temperature and the workpiece temperature may affect measurement accuracy.

#### 7. Handling

Caliper jaws are sharp, and therefore the instrument must be handled with care to avoid personal injury.

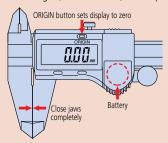
Avoid damaging the scale of a digital caliper and do not engrave an identification number or other information on it with an electric marker pen. Avoid damaging a caliper by subjecting it to impact with hard objects or by dropping it on a bench or the floor.

#### 8. Maintenance of beam sliding surfaces and measuring faces

Wipe away dust and dirt from the sliding surfaces and measuring faces with a dry soft cloth before using the caliper.

#### 9. Checking and setting the origin before use

Clean the measuring surfaces by gripping a sheet of clean paper between the outside jaws and then slowly pulling it out. Close the jaws and ensure that the vernier scale (or display) reads zero before using the caliper. When using a Digimatic caliper, reset the origin (ORIGIN button) after replacing the battery.



#### 10. Handling after use

After using the caliper, completely wipe off any water and oil. Then, lightly apply anti-corrosion oil and let it dry before storage.

Wipe off water from a waterproof caliper as well because it may also rust.

#### 11. Notes on storage

Avoid direct sunlight, high temperatures, low temperatures, and high humidity during storage.

If a digital caliper will not be used for more than three months, remove the battery before storage.

Do not leave the jaws of a caliper completely closed during storage.



#### **Technical Data**

Accuracy: Refer to the list of specifications.

Resolution: 0.01+0.005mm or 0.0005"(0.01mm) [0.0002"(0.005mm) switchable]

Display: LCD, 7-digits, character height 11mm

Max. response speed: 500mm/s Battery: SR44 (1 pc.), **938882** 

Battery life: Approx. 2000 hours under normal use

#### **Function**

Zero-setting, ABS/INC switching, Two presets, Probe tip diameter compensation, -/+ switching, Power ON/OFF, Data hold, Data output,

inch/mm conversion (on inch/metric models only)

Alarm: Low voltage, Counting value composition error

#### **Standard Scriber Provided**

Metric models: Carbide-tipped scriber (905200) and scriber clamp (05GZA033)

Inch/Metric models: Carbide-tipped scriber (905201) and

scriber clamp (901385)

#### **Optional Accessories**

905338: SPC cable (40" / 1m) 905409: SPC cable (80" / 2m) SPC cable (L-shape, 40" / 1m) 905691: 905692: SPC cable (L-shape, 80" / 2m) 192-007: Bi-directional touch-signal probe (metric) Bi-directional touch-signal probe (inch) 192-008: 953638: Holding bar for test indicator (length: 50mm) 900209: Holding bar for test indicator (length: 100mm) 953639: Holding bar for test indicator (length: 2") Holding bar for test indicator (length: 4") 900306: 900321: Swivel clamp used with holding bar (metric) 900322: Swivel clamp used with holding bar (inch)



Shown with optional touch-signal probe



## **Digimatic Height Gage**

SERIES 192 — Multi-Function Type with SPC Data Output

#### **FEATURES**

- Highly versatile multi-function type.
- Carbide-tipped long scriber is provided.
- Rigid construction ensures repeatable measurement.
- Switchable resolution.
- Coarse/fine feed switching.

- Bi-directional touch-signal probe is an optional accessory. It can quickly and accurately measure steps, inside width, and outside width.
- With SPC data output.
- Two preset reference height.

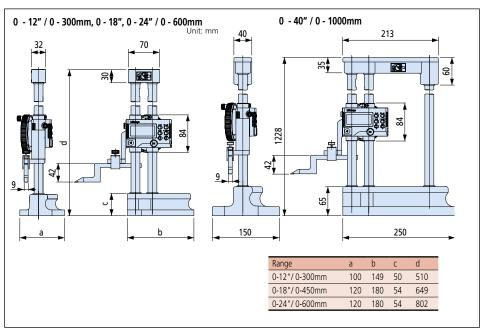


## **SPECIFICATIONS**

Inch/Metric ——					
Range	Order No.	Accuracy	Resolution	Mass (kg)	
0-12"/0-300mm	192-670-10	±001"	.0005"(0.01mm) [.0002"(0.005mm) Switchable)]	5.7	
0-18"/0-450mm	192-671-10	±0015"	.0005"(0.01mm) [.0002"(0.005mm) Switchable)]	7.5	
0-24"/0-600mm	192-672-10	±0015"	.0005"(0.01mm) [.0002"(0.005mm) Switchable)]	8.3	
0-40"/0-1000mm	192-673-10	±0025"	.0005"(0.01mm) [.0002"(0.005mm) Switchable)]	15.7	

Metric					
Range	Order No.	Accuracy	Resolution	Mass (kg)	
0-300mm	192-663-10	±0.02mm	Switchable between 0.01mm and 0.005mm	5.7	
0-600mm	192-664-10		Switchable between 0.01mm and 0.005mm	8.3	
0-1000mm	192-665-10	±0.06mm	Switchable between 0.01mm	15.7	

192-670-10



## **Digimatic Height Gage**

**SERIES 192 — Standard Type with SPC Data Output** 

#### **FEATURES**

- Easy-to-use standard type.
- Carbide-tipped scriber is provided.
- Double-column structure ensures high measuring accuracy.
- Coarse/fine feed switching.
- Switchable resolution
- Two preset reference height



### **SPECIFICATIONS**

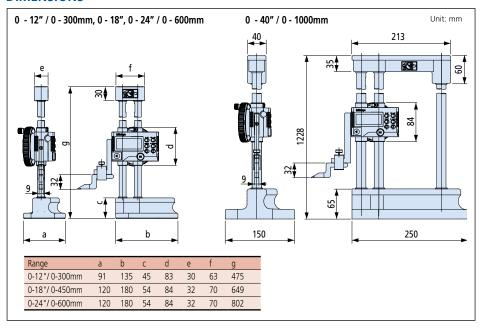
Inc	la //I	VIA:	VIC.
шч	шили	WIE.	9110

Range	Order No.	Accuracy	Resolution	Mass (kg)
0-12"/0-300mm	192-630-10	±001"	.0005"(0.01mm) [.0002"(0.005mm) Switchable)]	4.7
0-18"/0-450mm	192-631-10	±002"	.0005"(0.01mm) [.0002"(0.005mm) Switchable)]	7.5
0-24"/0-600mm	192-632-10	±002"		8.3
0-40"/0-1000mm	192-633-10	±003"	.0005"(0.01mm) [.0002"(0.005mm) Switchable)]	15.7

#### Metric

Range	Order No.	Accuracy	Resolution	Mass (kg)
0-300mm	192-613-10	±0.02mm	Switchable between 0.01mm and 0.005mm	4.7
0-600mm	192-614-10	±0.05mm	Switchable between 0.01mm and 0.005mm	8.3
0-1000mm	192-615-10	±0.07mm	Switchable between 0.01mm and 0.005mm	15.7

#### **DIMENSIONS**





#### **Technical Data**

Accuracy: Refer to the list of specifications. .0005"(0.01mm) [.0002"(0.005mm)] Resolution: or 0.01mm and 0.005mm Display: LCD, 7-digit, character height 11mm Max. response speed: 500mm/s Battery: SR44 (1 pc.), **938882** 

Battery life: Approx. 2000 hours under normal use

Zero-setting, ABS/INC switching, Two presets, Probe tip diameter compensation, -/+ switching, Power ON/OFF, Data hold, With Output,

inch/mm conversion (on inch/metric models only)

Low voltage, Counting value composition error Alarm:

### **Standard Scriber Provided**

Carbide-tipped scriber (07GZA000) and Metric models:

scriber clamp (05GZA033)

Inch/Metric models: Carbide-tipped scriber (900258) and

scriber clamp (901385)

### **Optional Accessories**

953638: 900209: Holding bar for test indicator (length: 50mm) Holding bar for test indicator (length: 100mm) 953639: Holding bar for test indicator (length: 2") Swivel clamp used with holding bar (metric) Swivel clamp used with holding bar (metric) Swivel clamp used with holding bar (inch) 900306: 900321: 900322:

SPC cable (CD type) 1m SPC cable (CD type) 2m 905338: 905409:

905691: CD/Connecting cable L-Type 1m RIG 905692: CD/Connecting cable L-Type 2m RIG

#### **Technical Data**

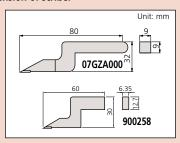
Dial reading: 0.01mm or .001"

#### **Standard Scriber Provided**

Metric models: Carbide-tipped scriber (07GZA000) and scriber clamp (05GZA033)

Inch/Metric models: Carbide-tipped scriber (900258) and scriber clamp (901385)

#### Dimension of scriber



## **Optional Accessories**

953638: Holding bar for test indicator (length: 50mm)
900209: Holding bar for test indicator (length: 100mm)
953639: Holding bar for test indicator (length: 2")
900306: Holding bar for test indicator (length: 4")
900321: Swivel clamp used with holding bar (metric)
900322: Swivel clamp used with holding bar (inch)



Comfortable grip base



Easy and secure clamping



Easy and error free reading

## **Dial Height Gage**

## **SERIES 192** — with Digital Counter

#### **FEATURES**

- Easy and error-free reading with both up and down digital counters as well as a dial.
- Provided with a feed wheel for easy coarse feeding.
- Carbide-tipped scriber is provided.
- The counters and dial can be re-zeroed at any scriber position.

### **SPECIFICATIONS**

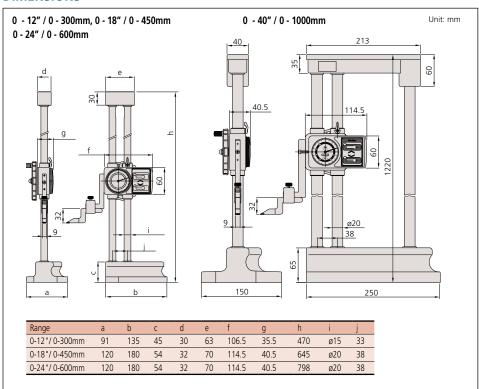
TV		
- 100		
- 10	(a)	a ( on

Range	Order No.	Accuracy	Graduation	Mass (kg)
0 - 300mm	192-130	±0.03mm	0.01mm	4.2
0 - 450mm	192-131	±0.05mm	0.01mm	9.2
0 - 600mm	192-132	±0.05mm	0.01mm	9.8
0 - 1000mm	192-133	±0.07mm	0.01mm	17.0

_	c	

Range	Order No.	Accuracy	Graduation	Mass (kg)
0 - 12"	192-150	±.0015"	.001"	4.2
0 - 18"	192-151	±.002"	.001"	9.2
0 - 24"	192-152	±.002"	.001"	9.8
0 - 40"	192-153	±.003"	.001"	17.0







## **ABSOLUTE Digimatic Height Gage**

**SERIES 570** — with ABSOLUTE Linear Encoder

### **FEATURES**

- Built in ABSOLUTE linear encoder This encoder eliminates the necessity of setting the reference point at every poweron. It has improved reliability because no over-speed error will occur.
- Fine-adjustment carriage to feed the slider
- Carbide-tipped scriber is provided.
- With SPC data output.



### **SPECIFICATIONS**

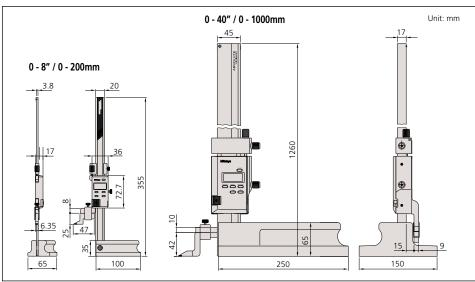
#### Metric

Range	Order No.	Accuracy	Resolution	Mass (kg)
0 - 200mm	570-227	±0.03mm	0.01mm	1.4
0 - 1000mm	570-230	±0.07mm	0.01mm	16.8

#### Inch/Metric

Range	Order No.	Accuracy	Resolution	Mass(kg)
0 - 8" / 0 - 200mm	570-244	±.001"	.0005" / 0.01mm	1.4
0 - 40" / 0 - 1000mm	570-248	±.003"	.0005" / 0.01mm	16.8

### **DIMENSIONS**







#### **Technical Data**

Refer to the list of specifications. Accuracy: Resolution: .0005"/ 0.01mm or 0.01mm

LCD, 6-digit Display:

Length standard: ABSOLUTE electrostatic capacitance type

linear encoder

Max. response speed: Un limited SR44 (1 pc.), 938882 Battery:

Battery life: Approx. 5000 hours under normal use

Origin setting, ABS/INC switching, Presetting, -/+ switching, Data hold, Data output,

inch/mm conversion (on inch/metric models only)

Low voltage, Counting value composition error Alarm:

#### **Standard Scriber Provided**

Metric models:

Carbide-tipped scriber (900173/905200\*) and scriber clamp

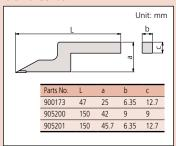
(901338/05GZA033\*) . \*0 - 1000mm model

Inch/Metric models: Carbide-tipped scriber

(900173/905201\*) and scriber clamp (901338/901385\*)

\*0 - 40" model

#### Dimension of scriber



#### **Optional Accessories**

905338: SPC cable (40" / 1m) 905409: SPC cable (80" / 2m)

Holding bar for test indicator (length: 50mm) Holding bar for test indicator (length: 2") 953638: 953639: 902053: Swivel clamp used with holding bar (metric) 900322: Swivel clamp used with holding bar (inch)





#### **Technical Data**

Accuracy: Refer to the list of specifications. Resolution: .0005"/0.01mm or 0.01mm

Display: LCD, 6-digit

Length standard: ABSOLUTE electrostatic capacitance type

linear encoder

Max. response speed: Un limited Battery: SR44 (1 pc.), **938882** 

Battery life: Approx. 20000 hours under normal use

#### **Function**

Origin setting, ABS/INC switching, Power ON/OFF, Data hold,

Data output,

inch/mm conversion (on inch/metric models only)

Alarm: Low voltage, Counting value composition error

#### **Standard Scriber Provided**

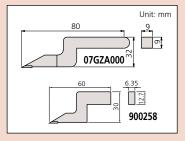
Metric models: Carbide-tipped scriber (07GZA000),

scriber clamp (05GZA033)

Inch/Metric models: Carbide-tipped scriber (900258), scriber

clamp (901385)

#### **Dimension of scriber**



## **Optional Accessories**

**905338**: SPC cable (40" / 1m) SPC cable (80" / 2m)

953638: Holding bar for test indicator (length: 50mm)
953639: Holding bar for test indicator (length: 2")
902053: Swivel clamp used with holding bar (metric)
900322: Swivel clamp used with holding bar (inch)



Large smooth slider feed wheel



Large clamp lever



Comfortable grip base

# **ABSOLUTE Digimatic Height Gage**

SERIES 570 — with ABSOLUTE Linear Encoder

## **FEATURES**

Built in ABSOLUTE linear encoder
 This encoder eliminates the necessity of setting the reference point at every power-on. It has improved reliability because no over-speed error will occur.

• Rigid column structure ensures high measuring accuracy.

With large smooth slider feed wheel.Carbide-tipped scriber is provided.

• With SPC data output.





#### **SPECIFICATIONS**

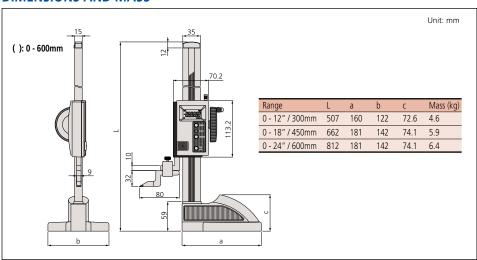
#### Metric

Range	Order No.	Accuracy	Resolution
0 - 300mm	570-302	±0.03mm	0.01mm
0 - 600mm	570-304	±0.05mm	0.01mm

### Inch/Metric

Range	Order No.	Accuracy	Resolution
0 - 12" / 0 - 300mm	570-312	±.0015"	.0005" / 0.01mm
0 - 18" / 0 - 450mm	570-313	±.002"	.0005" / 0.01mm
0 - 24" / 0 - 600mm	570-314	±.002"	.0005" / 0.01mm

### **DIMENSIONS AND MASS**





## **Vernier Height Gage**

## SERIES 514 — Standard Height Gage with Adjustable Main Scale

### **FEATURES**

• Zero reference point can be adjusted.

• Stain chrome finished scales for glare-free reading.

• Extra-large base for rigidity.

Optional magnifier for easier reading

• Carbide-tipped scriber is provided.



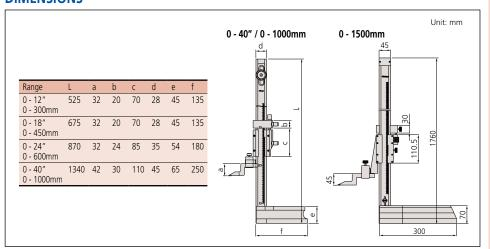
## **SPECIFICATIONS**

#### Metric

Range	Order No.	Accuracy	Graduation	Mass (kg)
0 - 300mm	514-102	±0.04mm	0.02mm	3.1
0 - 450mm	514-104	±0.05mm	0.02mm	3.4
0 - 600mm	514-106	±0.05mm	0.02mm	7.4
0 - 1000mm	514-108	±0.07mm	0.02mm	20.0
0 - 1500mm	514-170	±0.18mm	0.02mm	26.0

Range	Order No.	Accuracy	Graduation	Mass (kg)
0 - 12" / 0 - 300mm	514-103	±.002"	.001" / 0.02mm	3.1
0 - 18" / 0 - 450mm	514-105	±.002"	.001" / 0.02mm	3.4
0 - 24" / 0 - 600mm	514-107	±.002"	.001" / 0.02mm	7.4
0 - 40" / 0 - 1000mm	514-109	±.003"	.001" / 0.02mm	20.0

## **DIMENSIONS**



### **Technical Data**

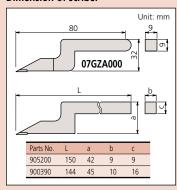
Main scale adjustment: 15mm or 25mm Slider fine feed: 4mm, 6mm, 7mm or 20mm

#### **Standard Scriber Provided**

Up to 600mm: Carbide-tipped scriber (07GZA000) and scriber clamp (05GZA033)

- 0 1000mm: Carbide-tipped scriber (905200) and scriber clamp (05GZA033)
- 0 1500mm: Carbide-tipped scriber (900390) and scriber clamp (905008)

#### Dimension of scriber



## **Optional Accessories**

902053:

07GZA003: Magnifier for 300, 450mm, 600mm models **07GZA015**: Magnifier for 1000mm and 1500mm models **953638**: Holding bar for test indicator (length: 50mm) Swivel clamp used with holding bar









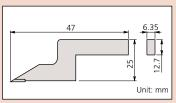
## **Vernier Height Gage**

**SERIES 506** — Light Weight Height Gage

#### **Standard Scriber Provided**


Carbide-tipped scriber (900173) and scriber clamp (901338)

#### **Dimension of scriber**



#### **Optional Accessories**

953639: Holding bar for test indicator (length: 2" / 50mm) 900322: Swivel clamp used with holding bar



## **FEATURES**

- The Light Weight Height Gage is designed for scribing from a vertical base or for small parts.
- Stain chrome finished scales for glare-free reading.
- Beam and slider are made of stainless steel.
- Carbide-tipped scriber is provided.

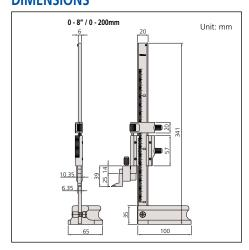


## **SPECIFICATIONS**

Range	Order No.	Accuracy	Graduation	Mass (kg)
0 - 200mm	506-207	±0.03mm	0.02mm	1.4

Inch/Metric Inch model with inch/metric double scale

Range	Order No.	Accuracy	Graduation	Mass (kg)
0 - 8" / 0 - 200mm	506-208	±.001"	.001" / 0.02mm	1.4



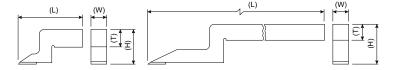


## **Carbide-Tipped Scriber**

## **Optional Accessory for Height Gage**

### **FEATURES**

• Use the appropriate scriber and clamp for each height gage.



#### **DIMENSIONS**

### Metric

Scriber	Scriber Clamp Order No. Order No.	Scriber Dimensions (mm)			
Order No.		Length	Height	Width	Thickness
900167	05GZA033	143	23	9	9
07GZA000	07GZA002	80	32	9	9
905200	05GZA033	150	42	9	9
900390	905008	144	45	10	16

			-	
_	-	-	15	
_	ш	l ei	ш	

Scriber	Clamp	Scriber Dimensions (inch)			
Order No.	Order No.	Length	Height	Width	Thickness
900258	901385	2.4	1.2	.25	.5
905201	901385	5.9	1.77	.25	.5
900172	901385	5.3	1.0	.25	.5
900173	901338	1.9	1.0	.25	.5

## **Optional Accessories**

## **Optional Accessories for Height Gage**



### **Center Master**

- Allows quick measurement of center-tocenter distance between holes.
- Measurable hole diameters: .040" to 1.50" / ø1 ø38mm.

## **SPECIFICATIONS**

Order No.	Remarks
951144	With metric type holding bar (9x9mm cross-section)
900581	With Inch type holding bar (.25x.5" cross-section)





## **Depth Gage Attachment**

- Attached to a height gage to measure groove and hole depth.
- Minimum hole diameter: 5.5mm
- Maximum distance from the bottom of the holding bar to the contact point:
   2.95" (inch type), 80mm (metric type)
- Uses standard dial indicator points

### **SPECIFICATIONS**

Order No.	Remarks
900764	With metric type holding bar (9x9mm cross-section)
900878	With Inch type holding bar (.25x.5" cross-section)



### **Contact Sensor**

• The contact sensor eliminates errors caused by jacking-up the height gage while taking measurements. When the scriber of a height gage touches a conductive workpiece, an indicator will light up to indicate that measurement can be taken, which will result in consistent height measurement.

### **SPECIFICATIONS**

	Order No.	
	900872	Battery (2pcs. SR44, required) is not included



### **Technical Data**

Block pitch accuracy: ±0.005mm for range up to 300mm

±.0002" for range up to 12 "

±0.007mm for range up to 600mm Parallelism of blocks: 0.002mm for range up to 300mm 0.004mm for range up to 600mm

#### **Optional Accessories**

**602162**: Wooden case for 300mm model **602164**: Wooden case for 600mm model



Used for caliper



Used for height gage

## **CERA Caliper Checker**

## **SERIES 515**

## **FEATURES**

- The CERA Caliper Checker is designed to inspect vernier, dial and Digimatic calipers. It is comprised of permanently wrung, high-grade CERA gage blocks in a protective casting.
- The CERA Caliper Checker also stands perpendicular to a surface for height gage inspection.

• The zirconia based ceramic CERA measuring blocks are corrosion resistant and dimensionally stable.



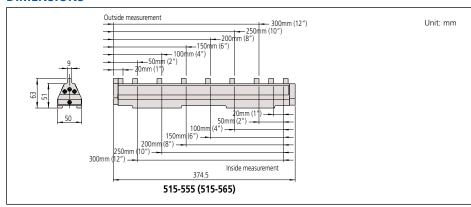
#### **SPECIFICATIONS**

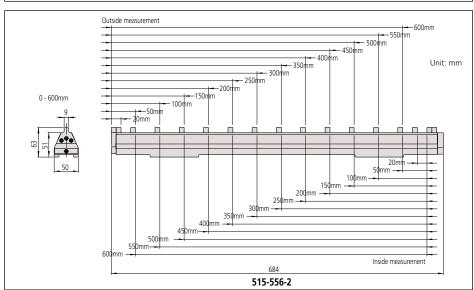
#### Metric

Range	Order No.	Remarks (length to check)	Mass (kg)
0 - 300mm	515-555	Outside measurement: 20, 50, 100, 150, 200, 250, 300mm Inside measurement: 20, 50, 100, 150, 200, 250, 300mm	4.0
0 - 600mm	515-556-2	Outside, Inside measurement: 20, 50, 100, 150, 200, 250, 300, 350, 400, 450, 500, 550, 600mm	8.5

#### Inch

Range	Order No.	Remarks (length to check)	Mass (kg)
0 - 12"	515-565	Outside measurement: 1", 2", 4", 6", 8", 10", 12" Inside measurement: 1", 2", 4", 6", 8", 10", 12"	4.0







## **Linear Height LH-600E**

## **SERIES 518 — High Performance 2D Measurement System**

### **FEATURES**

- Excellent accuracy of (1.1+0.6L/600)µm with 0.1µm/0.5µm resolution/repeatability.
- Perpendicularity (frontal) of 5µm and straightness of 4µm are guaranteed.
- Pneumatic full/semi-floating system allows adjustment of air-cushion height.
- Basic statistical functions are provided and, additionally, RS-232C / USB data output provides the option of evaluating measurement data externally with SPC software on a PC.
- One-key operation for running a semi-automatic measurement.
- Data entry from a Digimatic tool.



Slider stroke:

Resolution:

(switchable)

Display:

Accuracy at 20°C:

Floating method:



with power grip







### **SPECIFICATIONS**

	- 75		
Incl	٦/N	Λat	ric

Order No.		518-351A-21	<b>518-352A-21</b> w/power grip	
Model		LH-600E	LH-600EG	
Measuring Rar	nge (stroke)	0-38" (24") / 0-9	72mm(600mm)	
Resolution (sel	lectable)	.000001"/.00001	"/.0001"/.001"/	
		0.0001mm/0.001mi	m/0.01mm/0.1mm	
Accuracy	Measuring accuracy	.000043 + (.000024 x L*/24	l)" / (1.1 + 0.6L**/600)µm	
at 20°C	Repeatability (2s)	Plane: .000015"/0.4µm	Bore: .000035"/0.9µm	
	Perpendicularity	.0002"	/5µm	
	Straightness	.0002"	/4μm	
Drive Method		Motor Drive (5, 10, 15, 20, 25,	30, 40mm/s=7 steps) / manual	
Measuring For	rce	11	l	
Balancing Met	:hod	Counter	balance	
Main Unit Floa	ating Method	Full/semi-floa	ting with air	
Air Source		Built-in air compressor		
LCD		TFT LCD (color)		
Language for Display		English/German/French/Spanish/Italian/Japanese		
Number of Pro	<del></del>	50 (max.)		
Number of Da	tas	60,000 (max.) 1 program 30,000 (Max.)		
Power Supply		AC Adapter/Battery (Ni-MH)		
Power Consun	•	43\	* *	
Operation Tim		Approx.		
Standard Acce	essories	ø5 Eccentric prol		
		Probe diameter calibration block (12AAA715)		
		Battery (12AAF712)		
		AC adapter (357651), Power Cable (02ZAA010)		
		Clear Cover ( <b>223587</b> )		
		Conveying han	dle ( <b>510434</b> )	
Mass		24kg	24.5kg	

L\*=Measuring length (inch) L\*\*=Measuring length (mm)



24" / 600mm

compressor TFT LCD (color)


.000001" / .00001" / .0001" / .001" or 0.0001 / 0.001 / 0.01 / 0.1mm /

0.0001 / 0.001 / 0.01 / 0.1mm

Refer to the list of specifications.

Full / semi-floating with built-in air





5.7" color LCD display



## Optional probes and calibration blocks

## **Optional Accessories**

**12AAF712:** Battery pack

 12AAF675:
 Large capacity battery pack


 12AAA797
 Thermal printer (120V)

 12AAA802
 Thermal printing paper (10pcs.)

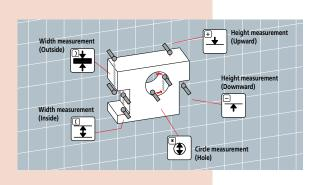
 12AAA804
 Cable for page printer\*\* (2m)

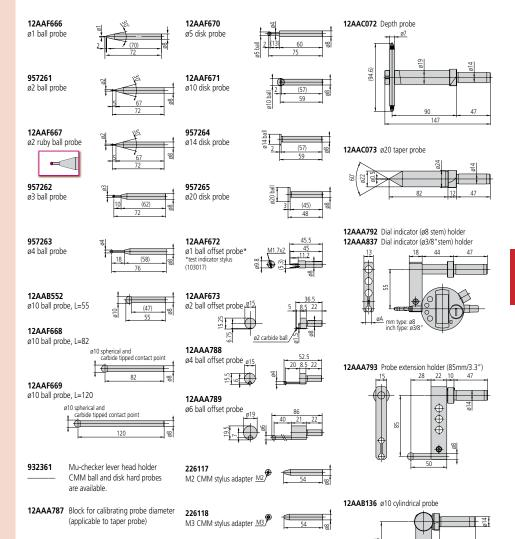
 12AAA807
 RS-232C cable (80" / 2m)

 12AAA808
 RS-232C cable (160" / 4m)

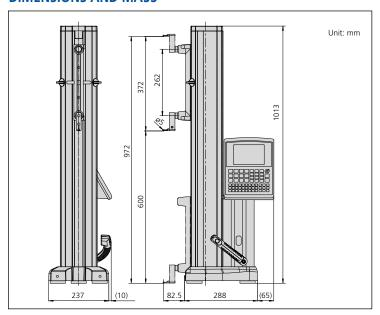








### **DIMENSIONS AND MASS**



## **QM-Height**

## SERIES 518 — High Precision ABSOLUTE Digital Height Gage

#### **FEATURES**

- Newly developed high accuracy and high resolution ABSOLUTE linear encoder for position detection.
- Easy reference icon keys.
- Possible to measure inside/outside diameter via unique process (detect the circle apex and process by tracing measurement).
- Various types of optional probes are available.
- Large size LCD with back light.
- GO/±NG judgment is performed by setting the upper and lower tolerances.
   If a judgment result is out of tolerance, the display backlighting changes from green to red, so tolerance judgment can be made at a glance.
- Slider elevation knob (for travel) / wheel (for measurement).
- With SPC and USB output.



64PKA130A





#### **Technical Data**

Accuracy at 20°C:

Measuring range\*: 0 - 18.3" or 0 - 28.1" 0 - 465mm or 0 - 715mm Slider stroke: 14" / 350mm or 24" / 600mm Resolution: .00005" / .0001" / .0002" / 0.001 / 0.005mm or 0.001 / 0.005mm

Refer to the list of specifications

Guiding method: Roller bearing Drive method: Manual

Length standard: ABSOLUTE electromagnetic induction

type linear encoder 1.5±0.5N

Measuring force: 1.5±0.5 Display: LCD

Power supply: AC adapter (06AEG180JA) 120V

battery (LR6x4)

Battery operation time: Refer to the list of specifications

\* Maximum values are obtained with the probe at the
highest position. Any change of the probe orientation
requires the coordinate system be re-zeroed. With the probe
in the highest position, minimum measurable height is

4.53"/115mm.

## **SPECIFICATIONS**

Inch/Metric Order No. 64PKA094A 64PKA095A 64PKA129A 64PKA130A QMH-24"A QMH-14"B QMH-24"B Model QMH-14"A Range 0 - 14"/ 0-350mm 0 - 24"/ 0-600mm 0 - 14"/ 0-350mm 0 - 24"/ 0-600mm 0.001 / 0.0005mm /.00005" / .0001' Resolution Accuracy\*1  $\pm (2.4+2.1L/600)\mu m$  L = Measuring length (mm) Accuracy Repeatability\*1 2*σ*≦1.8μm at 20°C Perpendicularity 7µm 12µm 7µm 12µm Guiding method Roller bearing Drive method Manual Operation Electromagnetic induction type ABSOLUTE linear encoder Scale type Measuring force 1.5±0.5(N) Data Output Digimatic output/USB Pneumatic floating system Included (for movement only) Power supply AC adapter battery / (LR6 x 4) Standard accessory / Nickel metal hydride battery (x4) Approx. 300 hours (Not using pneumatic floating system) Battery operation time Approx. 80 hours (Using pneumatic floating system regularly) Stepped probe (05H2A148) Standard Accessories Probe diameter calibration block (12AAA715) LR6 Battery / AC Adapter (06AEG180JA) 120V 55.16 lbs (25kg) 63.93 lbs (29kg) 57.32 lbs (26kg) Mass 66.14 lbs (30kg) 41.85"x21.85x18.94" 51.02"x21.85x18.94" 41.85"x21.85x18.94" 51.02"x21.85x18.94" Dimensions 1063(W)x555(D)x481(H) 1296(W)x555(D)x481(H) 1063(W)x555(D)x481(H) 1296(W)x555(D)x481(H) Main Unit 518-231 518-233 518-235 518-237



<sup>\*1</sup> Guaranteed when using the standard eccentric ø5 probe.

### **Optional Accessories**

**12AAC072**: Depth probe

12AAA792: Dial indicator (ø8mm stem) holder 12AAA837: Dial indicator (ø3/8"stem) holder 12AAA793: Probe extension holder (3.3" / 85mm) 12AAF667: ø2mm rubv ball probe

12AAF667: Ø2mm ruby ball probe 957261: Ø2mm ball probe 957262: Ø3mm ball probe 957263: Ø4mm ball probe

**957263**: ø4mm ball probe **05HAA394**: ø5mm ball probe (for 05HZA148) **12AAB552**: ø10 mm ball probe, L=55mm

 12AAF670:
 Ø5mm disk probe

 12AAF671:
 Ø10mm disk probe

 957264:
 Ø14mm disk probe

 957265:
 Ø20mm disk probe

 12AAA788:
 Ø4mm ball offset probe

 05HAA394:
 Ø5mm ball offset probe

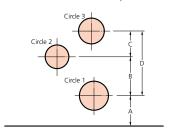
 12AAA789:
 Ø6mm ball offset probe

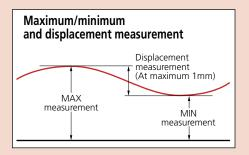
**05HZA173:** Scriber **264-504-5A:** DP-1VR

**936937**: SPC cable (40" / 1m) SPC cable (80" / 2m)

## Circle pitch measurement

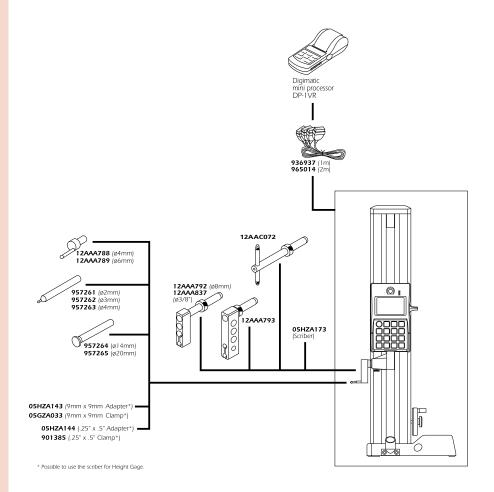
The length A, B, C and D can be determined by measuring circles 1 to 3 once each, using the memory of measuring data together with the calculation function. (A maximum of nine circle measurement data can be saved.)

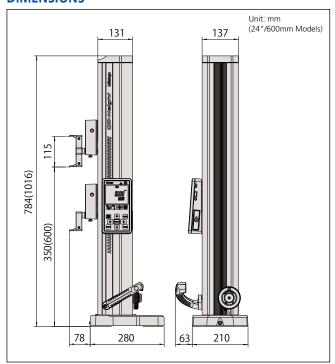






Inside diameter measurement







## **Depth Micrometer**

SERIES 329, 129 — Interchangeable Rod Type

#### **FEATURES**

- ø4mm interchangeable rods, with lapped measuring end, provide a wide measuring
- The rod length can be adjusted in 1" or 25mm increments.
- With ratchet stop for constant force.
- With measuring rod clamp.
- With SPC output (Series 329).
- Supplied in fitted plastic case.





## **SPECIFICATIONS**

Metric Digimatic model			
Range	Order No.	Base Size	Rod Qty.
0 - 150mm	329-250-10	101.6x16mm	6 rods
0 - 300mm	329-251-10	101.6x16mm	12 rods

Metric			
Range	Order No.	Base Size	Rod Qty.
0 - 50mm	129-109	63.5x16mm	2 rods
0 - 100mm	129-111	63.5x16mm	4 rods
0 - 100mm	129-115	101.6x16mm	4 rods
0 - 150mm	129-112	63.5x16mm	6 rods
0 - 150mm	129-116	101.6x16mm	6 rods

Inch/Metric Digimatic model				
Range	Order No.	Base Size	Rod Qty.	
0 - 6" / 0 - 152.4mm	329-350-10	4"x.63"	6 rods	
0 - 12" / 0 - 304.8mm	329-351-10	4"x.63"	12 rods	
Inch				

IIICII	1		
Range	Order No.	Base Size	Rod Qty.
0 - 4"	129-127	2.5"x.63"	4 rods
0 - 4"	129-131	4"x.63"	4 rods
0 - 6"	129-128	2.5"x.63"	6 rods
0 - 6"	129-132	4"x.63"	6 rods
0 - 12"	129-149	2.5"x.63"	12 rods
0 - 12"	129-150	4"x.63"	12 rods



#### **Technical Data**

±.00012"/±3µm for micrometer head feed Accuracy:  $\pm [.00008 + (.00004xR/3)]'$ 

R= max. measuring length (inch) ±(2+L/75)µm for interchangeable rod, L=Max. measuring length (mm) Resolution\*: .00005"/0.001mm or 0.001mm

Graduation\*\*: .001" or 0.01mm

Flatness of reference face: .00005" for 2.5"/1.3µm for 63.5mm width base, .00008" for 4"/2µm for 101.6mm width base

Flatness of measuring rod face: 0.3µm

Parallelism between reference face and measuring rod face:

[.00016 + (.00004 x R/2)]"

R=max. measuring range (inch) (4+L/50)µm, L=Max. measuring length (mm)

Measuring rod diameter: .157"/4mm

Display\*: LCD

Battery\*: SR44 (1 pc.), **938882** 

Battery life\*: Approx. 1.2 years under normal use \*Digital models \*\*Analog models

## **Function of Digimatic Model**

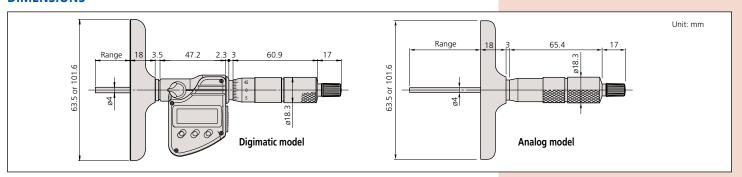
Origin-set, Zero-setting, Data hold, Data output, inch/mm conversion (on inch/metric models only) Low voltage, Counting value composition error

Function Lock 2 Presets

## **Optional Accessories for Digimatic Model**

**05CZA662**: SPC cable with data switch (40" / 1m) **05CZA663**: SPC cable with data switch (80" / 2m)





## **Depth Micrometer**

## **SERIES 128**

#### **Technical Data**

Accuracy: ±3µm for micrometer head feed Graduation: .001" or 0.01mm

Flatness of reference face: 1.3µm for 63.5mm width base, 2µm for 101.6mm width base

Flatness of measuring rod face: 0.3µm

Parallelism between reference face and measuring rod face:

(4+L/50)μm, L=Max. measuring length (mm)

Measuring rod diameter: 4mm





### **Technical Data**

Block pitch accuracy:  $\pm (1+L/150)\mu m$ ,

L=Length to check (mm)

Anvil block accuracy: ±0.5µm



## **FEATURES**

• ø4mm measuring rod.

• With measuring rod clamp.



• Carbide-tipped measuring rod model is available.

• With ratchet stop for constant force.



#### Metric

Range	Order No.	Remarks (base)
0 - 25mm	128-101	63.5x16mm
0 - 25mm	128-103*	63.5x16mm
0 - 25mm	128-102	101.6x16mm
0 - 25mm	128-104*	101.6x16mm

Inch

Range	Order No.	Remarks (base)
0 - 1"	128-105	2.5"x.63"
0 - 1"	128-106	4"x.63"

# **Depth Micro Checker**

## **SERIES 515**

#### **FEATURES**

• The Depth Micro Checker is designed to efficiently check the zero point of a depth





515-571

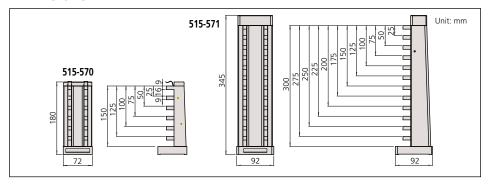
## **SPECIFICATIONS**

#### Metric

Range	Order No.	Remarks (length to check)
0 - 150mm	515-570	25, 50, 75, 100, 125, 150mm
0 - 300mm	515-571	25, 50, 75, 100, 125, 150, 175, 200, 225, 250, 275, 300mm

### Inch

Range	Order No.	Remarks (length to check)
0 - 6"	515-575	1", 2", 3", 4", 5", 6"



<sup>\*</sup>with carbide-tipped measuring rod

## **ABSOLUTE Digimatic Depth Gage**

### **SERIES 571**

### **FEATURES**

- ABSOLUTE Digimatic Depth Gage can keep track of the origin point once set for the entire life of the battery.
- Base and measuring faces are hardened and micro-lapped.
- Optional wider extension base are available. (up to 450mm range models)



### **SPECIFICATIONS**

Metric

Wettle					
Range	Order No.	Resolution	Accuracy	Mass(g)	
0 - 150mm	571-201-20	0.01mm	±0.02mm	192	
0 - 150mm	571-251-10*	0.01mm	±0.02mm	199	
0 - 200mm	571-202-20	0.01mm	±0.02mm	212	
0 - 200mm	571-252-10*	0.01mm	±0.02mm	219	
0 - 300mm	571-203-20	0.01mm	±0.03mm	310	
0 - 300mm	571-253-10*	0.01mm	±0.03mm	320	
0 - 450mm	571-204-10	0.01mm	±0.05mm	1270	
0 - 600mm	571-205-10	0.01mm	±0.05mm	1400	
0 - 750mm	571-206-10	0.01mm	±0.06mm	1530	
0 - 1000mm	571-207-10	0.01mm	±0.07mm	1760	

<sup>\*</sup>IP67 Coolant Proof model

inch/Metric						
Range	Order No.	Resolution	Accuracy	Mass(g)		
0 - 6" / 0 - 150mm	571-211-20	.0005" / 0.01mm	±.001"	192		
0 - 6" / 0 - 150mm	571-261-10*	.0005" / 0.01mm	±.001"	199		
0 - 8" / 0 - 200mm	571-212-20	.0005" / 0.01mm	±.001"	212		
0 - 8" / 0 - 200mm	571-262-10*	.0005" / 0.01mm	±.001"	219		
0 - 12" / 0 - 300mm	571-213-10	.0005" / 0.01mm	±.0015"	310		
0 - 12" / 0 - 300mm	571-263-10*	.0005" / 0.01mm	±.0015"	320		
0 - 18" / 0 - 450mm	571-214-10	.0005" / 0.01mm	±.002"	1270		
0 - 24" / 0 - 600mm	571-215-10	.0005" / 0.01mm	±.002"	1400		
0 - 30" / 0 - 750mm	571-216-10	.0005" / 0.01mm	±.0025	1530		
0 - 40" / 0 - 1000mm	571-217-10	.0005" / 0.01mm	±.0025	1760		

<sup>\*</sup>IP67 Coolant Proof model









#### **Technical Data**

Resolution: .0005"/0.01mm or 0.01mm

Repeatability: 0.01mm

Length standard: ABSOLUTE electrostatic capacitance (electromagnetic induction)\* type linear encoder

Max. response speed: Unlimited SR44 (1 pc.), 938882 Battery:

Battery life: Approx. 20,000 hours (3 years)\* under normal use

Dust/Water protection level: IP67\*

\*Coolant Proof models

#### Function

Origin-set, Zero-setting, Automatic power on/off, Data output, inch/mm conversion (on inch/metric models only) Low voltage, Counting value composition error

#### **Optional Accessories**

959143: Data hold unit

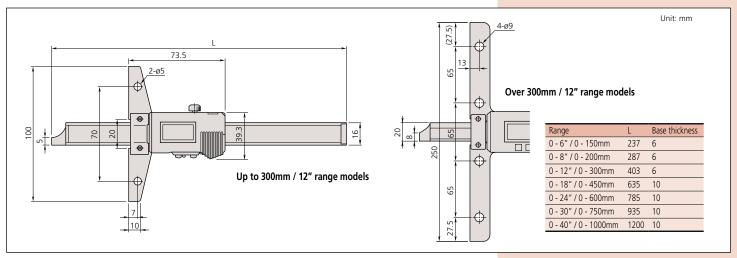
SPC cable with data switch (40" / 1m) 959149: SPC cable with data switch (80" / 2m) 05CZA624: SPC cable with data switch (40" / 1m)\* **05CZA625**: SPC cable with data switch (80" / 2m)\* Extension base (see page D-53.)

\*For IP67 models





Measurement data output function is available with a water-resistant SPC cable.



## **Vernier Depth Gage**

**SERIES 527** 

## **FEATURES**

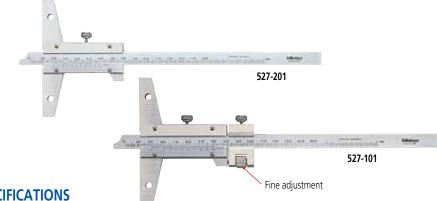
**Technical Data** 

**Optional Accessories** 

Graduation: .001" or 0.05mm, 0.02mm

Extension base (see page D-55.)

- Made of hardened stainless steel.
- Base and measuring faces are hardened and micro-lapped.
- Optional wider extension base are available. (up to 450mm range models)



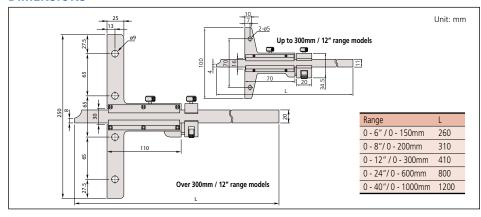
## **SPECIFICATIONS**

### Metric

Range	Order No.	Vernier reading	Accuracy	Mass (g)	Remarks
0 - 150mm	527-201	0.05mm	±0.05mm	240	
0 - 150mm	527-121	0.02mm	±0.03mm	215	
0 - 150mm	527-101	0.02mm	±0.03mm	280	with fine adjustment
0 - 200mm	527-202	0.05mm	±0.05mm	260	
0 - 200mm	527-122	0.02mm	±0.03mm	230	
0 - 200mm	527-102	0.02mm	±0.03mm	300	with fine adjustment
0 - 300mm	527-203	0.05mm	±0.08mm	300	
0 - 300mm	527-123	0.02mm	±0.04mm	265	
0 - 300mm	527-103	0.02mm	±0.04mm	350	with fine adjustment
0 - 600mm	527-204	0.05mm	±0.10mm	1511	
0 - 600mm	527-104	0.02mm	±0.05mm	1511	with fine adjustment
0 - 1000mm	527-205	0.05mm	±0.15mm	1880	
0 - 1000mm	527-105	0.02mm	±0.07mm	1880	with fine adjustment

#### Inch

Range	Order No.	Vernier reading	Accuracy	Mass (g)	Remarks
0 - 6"	527-111	.001"	±.001"	280	with fine adjustment
0 - 8"	527-112	.001"	±.001"	300	with fine adjustment
0 - 12"	527-113	.001"	±.0015"	350	with fine adjustment
0 - 24"	527-114	.001"	±.002"	1511	with fine adjustment
0 - 40"	527-115	.001"	±.003"	1880	with fine adjustment





## **Vernier Depth Gage**

**SERIES 527 — Hook End Type** 

### **FEATURES**

- The end of the main scale is hookshaped to allow depth and thickness measurements of a projected portion or lip in a hole, in addition to standard depth measurement.
- With fine adjustment models are available.
- Optional wider extension base are available.



#### **SPECIFICATIONS**

Metric

Wette						
Range	Order No.	Vernier reading	Accuracy	Mass (g)		
0 - 150mm	527-401	0.05mm	±0.05mm	240		
0 - 200mm	527-402	0.05mm	±0.05mm	240		
0 - 300mm	527-403	0.05mm	±0.08mm	270		

Wietric wit			ine adjustme	ent	
	Range	Range <b>Order No.</b>		Accuracy	Mass (g)
	0 - 150mm	527-411	0.02mm	±0.03mm	280
	0 - 200mm	527-412	0.02mm	±0.03mm	300

0.02mm

±0.04mm

## Unit: mm Range 0 - 150mm 260 0 - 200mm 310 0 - 300mm 410

# **ABSOLUTE Digimatic Depth Gage**

**SERIES 571 — Hook End Type** 

### **FEATURES**

0 - 300mm **527-413** 

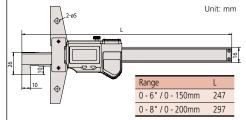
- ABSOLUTE Digimatic Depth Gage can keep track of the origin point once set for the entire life of the battery.
- Base and measuring faces are hardened and micro-lapped.
- Optional wider extension base are available.



**DIMENSIONS** 

## **SPECIFICATIONS**

Incn/ivietric ——					
Range	Order No.	Resolution	Accuracy	Mass (g)	
0 - 6" /	571-264-10	.0005" /	±.0015"	578	
0 - 150mm		0.01mm			
0 - 8" /	571-265-10	.0005" /	±.0015"	598	
0 - 200mm		0.01mm			

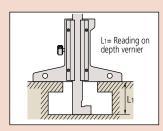


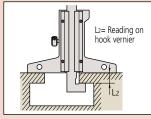
#### **Technical Data**

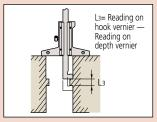
Graduation: 0.05mm or 0.02mm 100x6.5mm (WxT)

#### **Optional Accessory**

Extension base (see page D-55.)















#### **Technical Data**

Resolution: .0005"/0.01mm Repeatability: .0005"/0.01mm

Length standard: ABSOLUTE electrostatic capacitance (electromagnetic induction)\* type linear encoder

Max. response speed: Unlimited Battery: SR44 (1 pc.), **938882** 

Battery: SR44 (1 pc.), **938882**Battery life: Approx. 20,000 hours (3 years)\* under normal use

Dust/Water protection level: IP67

#### **Function**

Origin-set, Zero-setting, Automatic power on/off, Data output, inch/mm conversion (on inch/metric models only) Low voltage, Counting value composition error

#### **Optional Accessories**

05CZA624: SPC cable with data switch (40" / 1m)\* 05CZA625: SPC cable with data switch (80" / 2m)\* Extension base (see page D-55.)

## **Dial Depth Gage**

**SERIES 527** — with Fine Adjustment

#### **Technical Data**

Dial reading: .001" Base size: 100x6.5mm (WxT)



## **FEATURES**

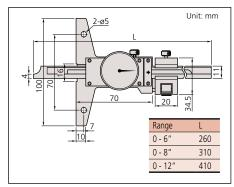
- Easier and faster reading of dial.
- Made of hardened stainless steel.
- Base and measuring faces are hardened and micro-lapped.
- Optional wider extension base are available.

527-313-50

## **SPECIFICATIONS**

Inch				
Range	Order No.	Dial reading	Accuracy	Mass (g)
0 - 6"	527-311-50	.001"	±.001"	280
0 - 8"	527-312-50	.001"	±.001"	300
0 - 12"	527-313-50	.001"	±.0015"	340

## **DIMENSIONS**




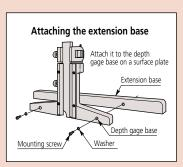
## **Extension Bases**

## **Optional Accessory for Depth Gage**

## **FEATURES**

- Attached to the base (reference face) plate of a depth gage to extend its span.
- These extension base cannot be attached to 0-24" and 0-40", 0-600mm, 0-1000mm, range models.





## **SPECIFICATIONS**

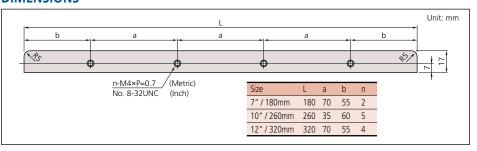
Metric	
	_

Size	Order No. Remarks (dimension a, b)			
180mm	900370	70mm, 55mm	2	
260mm	900371	35mm, 60mm	5	
320mm	900372	70mm, 55mm	4	

## Inch

900372

Size	Order No.	Remarks (dimension a, b /		
7"	900367	2.76", 2.17"	2	
10"	900368	1.38", 2.36"	5	
12"	900369	2.76", 2.17"	4	





## **ABSOLUTE Digimatic/Dial Depth Gage**

**SERIES 547.7** 

#### **FEATURES**

- ABSOLUTE Digimatic Depth Gage can keep track of the origin point once set for the entire life of the battery. (Series 547)
- Wide probing range is available with the supplied extension rod.
- Bottom surface of the base is hardened, ground and lapped for highest degree of flatness.



• With SPC data output. (Series 547)



### **SPECIFICATIONS**

Metric \_\_\_\_\_ Digimatic model

547-2185

Range	Order No.	Resolution	Stroke	Accuracy	Extension rod	Base (WxT)	Flatness
0 - 200mm	547-211	0.01mm	12mm	±0.02mm	5 pcs. (10, 20, 30, 30, 100mm)	63.5x16mm	5µm
0 - 200mm	547-212	0.01mm	12mm	±0.02mm	5 pcs. (10, 20, 30, 30, 100mm)	101.6x16mm	5µm
0 - 200mm	547-251	0.001mm	12mm	±0.005mm	5 pcs. (10, 20, 30, 30, 100mm)	63.5x16mm	2µm
0 - 200mm	547-252	0.001mm	12mm	±0.005mm	5 pcs. (10, 20, 30, 30, 100mm)	101.6x16mm	2µm

0.01mm graduation

0.001mm graduation

Inch/Metric	Digimatic model
inicit/ ivic cite	— Digithatic model

Range	Order No.	Resolution	Stroke	Accuracy	Extension rod	Base (WxT,)	Flatness
0 - 8" / 0-200mm	547-217S	.0005" / 0.01mm	.5"	±.001"	4 pcs. (.5", 1", 2", 4")	2.5"x.63"	.0002"
0 - 8" / 0-200mm	547-218S	.0005" / 0.01mm	.5"	±.001"	4 pcs. (.5", 1", 2", 4")	4"x.63"	.0002"
0 - 8" / 0-200mm	547-257S	.00005" / 0.001mm	.5"	±.0003"	4 pcs. (.5", 1", 2", 4")	2.5"x.63"	.00008"
0 - 8" / 0-200mm	547-258\$	.00005" / 0.001mm	.5"	±.0003"	4 pcs. (.5", 1", 2", 4")	4"x.63"	.00008"

.005"/0.01mm graduation

.00005"/0.001mm graduation

## Metric Dial Type

Range	Order No.	Graduation	Stroke	Accuracy	Extension rod	Base (WxT)	Flatness
0 - 10mm	7210*	0.01mm	10mm	±0.015mm		40x16mm,	5µm
0 - 200mm	7211	0.01mm	10mm	±0.015mm	5 pcs. (10, 20, 30, 30, 100mm)	63.5x16mm	5µm
0 - 200mm	7212	0.01mm	10mm	±0.015mm	5 pcs. (10, 20, 30, 30, 100mm)	101.6x16mm	5µm
0 - 210mm	7213	0.01mm	30mm	±0.03mm	3 pcs. (30, 60, 90mm)	63.5x16mm	5µm
0 - 210mm	7214	0.01mm	30mm	±0.03mm	3 pcs. (30, 60, 90mm)	101.6x16mm	5µm
0 - 200mm	7220	0.01mm	10mm	±0.015mm	5 pcs. (10, 20, 30, 30, 100mm)	100x18mm	5µm
0 - 200mm	7221	0.01mm	10mm	±0.015mm	5 pcs. (10, 20, 30, 30, 100mm)	150x18mm	5µm
0 - 10mm	7222*	0.01mm	10mm	±0.015mm	5 pcs. (10, 20, 30, 30, 100mm)	ø16mm	5µm
0 - 10mm	7223	0.01mm	10mm	±0.015mm	5 pcs. (10, 20, 30, 30, 100mm)	ø25mm	5µm
0 - 10mm	7224	0.01mm	10mm	±0.015mm	5 pcs. (10, 20, 30, 30, 100mm)	ø40mm	5µm
0 - 200mm	7231	0.01mm	5mm	±0.015mm	5 pcs. (10, 20, 30, 30, 100mm)	63.5x16mm	5µm

\*with needle probe

Inch Dial Type

Range	Order No.	Graduation	Stroke	Accuracy	Extension rod	Base (WxT)	Flatness
0 - 8"	7217S	.001"	1"	±.002"	4 pcs. (.5", 1", 2", 4")	2.5"x.63"	.0002"
0 - 8"	72185	.001"	1"	±.002"	4 pcs. (.5", 1", 2", 4")	4"x.63"	.0002"
0 - 8"	7237	.001"	.2"	±.002"	4 pcs. (.5", 1", 2", 4")	2.5"x.63"	.0002"
0 - 8"	7238	.001"	.2"	±.002"	4 pcs. (.5", 1", 2", 4")	4"x.63"	.0002"





#### **Technical Data**

Accuracy: Refer to the list of specifications. Resolution\*: .0005"/0.01mm or 0.001mm, 0.01mm,

.00005"/0.001mm Dial reading \*\*: .001" or 0.01mm Flatness of base face: 5µm

Contact point: Carbide-tipped ball point or needle point

(7210, 7222)

Measuring force: 1.4N, 1.5N (digital model), 2.5N

(7213, 7214, 72175, 72185) Display\* icn

Battery\*: SR44 (1 pc.), 938882

Battery life\*: Approx. 3.5 years under normal use \*Digital models \*\*Dial models

#### **Technical Data of Dial Mode**

Refer to the list of specifications. Accuracy: Dial reading: .001" or 0.01mm Flatness of base face: 5µm or 2µm Contact point: Carbide-tipped ball point (needle point: 7210, 7222)

Measuring force: 1.4N (2.5N: **7213**, **7214**, **7217**, **7218**)

#### **Function of Digimatic Model**

Origin-set, Zero-setting, Data hold, Data output, inch/mm conversion (on inch/metric models only) Low voltage, Counting value composition error

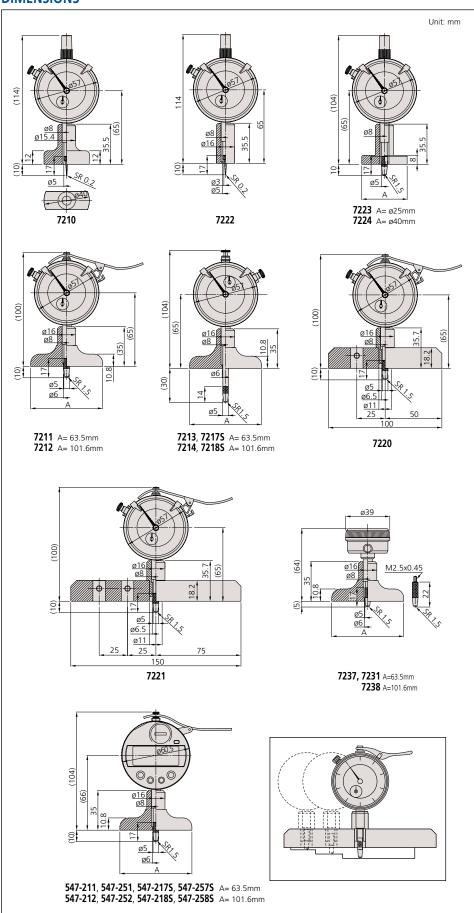
#### **Optional Accessories for Digimatic Model**

SPC cable (40" / 1m) SPC cable (80" / 2m) 905338: 905409: 139167: .5" Extension Rod 301655: 1" Extension Rod 2" Extension Rod 301657: 301659: 4" Extension Rod 303611: 10mm Extension Rod 303612: 20mm Extension Rod 303613: 30mm Extension Rod 303614: 100mm Extension Rod

### Base Only (3/8" dia. hole)

Part No. length 2.5"

902164: 72175, 7237, 547-2175, 547-2575 72185, 7238, 547-2185, 547-2585 902165:



## **Tire Tread Depth Gage**

## **SERIES 571**

### **FEATURES**

- ABSOLUTE Digimatic Tread Depth Gage can keep track of the origin point once set for the entire life of the battery.
- Specially designed to measure tire tread depth.
- With SPC data output.



## **SPECIFICATIONS**

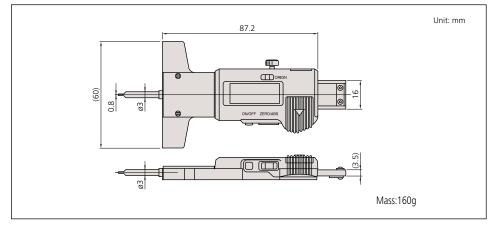
#### Metric

Range	Order No.	Resolution	Accuracy	
0 - 25mm	571-100MOT-10	0.01mm	±0.02mm	

#### Inch/Metric

Range	Order No.	Resolution	Accuracy	
0 - 1" / 0 - 25.4mm	571-200MOT-10	.0005" / 0.01mm	±.0005"	

## **DIMENSIONS AND MASS**







#### **Technical Data**

Accuracy: Refer to the list of specifications. Resolution: .0005"/0.01mm or 0.01mm

Display: LCD

Battery: SR44 (1 pc.), **938882**Battery life: Approx. 2000 hours

#### **Function**

Origin-set, Zero-setting, Power ON/OFF, inch/mm conversion (on inch/metric models only) Alarm: Low voltage, Counting value composition error

### **Optional Accessories**

**959143**: Data hold unit

**959149**: SPC cable with data switch (40" / 1m) **959150**: SPC cable with data switch (80" / 2m)



