

# Paint Applicators



QUALITY and INNOVATION SINCE 1866



## **Table of Contents**

### www.simms.ca

Company Profile	3 - 5
Merchandising Program	6 - 8
Paint Brushes	9 - 21
Vintage Pro Series Brushes	11
Professional Brushes	12
Consumer Brush Lines	15
Special Purpose Brushes	17
Promotional Brushes	19
Roller Refills	22 - 26
Vintage Pro Series & Elite Professional Plus Rollers	23
Professional Rollers	24
Econo Grade and Specialty Rollers	26
Roller Frames	27 - 29
Roller Trays	30 - 33
Roller Sets	34
Extension Poles	35
Promotional Rollers	36
Promotional Roller Sets	37
Time Trimmer Mini-Rollers	38 - 42
Trim Coaters	43 - 45
Trim Roller Sets	46
Painting Accessories	47 - 50
Floor Finish Applicators	51



**Thomas S. Simms**Chairman and C.E.O.

T.S. Simms & Co. has a long history as the foremost manufacturer of quality painting tools in Canada. In fact, the Simms Company has had a well known tradition of craftsmanship and innovation since 1866. The Company's solid reputation is due to the dedication of its people and a consistent focus on quality and service. Through a sustained effort to advance its information systems, enhance its production capabilities; and strengthen its sales service and merchandising; the Company is in a prime position to meet future market demands and expand its horizons. We look forward with confidence to the prospect of new challenges and opportunities in today's dynamic marketplace.



Simms is a recognized and trusted brand name in Canada.

Industry renowned for quality DIY and Professional products backed by a 100% guarantee.





### **Sales Support**

Simms has a dedicated national sales force of regional management teams working with contracted in-store merchandising and service companies.



### **System Support**

Simms operates advanced computer systems, is fully EDI compatible and uses integrated in-plant scanning technology.

Simms is on the world wide web at www.simms.ca.





### **Environmental Awareness**

Simms is an industry leader by utilizing recycled materials as much as possible and continues to explore and develop new enviro-friendly packaging and products.

### A Tradition of Quality and Innovation



www.simms.ca

Simms has a long history of product quality, innovation and design excellence. At Simms, we combine the most modern of automated manufacturing methods with the traditional skills of our craftspeople, often incorporating extra steps, to ensure that our paint applicator products are of the very highest quality. Only the best grades of bristle, synthetic filaments and top notch roller

fabrics are purchased for our paint brush and roller lines. Several of our patented design plastic paint trays and roller frames have become the standard for the industry and many unique painting and trim accessories have been introduced over the years to compliment our core applicators resulting in one of the most comprehensive selection of painting tools for both the Do It Yourselfer and Painting Professional.

Simms is never content with "standing still". We do extensive product testing and Simms is a member of the American Society for Testing Materials (ASTM), which is well known for its work in the development of exacting standards and testing methods. Simms is constantly refining, researching and developing new products to respond to the changing needs of the market place.

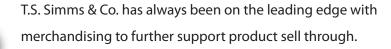




## **Merchandising Program**

www.simms.ca

### **Proven Merchandising Support**



Based on an easy to use selection system, Simms comprehensive merchandising program helps sell consumers up to top quality products and ensures that

"the right tools are purchased for the job".

**Packaging, header boards and p.o.p strips** are bold and eyecatching, colour coded to the appropriate quality level, while

in simple terminology, explaining proper usage applications. A **consumer use brochure** is also available with easy to understand "**Do's & Don'ts**" of painting to
further advise your customers on how to get the best results, what tools they need
for their painting projects and handy









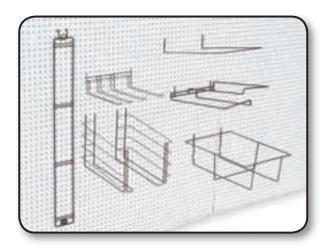
## **Merchandising Program**



www.simms.ca


### **Proven Merchandising Support**

Problem-free **fixture displayers** are easy to maintain and stock, and will improve the look of any paint applicator department.



CODE	DESCRIPTION
29 00 001	Pegboard Hook 4"
29 00 002	Pegboard Hook 6"
29 00 003	Pegboard Hook 8"
29 00 004	Pegboard Hook 10"
29 00 007	28FB Foam Brush Rack 4 Prong
29 00 020	20WR Warehouse Rack
29 00 029	26BB Brush Strip Rack 24"x2"
49 00 030	30S Sign Frame Rack 48"x7"
49 00 050	50T Roller Set & Tray Bin
49 00 065	65F Roller Frame Rack
49 00 072	72L Tray Liner Rack
49 00 086	86R Roller Refill Bin





Simms offers a selection of attractive, **prepackaged promotional product displays** for additional impulse sales. Available in compact counter top formats or larger quarter, half or full pallet assortments. Contact your

Simms sales or customer service representative for











## **Merchandising Program**

www.simms.ca

### JDA Space Management

Recognizing the need for store specific assortments, Simms is now using JDA Space, a state of the art, 32-bit computerized space management system designed to meet all your merchandising needs.

JDA Space combines high quality digital image displays that are technically and visually accurate with detailed analytic capabilities. Let us work with you to produce customized planograms that are not only attractive to your customers, but will increase in store sales, maximize profits and save you time — real business benefits you can measure.

### **Planograms (Proven Performers)**

These planograms represent selections and layouts that are proven in the marketplace.



4 Foot — Fast Turns, Good Selection: Ideal for small hardware or paint stores. Provides a Good, Better, Best selection of brushes, rollers and kits. However, Simms merchandising is completely flexible, and we can develop a merchandising program to suit your specific space and market requirements.



8 Foot — Easy Add-On Sales: Our 8 foot planogram has a broader selection of roller refills and brushes presented in any easy selfservice format. This program also contains a range of accessories to increase impulse sales. Ideal for hardware and paint stores.



#### 12 Foot — Increase Your Profits with Professional Sales:

Don't miss out on high margin professional sales. The 12 foot planogram contains a comprehensive selection of professional applicators in addition to a full range of consumer products. Attractive packaging and brush merchandising strips are designed to trade up the serious DIYer and the contractor to top quality professional tools. This program is suitable for lumber yards, building centres and large paint and decorating centres.



16 Foot — Maximize Your Sales with a Full Selection: The 16 foot program is ideal for home centres, lumber yards and large scale paint and decorating centres. This program contains a larger range of consumer and professional products plus a wider selection of specialty products. This program will meet all of your customers' paint applicators needs.



www.simms.ca

### **Features of a Quality Paint Brush**

Tapered filaments produce an even paint flow off the end of the brush. Flagged tips ("Splitends") provide paint retention and a smooth finish.

Stainless steel ferrule that won't rust.

Nickel-plated nails secure ferrule to brush handle.

Chiselled tip forms a sharper edge for more accurate trimming.

Bristle formulation of short lengths for stiffness (paint spreading) and long lengths for tip flexibility resulting in smooth, streakless finish.

Space plugs create a reservoir to hold more paint (less dipping required).

Deep set, solvent resistant epoxy compound for strongest filament hold.

Aluminum inserts reinforce and strengthen the epoxy setting.

Durable, well-balanced and comfortable handle for control and reduced arm fatigue.

### Remember, a better quality paint brush will:

- Hold more paint and carry it without dripping
- Provide a smoother paint flow (no dragging) with an even layoff (no dumping)
- Leave no brush streaks or loose bristles on the surface
- Cover more surface with less effort (dipping)
- Leave a beautiful finish
- · Clean-up easier
- · Last longer

### "Flagged" close-up



Natural in hog hair Mechanically done with synthetic filaments

Tapered filaments larger at butt than tip

butt t

Flexes more at tip allowing more uniform paint release



www.simms.ca

### **What Size Brush to Use?**

SMALL	15mm-30mm ( <sup>5</sup> /8"-1 ½")	Ideal for trim work, shutters, corners SMALL and touch-up
MID-SIZE	50mm (2")	Ideal for use on baseboards, mouldings, window sashes, small furniture, cupboards and outside trim
LARGE	75mm (3")	Ideal for large flat surfaces such as cabinets, cupboards, shelves, doors, beams, tables, fences, gutters, stair steps, siding and concrete blocks
LARGE	100mm (4")	Ideal for even larger flat surfaces such as walls, ceilings, floors, paneling, barns, boat hulls and exterior house painting
ANGULAR SASH BRUSHES	38mm-75mm (1 ½"-3")	Bristles cut at angle with longer handles for trimming tight places such as doors, windows, corners and ceilings
	/	There are several types of specialty brushes for tricky applications. Two examples include the
SPECIALTY BRUSHES		<b>Offset Radiator Brush:</b> bent at 45° for painting behind radiators or other awkward spots
		and <b>Foam Brush:</b> which is very good for gloss paints, stains, and urethanes on furniture, trim, hobby and craft projects. (Toss away after use).

## **Vintage Pro Paint Brushes**



www.simms.ca

### **Vintage® Pro Handcrafted Professional Series**

- These superior quality brushes are handcrafted from only the finest materials and have been performance tested by today's dedicated professionals who demand perfection job after job.
- Made from DuPont patented Solid Round Tapered (SRT) filaments and the finest Natural Chinese Hog Bristle blends.
- Premium stainless steel ferrules and aluminum inserts.
- Superbly balanced solid hardwood handles.
- Finished with Simms time-tested, handcrafted techniques making Vintage® Pro paint brushes the right tools for the hands of today's professional painters.

TEM DESCRIPTION NO.		SIZ mm	t in	THICK!	in 1F22	LENGTI mm	1001 in	SHELF PACK	WEIGHT Kg	/PACK lb
10.		111111		111111		111111	1111	THEN	ку	ID
Dyed Ty	nex® nylon/Orel® polyester. Ou	ır most popul	ar synthe	tic blena	!					
	r interior and exterior painting									
8200	EMERALD	38	1 ½	13	1/2	61	$2^{3/8}$	10	0.8	1 3/4
	ANGULAR SASH	50	2	16	5/8	74	27/8	10	1.3	2 7/8
		64	2 ½	16	5/8	74	2 7/8	10	1.5	3 1/4
		75	3	17	11/16	86	$3^{3/8}$	10	2.0	$4^{3}/_{8}$
8205	MARBLE	64	2 ½	16	5/8	74	27/8	10	1.5	3 1/4
	MASTER SASH									
	(Beaver Tail Handle)									
8300	RUBY	38	1½	10	3/8	58	2 1/4	10	0.7	1½
	THIN ANGULAR SASH	50	2	11	7/16	61	23/8	10	0.9	2
	(Rat Tail Handle)	64	2 ½	13	1/2	67	2 5/8	10	1.3	2 7/8
		75	3	13	1/2	74	3 7/8	10	1.5	3 1/4
8700	PALACE	50	2	19	3/4	77	3	10	0.9	2
	WALL BRUSH	75	3	22	7/8	89	3 ½	5	1.0	2 1/4
	(Beaver Tail Handle)	100	4	22	7/8	95	3 ¾	5	1.4	3
	ninex® nylon/Orel® polyester. So w VOC paints and heavy-bodie				ase plus	easier cl	ean-up.	Works es <sub>l</sub>	pecially v	vell
8220	BORDEAUX	38	1½	13	1/2	61	23/8	10	0.8	1 3/4
	ANGIII AR SASH	50	,	16	5/0	7/	27/0	10	1 2	27/

8220	BORDEAUX	38	1 ½	13	1/2	61	$2^{3/8}$	10	0.8	1 3/4
	ANGULAR SASH	50	2	16	5/8	74	2 7/8	10	1.3	$2^{7/8}$
		64	2 ½	16	5/8	74	2 7/8	10	1.5	3 1/4
		75	3	17	11/16	86	$3^{3}/_{8}$	10	2.0	$4^{3}/_{8}$

Finest white China bristle blend available. Excellent for woodwork, furniture and marine applications. For oil paints.

7200 YORKSHIRE 64 2½ 16 <sup>5</sup>/<sub>8</sub> 74 2<sup>7</sup>/<sub>8</sub> 10 1.5 3¼ ANGULAR SASH





## **Professional Paint Brushes**

www.simms.ca

ITEM DESCRIPTION SIZE **THICKNESS** LENGTH OUT SHFLF WEIGHT/PACK MASTER WEIGHT/PACK PACK PACK mm in mm mm in Kg lb



### **Pro Max®**

Handcrafted solid round tapered nylon polyester. Firm blend, contractor quality. Ideal for todays medium and heavy bodied low VOC paints. Well balanced wooden handle and stainless steel ferule.

8070	PRO MAX	50	2	14	<sup>9</sup> / <sub>16</sub>	70	2 3/4	12	1.3	2.8	144	15.6	34.3
	ANGULAR SASH	64	2 ½	16	5/8	77	3	12	1.7	3.8	144	20.4	44.9
	For all paints.	75	3	17	<sup>11</sup> / <sub>16</sub>	83	3 1/4	12	2.3	5	144	27.6	60.7

Handcrafted solid round tapered nylon polyester. Firm blend and Contractor quality. Ideal for today's medium and heavy bodied low VOC paints. Well balanced wooden handle and stainless steel ferule. Extra long filaments for longer brush life and more coverage.

8080	PRO MAX XTRA	50	2	14	<sup>9</sup> /16	77	3	12	1.4	2.9	144	16.8	36.9
	ANGULAR SASH	64	2 ½	16	5/8	83	3 1/4	12	1.9	4.1	144	22.8	50.2
	For all paints.	75	3	17	<sup>11</sup> / <sub>16</sub>	89	3 ½	12	2.5	5.5	144	30	66



### Renaissance® / Eclipse®

Unique synthetic blend of NYLYV™ filaments and oval design provide superior pick-up and release for exceptional coverage and finish. Using time tested quality standards, each brush is hand crafted to provide the best precision trim. Firm blend for today's low VOC paints.

5010	RENAISSANCE	38	1 ½	14	9/16	60	$2^{3}/8$	10	0.7	1.5	100	7	15
	OVAL SASH	50	2	16	5/8	67	2 5/8	10	0.9	2.1	100	9	21
	For all paints.	64	2 ½	19	3/4	70	2 3/4	10	1.4	3.1	100	14	31
		75	3	22	7/8	75	3	10	1.6	3.6	100	16	36

Eclipse - Unique synthetic blend of NYLYU™ filaments provide superior pick-up and release for exceptional coverage and finish. Using time tested quality standards, each brush is hand crafted to provide the best precision trim. Firm blend for today's low VOC paints.

6020	ECLIPSE	38	1 ½	13	1/2	61	$2^{3}/8$	10	8.0	1 3/4	100	8.2	18
	ANGULAR SASH	50	2	14	9/16	70	2 3/4	10	1.3	2 7/8	100	11.3	25
	For all paints.	64	2 ½	16	5/8	77	3	10	1.5	3 1/4	100	15.9	35
		75	3	16	5/8	83	3 1/4	10	2	$4^{3}/_{8}$	100	20.4	45



### **Elite®**

Superb performing polyester/nylon solid tapered blend. Outstanding pick-up and release. Solid stained hardwood handles. Copper ferrules and aluminum inserts.

8000	ELITE	38	1 ½	13	1/2	61	$2^{3}/8$	10	0.8	1 3/4	100	8.2	18
	ANGULAR SASH	50	2	16	5/8	74	27/8	10	1.3	27/8	100	11.3	25
	For all paints.	64	2 ½	16	5/8	74	27/8	10	1.5	3 1/4	100	15.9	35
		75	3	17	11/16	80	3 1/8	10	2.0	43/8	100	20.4	45

Superb performing polyester/nylon solid tapered blend. Outstanding pick-up and release. Solid stained hardwood handles. Copper ferrules and aluminum inserts.

8500	ELITE	50	2	19	3/4	77	3	10	0.9	2	100	11.3	25
	WALL BRUSH	75	3	22	7/8	83	3 1/4	5	1.0	2 1/4	50	10.4	23
	For all paints.												

## **Professional Paint Brushes**



www.simms.ca

ITEM DESCRIPTION SIZE **THICKNESS** LENGTH OUT SHELF WEIGHT/PACK MASTER WEIGHT/PACK PACK PACK in mm mm in Kg lb Kg

### Artizan® / Brant®

High quality white bristle and solid tapered polyester formulation for high quality finishes. Solid stained hardwood handles. Copper ferrules and aluminum inserts.

7000	ARTIZAN	38	1 ½	13	1/2	61	23/8	10	0.8	1 3/4	100	8.2	18
	ANGULAR SASH	50	2	16	5/8	74	27/8	10	1.3	27/8	100	11.3	25
	For oil paints.	64	2 ½	16	5/8	74	$2^{7/8}$	10	1.5	3 1/4	100	15.9	35

High quality white bristle and solid tapered polyester formulation for high quality finishes. Solid stained hardwood handles. Copper ferrules and aluminum inserts.

2600	BRANT	30	1 1/4	13	1/2	64	2 ½	10	0.6	1 1/4	100	5.9	13
	WALL BRUSH	50	2	19	3/4	77	3	10	1.2	2 5/8	100	10.4	23
	For oil paints.	75	3	22	7/8	83	3 1/4	5	0.9	2	50	9.1	20
		100	4	22	7/8	89	3 ½	5	1.2	2 5/8	50	10.4	23



### **Easy-Trim®**

Trim work and precision painting has never been easier with the Easy-Trim brush. Thin lightweight handles for easier control. Solid tapered polyester/nylon filament blend. Solid stained hardwood handles. Stainless steel ferrule.

8050	EASY TRIM	38	1 ½	10	3/8	58	2 1/4	10	0.7	1 ½	100	6.8	15
	THIN ANGULAR SASH	50	2	11	<sup>7</sup> / <sub>16</sub>	61	$2^{3/8}$	10	0.9	2	100	9.1	20
	(Rat Tail Handle) For all paints.	64	2 ½	13	1/2	67	2 5/8	10	1.3	2 7/8	100	13.6	30

Short, lightweight handle for extra control. Ideal for painting tight areas.

1942 EASYTRIM	38	1 ½	10	3/8	58	2 1/4	20	1.5	3.3	200	15	33
THIN ANGUL POLYESTER/I For all paints	NYLON	2	11	<sup>7</sup> / <sub>16</sub>	61	2 3/8	20	1.6	3 ½	200	16	35



### **Pro Select®**

For all paints.

Best value professional angular sash brushes. Available in both regular and thin spec. Soft solid tapered polyester/nylon filament blend for smooth finishes and excellent coverage.

8020	PRO SELECT THIN ANGULAR SASH (Rat Tail Handle) For all paints.	38 50 64	1½ 2 2½	10 11 13	3/ <sub>8</sub> 7/ <sub>16</sub> 1/ <sub>2</sub>	58 61 67	2 ½ 2 ³/8 2 ⁵/8	10 10 10	0.7 0.9 1.3	1½ 2 2 <sup>7</sup> /8	100 100 100	6.8 9.1 13.6	15 20 30
8030	PRO SELECT ANGULAR SASH	38 50	1½ 2	13 16	½ 5/8	61 74	2 <sup>3</sup> / <sub>8</sub> 2 <sup>7</sup> / <sub>8</sub>	10 10	0.8	1 <sup>3</sup> / <sub>4</sub> 2 <sup>7</sup> / <sub>8</sub>	100 100	8.2 11.3	18 25

 $2^{7/8}$ 

1.5

100

15.9

35





www.simms.ca

ITEM	DESCRIPTION	SIZE		THICKN	ESS	LENGTH	OUT	SHELF	WEIGHT/	PACK	MASTER	WEIGHT/	PACK
NO.		mm	in	mm	in	mm	in	PACK	Kg	lb	PACK	Kg	lb



#### **XL®**

High quality natural white bristle blend. Solid hardwood handles. Nickel-plated ferrules.

2805	XL	50	2	19	3/4	83	3 1/4	10	1.1	$2^{3/8}$
	WALL BRUSH For oil paints	75	3	22	7/8	89	3 ½	5	1.0	2 1/4



### **Golden Touch Superior Performance Series**

Unique "Crinkle" polyester/nylon filament blend for a superior painting performance. Solid hardwood handles. Stainless steel ferrules.

1750	WALL BRUSH POLYESTER/ NYLON For all paints.	30 50 75	1 ¼ 2 3	13 19 22	½ ¾ <sup>7</sup> / <sub>8</sub>	64 70 83	2 ½ 2 ¾ 3 ¼	10 10 5	0.4 0.8 0.9	15/ <sub>16</sub> 1 <sup>11</sup> / <sub>16</sub> 2	100 100 50	4 7.9 9.1	9 ½ 17 ½ 20
1974	ANGULAR SASH POLYESTER/ NYLON For all paints.	25 38 50 64	1 1½ 2 2½	11 13 16 16	<sup>7</sup> / <sub>16</sub> <sup>1</sup> / <sub>2</sub> <sup>5</sup> / <sub>8</sub> <sup>5</sup> / <sub>8</sub>	55 55 67 74	$2^{1}/_{8}$ $2^{1}/_{8}$ $2^{5}/_{8}$ $2^{7}/_{8}$	10 10 10 10	0.4 0.7 0.9 1.4	15/ <sub>16</sub> 1 ½ 2 3	100 100 100 100	4 6.8 9.1 13.6	9½ 15 20 30



### **Ultra Grip® Ergonomic Handle Series**

### **Premium Quality**

A premium" D.I.Y." line of wall and angular paint brushes with tapered polyester filaments. Stainless steel ferrules. The eye-catching ergonomic handles are constructed of solvent resistant rubber and plastic with "extra grip" grooves at the base for easier holding.

1450	WALL BRUSH POLYESTER For all paints.	30 50 75 100	1 ¼ 2 3 4	13 16 19 22	1/2 5/8 3/4 7/8	58 64 77 83	2 1/4 2 1/2 3 3 1/4	20 20 10 10	1.1 1.5 1.3 1.6	2 ½ 3 ¼ 2 <sup>7</sup> /8 3 ½	200 200 100 100	11.8 15.2 13.6 16.3	26 33 ½ 30 36
1935	ANGULAR SASH POLYESTER For all paints.	38 50 64	1½ 2 2½	13 16 16	½ 5/8 5/8	55 66 70	2 <sup>1</sup> / <sub>8</sub> 2 <sup>5</sup> / <sub>8</sub> 2 <sup>3</sup> / <sub>4</sub>	10 10 10	0.9 1.0 1.6	1 <sup>7</sup> / <sub>8</sub> 2 <sup>1</sup> / <sub>4</sub> 3 <sup>1</sup> / <sub>2</sub>	100 100 100	8.8 10.7 16.3	19 ½ 23 ½ 36
1937	ANGULAR SASH POLYESTER For all paints.	50	2	16	5/8	67	2 5/8	20	2.2	4.8	200	22	48



www.simms.ca

SHELF WEIGHT/PACK MASTER WEIGHT/PACK ITEM DESCRIPTION SIZE THICKNESS LENGTH OUT PACK PACK in mmin mm in lb Kg

### **Premier Quality**

Best quality for the "DIY"er. Top quality finishes, fast and easy. Injection-moulded plastic handles. Brass ferrules.

DIUSS	ienuies.												
1930	ANGULAR SASH	38	1 ½	13	1/2	55	2 1/8	10	0.8	1 3/4	100	8.2	18
	POLYESTER/NYLON	50	2	16	5/8	66	2 5/8	10	0.9	2	100	9.1	20
	For all paints.	64	2 ½	16	5/8	74	2 7/8	10	1.4	3	100	13.6	30
2930	ANGULAR SASH	38	1 ½	13	1/2	55	2 1/8	10	0.8	1 3/4	100	8.2	18
	BRISTLE/POLYESTER	50	2	16	5/8	66	2 5/8	10	0.9	2	100	9.1	20
	For oil paints.	64	2 ½	16	5/8	74	27/8	10	1.4	3	100	13.6	30
		75	3	17	11/16	74	2 7/8	10	2.0	4 3/8	100	20.0	44
1400	REGAL	30	1 1/4	13	1/2	58	2 1/4	20	1.1	2 ½	200	11.3	25
	POLYESTER/NYLON	50	2	16	5/8	64	2 ½	20	1.5	3 1/4	200	15.0	33
	For all paints.	75	3	19	3/4	77	3	10	1.3	$2^{7/8}$	100	13.2	29
		100	4	22	7/8	83	3 1/4	10	1.6	3 ½	100	15.9	35
2400	BLACKBIRD	30	1 1/4	13	1/2	64	2 ½	20	1.1	2 3/8	200	11.3	25
	BRISTLE/POLYESTER	50	2	16	5/8	70	2 3/4	20	1.8	4	200	18.1	40
	For oil paints.	75	3	19	3/4	77	3	10	1.6	3 ½	100	15.9	35
		100	4	19	3/4	83	3 1/4	10	2.0	$4^{3}/_{8}$	100	20.0	44



### **General Purpose**

Better quality, moderately priced for general household interior and exterior painting. Injection-moulded plastic handles.

,	· · · · · · · · · · · · · · · · · · ·												
1300	SATELLITE	30	11⁄4	11	<sup>7</sup> / <sub>16</sub>	58	21/4	20	1.1	2 3/8	200	11.8	26
	POLYESTER	50	2	15	9/16	64	21/2	20	1.7	3 3/4	200	17.8	39 1/4
	For all paints.	75	3	19	3/4	70	23/4	10	1.4	3	100	14.6	32 1/4
		100	4	19	3/4	77	3	10	1.8	4	100	19.5	43
2300	STREAMLINE	30	11⁄4	11	<sup>7</sup> / <sub>16</sub>	58	21/4	20	1.1	2 3/8	200	11.8	26
	BRISTLE/POLYESTER	50	2	15	9/16	64	21/2	20	1.8	4	200	18.6	41
	For oil paints.	75	3	19	3/4	70	2¾	10	1.6	3 ½	100	16.4	36
		100	4	19	3/4	77	3	10	2.0	$4^{3}/_{8}$	100	20.9	46



### **Econo Grade**

Good quality, economically priced for toss away painting jobs where a quality finish is not a concern. Injection-moulded plastic handles.

ion modiaca piastici	nanaics.											
DIPLOMAT	30	11⁄4	10	3/8	51	2	20	0.8	1¾	200	8.2	18
POLYESTER	50	2	13	1/2	58	21/4	20	1.5	31/4	200	14.8	321/2
For all paints.	75	3	13	1/2	64	21/2	10	1.1	$2^{3}/_{8}$	100	11.6	251/2
	100	4	16	5/8	70	2¾	10	1.6	3½	100	17.8	39
THRUSH	30	1 1/4	10	3/8	51	2	20	0.8	1 3/4	200	8.4	18 ½
NATURAL BRISTLE	50	2	13	1/2	58	2 1/4	20	1.6	3 1/2	200	16.4	36
		_		/ 2		- / .						
For oil paints.	75	3	13	1/2	64	2 ½	10	1.1	$2^{3/8}$	100	11.7	25 ¾
	DIPLOMAT POLYESTER For all paints.	POLYESTER 50 For all paints. 75 100  THRUSH 30	DIPLOMAT         30         1¼           POLYESTER         50         2           For all paints.         75         3           100         4           THRUSH         30         1¼	DIPLOMAT 30 1¼ 10 POLYESTER 50 2 13 For all paints. 75 3 13 100 4 16  THRUSH 30 1¼ 10	DIPLOMAT 30 1¼ 10 3/8 POLYESTER 50 2 13 ½ For all paints. 75 3 13 ½ 100 4 16 5/8  THRUSH 30 1¼ 10 3/8	DIPLOMAT     30     1¼     10     3/8     51       POLYESTER     50     2     13     ½     58       For all paints.     75     3     13     ½     64       100     4     16     5/8     70       THRUSH       30     1¼     10     3/8     51	DIPLOMAT  30 11/4 10 3/8 51 2 POLYESTER 50 2 13 1/2 58 21/4 For all paints. 75 3 13 1/2 64 21/2 100 4 16 5/8 70 23/4  THRUSH  30 11/4 10 3/8 51 2	DIPLOMAT       30       1¼       10       3/8       51       2       20         POLYESTER       50       2       13       ½       58       2¼       20         For all paints.       75       3       13       ½       64       2½       10         100       4       16       5/8       70       2¾       10         THRUSH         30       1¼       10       3/8       51       2       20	DIPLOMAT       30       1¼       10       3/8       51       2       20       0.8         POLYESTER       50       2       13       ½       58       2¼       20       1.5         For all paints.       75       3       13       ½       64       2½       10       1.1         100       4       16       5/8       70       2¾       10       1.6    THRUSH  30 1¼ 10 3/8 51 2 20 0.8	DIPLOMAT       30       1¼       10       3/8       51       2       20       0.8       1¾         POLYESTER       50       2       13       ½       58       2¼       20       1.5       3¼         For all paints.       75       3       13       ½       64       2½       10       1.1       2³/8         100       4       16       5/8       70       2¾       10       1.6       3½         THRUSH       30       1¼       10       ³/8       51       2       20       0.8       1¾	DIPLOMAT       30       1¼       10       3/8       51       2       20       0.8       1¾       200         POLYESTER       50       2       13       ½       58       2¼       20       1.5       3¼       200         For all paints.       75       3       13       ½       64       2½       10       1.1       2³/8       100         100       4       16       5/8       70       2¾       10       1.6       3½       100         THRUSH       30       1¼       10       ³/8       51       2       20       0.8       1¾       200	DIPLOMAT       30       1¼       10       3/8       51       2       20       0.8       1¾       200       8.2         POLYESTER       50       2       13       ½       58       2¼       20       1.5       3¼       200       14.8         For all paints.       75       3       13       ½       64       2½       10       1.1       2³/8       100       11.6         100       4       16       5/8       70       2¾       10       1.6       3½       100       17.8         THRUSH       30       1¼       10       ³/8       51       2       20       0.8       1¾       200       8.4





www.simms.ca

ITEM DESCRIPTION SIZE THICKNESS LENGTH OUT SHELF WEIGHT/PACK MASTER WEIGHT/PACK NO. mm in mm in PACK Kg Ib PACK Kg Ib



### **Utility Grade**

Low priced, ideal for "touch-up" jobs around the home, industrial cleaning uses and adhesive applications. Injection-moulded plastic handles.

1100	STAR	15	5/8	8	<sup>5</sup> / <sub>16</sub>	45	1 3/4	20	0.3	$^{2}/_{3}$	200	3.5	7 ½
	POLYESTER	30	1 1/4	10	3/8	45	1 3/4	20	0.7	1 ½	200	7.3	16
	For all paints.	50	2	10	3/8	45	1 3/4	20	1.1	$2^{3/8}$	200	11.8	26
		75	3	13	1/2	45	1 3/4	10	0.9	2	100	9.9	20
		100	4	13	1/2	51	2	10	1.1	2 ½	100	11.8	26
2100	REDBIRD	15	5/8	7	1/4	45	1 3/4	20	0.3	2/3	200	3.5	7 ½
	NATURAL BRISTLE	30	11/4	8	5/16	45	1 3/4	20	0.7	1 ½	200	7.3	16
	For oil paints.	50	2	10	3/8	45	1 3/4	20	1.1	$2^{3/8}$	200	11.8	26
		75	3	13	1/2	45	1 3/4	10	0.9	2	100	8.9	19 ½
		100	4	13	1/2	51	2	10	1.1	2 ½	100	12.3	27

Low priced for gluing, touch-up, chip removal around machines and other industrial applications. Wood handles.

9900	CHIP	13	1/2	7	1/4	38	1 ½	36	0.3	2/3	864	7.2	15 <sup>7</sup> /8
	NATURAL BRISTLE	25	1	8	<sup>5</sup> / <sub>16</sub>	38	1 ½	36	0.6	1 1/3	864	14.4	31 ¾
		50	2	9	11/32	38	1 ½	24	0.9	2	432	16.2	35 ¾
		75	3	10	3/8	38	1 ½	24	1.4	3	432	25.2	55 ½
		100	4	10	3/8	45	1 3/4	12	0.9	2	288	21.6	47 <sup>5</sup> / <sub>8</sub>



### **Specialty Applications**

100

1904 STAIN

Extra thick and longer length filaments hold more paint and stain for greater coverage. Handle is threaded for use with standard extension poles to prevent bending over and straining to reach high places.

1960	XL	100	4	37.5	1 ½	80	3 1/8	6	1.5	3.3	36	9	19.8
	STAIN & PAINT POLYESTER	125	5	37.5	1 ½	80	3 1/8	6	1.65	3.6	36	9.9	21.8



Extra thick brush for more holding capacity. Ideal for stain and water sealer applications on decks, fences and siding. Plastic handle is threaded for use with standard extension pole to prevent bending over and straining to reach high places.

2957	STAIN	100	4	30	1 1/4	40	1 5/8	10	0.9	2	60	5.7	12 ½
	NATURAL BRISTLE	140	5 ½	40	1 <sup>5</sup> /8	40	1 5/8	10	2.6	5.7	60	16	$35^{3}/_{16}$

Economically priced for interior and exterior staining and water sealer applications such as on decks, fences and siding. Packed in displayer box. Injection-moulded plastic handles.

12

2.9

6.5

14.3



	POLYESTER									
2951	STAIN BRISTLE/POLYESTER	75 100	_	16 16		2 ½ 2 ¾		 100 60	8.4 6.4	

## **Special Purpose Brushes**



www.simms.ca

ITEM	DESCRIPTION	SIZE		THICKN	ESS	LENGTH	0UT	SHELF	WEIGHT/	PACK	MASTER	WEIGHT/	/PACK
NO.		mm	in	mm	in	mm	in	PACK	Kg	lb	PACK	Kg	lb

Excellent oval trim brush. Artist brush control for very fine work. Ideal for industrial cleaning use. Wood Handle.

	,							
ONYX SASH	#2	13	1/2	40	1 5/8	24	0.5	1
NATURAL	#4	16	5/8	45	1 3/4	12	0.7	1 ½
BRISTLE	#6	19	3/4	51	2	12	0.5	1
	#8	19	3/4	58	2 1/4	12	0.7	1 ½
	NATURAL	NATURAL #4 BRISTLE #6	NATURAL #4 16 BRISTLE #6 19	NATURAL #4 16 5/8 BRISTLE #6 19 3/4	NATURAL #4 16 5/8 45 BRISTLE #6 19 3/4 51	11 10 70 13 174	NATURAL #4 16 5/8 45 13/4 12 BRISTLE #6 19 3/4 51 2 12	NATURAL #4 16 5/8 45 1¾ 12 0.7 BRISTLE #6 19 ¾ 51 2 12 0.5

45° angle at the shoulder. Designed to make painting easier behind radiators, pipes, toilets and other hard to reach places. Injection-moulded plastic handle.

2940 <b>OFFSET</b> 38 1½ 8 <sup>5</sup> / <sub>16</sub> 45 1 <sup>3</sup> / <sub>4</sub> 10 0.7 1 ½ 100 6.8 15 RADIATOR NATURAL BRISTLE

Paste and glue brush. Ideal for applying PVC cement. One-piece metal ferrule.

139	ACID SWAB	11	<sup>7</sup> / <sub>16</sub>	33	1 <sup>5</sup> / <sub>16</sub>	144	0.9	2
	NATURAL BRISTLE							



		7										
3995 FOAM	25	1	14	<sup>9</sup> / <sub>16</sub>	51	2	48	0.5	1	864	4.9	11
	50	2	14	<sup>9</sup> / <sub>16</sub>	62	2 7/16	48	0.7	1½	480	4.7	10 ½
	75	3	14	<sup>9</sup> / <sub>16</sub>	62	2 7/16	36	0.7	1½	360	4.6	10
	100	4	14	<sup>9</sup> / <sub>16</sub>	73	2 7/16	24	0.7	1½	192	3.5	7.8

3996	FOAM	3 Piece	20	1.2	2 5/8	120	4.1	
	25/50/75mm	(1"/2"/3")						



### **White Wash / Masonry Brushes**

For applying roofing tar and foundation coatings. Wood block. Use with tapered extension pole. (Simms #6829)

5920	JUNCO ROOFING	175	7	38	1 ½	64	2 ½	20	6.8	15
	WHITE TAMPICO FIBRE									

For applying white wash, wallpaper paste, shingle stains, foundation coatings, roof and rain gutter patching. Injection-moulded plastic handle.

5971	CONDOR	100	4	19	3/4	67	2 5/8	20	2.2	4 7/8
	WHITE TAMPICO FIBRE									

Excellent for applying foundation coatings and sealers. Injection-moulded plastic handle.

5982	KALSOMINE	175	7	19	3/4	67	2 5/8	20	3.4	7 ½
	WHITE TAMPICO FIRRE									





## **Special Purpose Brushes**

www.simms.ca

ITEM DESCRIPTION SIZE THICKNESS LENGTH OUT SHELF WEIGHT/PACK MASTER WEIGHT/PACK NO. mm in mm in mm in PACK Kg Ib PACK Kg Ib



### **Wire Scratch Brushes**

General purpose wire scratch brushes for surface preparation work. For removing flaking paint, dirt and grease from wood and metal surfaces. High quality round steel wire and wooden handles.

wood	and metal samace.	o. riigii qui	ancy rou	iia steei	WIIC GII	a mooa	en manc	1103.					
6300	FLAT BACK RECTANGULAR 6-Row	181	7 1/8	53	2 3/32	25	1	20	3.6	8	100	18.0	39 ½
6320	SHOE HANDLE 4-Row	257	10 <sup>1</sup> / <sub>8</sub>	25	1	25	1	20	2.9	6 3/8	100	14.5	32
6330	LONG CURVE HANDLE 3-Row	349	13 ¾	25	1	25	1	20	2.7	6	100	13.5	29 ¾
6340	LONG CURVE HANDLE 4-Row	349	13 ¾	30	1 <sup>3</sup> / <sub>16</sub>	25	1	20	3.7	8 1⁄4	100	18.5	40 ¾
6350	HANDLE WITH SCRAPER 5-Row	286	11 ¼	48	17/8	25	1	10	1.8	4	100	18.0	39 ½



Но	bby & Craft B	rushes						
ITEM NO.	DESCRIPTION	SIZE	SHELF PACK	WEIGHT/F Kg	PACK Ib	MASTER PACK	WEIGHT/ Kg	PACK lb
	quality for the "DIY"er. Top quality ferrules.	finishes, fast and	easy. Injectio	n-moulded	l plastic	handles.		
141	HOBBY & CRAFT FINE RED SABLE #1, #2, #3	3 Piece	12	0.4	0.9	144	5	11
142	HOBBY & CRAFT UTILITY ASSORTMENT BLACK BRISTLE FLAT ½" CAMEL HAIR FLAT ¼", ½" CAMEL HAIR ROUND #2, #4	5 Piece	12	0.5	1.1	144	6	13.2
143	HOBBY & CRAFT FINE RED SABLE #3/0, #2/0, #0	3 Piece	12	0.4	0.9	144	5	11
144	HOBBY & CRAFT FINE RED SABLE #5/0, #0, #4, WHITE BRISTLE #10	4 Piece	12	0.5	1.1	144	6	13.2
145	HOBBY & CRAFT FINE RED SABLE 1/4", 3/8", 1/2"	3 Piece	12	0.5	1.1	144	6	13.2
146	HOBBY & CRAFT FINE RED SABLE #4, #5, #6	3 Piece	12	0.4	0.9	144	5	11

## **Promotional Paint Brushes**



www.simms.ca

ITEM NO.	DESCRIPTION	SIZI mm	E in	THICK mm	NESS in	LENGT mm	H OUT in	SHELF PACK	WEIGHT Kg	T/PACK lb	MASTER PACK	WEIGHT Kg	/PACK Ib
1972	ANGULAR SASH POLYESTER (Wood Handle)	38 50 64	1½ 2 2½	11 14 16	<sup>7</sup> / <sub>16</sub> <sup>9</sup> / <sub>16</sub> <sup>5</sup> / <sub>8</sub>	63 63 76	2½ 2½ 3	10 10 10	0.5 0.6 0.9	1 ½ 1 ½ 2	600 300 240	29.9 17.7 21.8	66 39 48
2985	PRO ANGULAR SASH NATURAL BLACK BRISTLE (Wood Handle)	38 50 64 75	1½ 2 2½ 3	13 14 16 17	1/2 9/16 5/8 11/16	55 61 67 83	2 <sup>1</sup> / <sub>8</sub> 2 <sup>3</sup> / <sub>8</sub> 2 <sup>5</sup> / <sub>8</sub> 3 <sup>1</sup> / <sub>4</sub>	10 10 10 10	0.7 1.0 1.3 1.7	1 <sup>5</sup> / <sub>8</sub> 2 <sup>1</sup> / <sub>8</sub> 2 <sup>7</sup> / <sub>8</sub> 3 <sup>3</sup> / <sub>4</sub>	600 300 240 240	43.5 28.6 31.8 41.3	96 63 70 91



1964 PRO SELECT ANGULAR SASH 3 PIECE For all paints. (Wood Handle)

1 ½ 2 1/4 38 10 58 50 2 16 5/8 74  $2^{7/8}$ 64 1/2 2 ½ 13 67  $2^{5/8}$ 



REGAL 2x 13 9 11/32 51 2 WALL BRUSH 3x 25 1 7/16 2 11 55 10 PIECE 3x 38 11/2 12 15/32 58 2 POLYESTER/NYLON 2x 50 2 16 5/8 64 2 (Plastic Handle)

SIZE

in

mm

THICKNESS

in

mm



1943 EASY-TRIM ANGULAR BRUSH 2 PIECE POLYESTER/ NYLON (Wood

Handle)

DESCRIPTION

ITEM

NO.

38 11/2 10 3/858 2 1/4 20 3.6 8.0 100 18.2 50 2 11 <sup>7</sup>/<sub>16</sub> 61  $2^{3/8}$ 

in

SHELF

PACK

LENGTH OUT

mm

10

20

10

Kg

22

PACK lb

Kg

7 1/4

3.3





## SIMMS Promotional Paint Brushes

www.simms.ca	ITEM NO.	DESCRIPTION	SIZE mm	in	THICKI mm	NESS in	LENGT mm	H OUT in	SHELF PACK	WEIGHT Kg	PACK lb	MASTER PACK	WEIGH <sup>*</sup> Kg	T/PACK lb
	1459	ULTRA GRIP ANGULAR & WALL BRUSH 2 PIECE POLYESTER (Ergonomic Rubber Handle)	38 50	1 ½ 2	13 16	½ 5/8	55 64	2 ½ 2 ½	10	1.6	3½	100	16.3	36
	1958	STAIN & WATER PROOFING SEALANTS WALL BRUSH 2 PIECE POLYESTER (Plastic Handle)	50 100	2 4	14 19	<sup>9</sup> /16 <sup>3</sup> / <sub>4</sub>	64 88	2½ 3½	12	3.0	65/8	48	13.0	28 ¾
	9817	ANGULAR & WALL BRUSH 4 PIECE POLYESTER, (Wood Handle)	25 50 75 100	1 2 3 4	11 14 17 20	7/16 9/16 11/16 13/16	58 70 85 102	2½ 2¾ 3 <sup>5</sup> / <sub>16</sub> 4	12	3.4	7½	48	14.1	31
	9809	ANGULAR SASH POLYESTER (Plastic Handle)	38 50	1½ 2	13 14	<sup>1</sup> / <sub>2</sub> <sup>9</sup> / <sub>16</sub>	58 64	2 ¼ 2 ½	25 20	1.2 1.3	2 ¾ 2 <sup>7</sup> /8	350 360	17.1 23.7	37 ¾ 52 ¼
No. of the last of	9810	WALL BRUSH POLYESTER (Plastic Handle)	25 50 75	1 2 3	12 14 17	15/ <sub>32</sub> 9/ <sub>16</sub> 11/ <sub>16</sub>	55 64 77	2 ½ 2 ½ 3	32 20 12	1.2 1.0 1.1	2 ¾ 2 ¼ 2 ½	480 360 120	18.1 18.1 11.3	40 40 25

## **Promotional Paint Brushes**



ITEM NO.	DESCRIPTION	SIZE mm	in	THICK mm	NESS in	LENGT mm	H OUT in	SHELF Pack	WEIGH Kg	T/PACK lb	MASTER PACK	WEIGH Kg	T/PACK lb	www.SIMMS.ca
9811	WALL BRUSH 3 PIECE POLYESTER (Plastic Handle)	25 50 75	1 2 3	12 14 17	<sup>15</sup> / <sub>32</sub> <sup>9</sup> / <sub>16</sub> <sup>11</sup> / <sub>16</sub>	55 64 77	2 ½ 2 ½ 3	12	2.0	41/2	72	11.8	26	
9812	ANGULAR & WALL BRUSH 4 PIECE POLYESTER (Plastic Handle)	25 38 50 75	1 1½ 2 3	12 13 14 17	15/ <sub>32</sub> 1/ <sub>2</sub> 9/ <sub>16</sub> 11/ <sub>16</sub>	55 58 64 77	2 ½ 2 ½ 2 ½ 3	12	2.7	6	48	10.9	24	
9813	ANGULAR & WALL BRUSH 2 PIECE POLYESTER (Plastic Handle)	38 50	1½ 2	13 14	½ <sup>9</sup> /16	58 64	2 1/4 2 1/2	12	1.5	33/8	48	6.8	15	



9815	WALL BRUSH 3 PIECE POLYESTER (Wood Handle)	50	2	14	<sup>15</sup> / <sub>32</sub> <sup>9</sup> / <sub>16</sub> <sup>11</sup> / <sub>16</sub>	64	 12	2.1	45/8	72	12.6	27 ¾



9915 WALL BRUSH	25	1	12	<sup>7</sup> / <sub>16</sub>	58	2 1/4	12	2.0	4 ½	72	11.8	26
3 PIECE	50	2	14	9/16	64	2 ½						
BRISTLE/ POLYESTER (Wood Handle)	75	3	16	5/8	70	2 3/4						





### www.simms.ca

### Features of a Quality Roller Refill

Phenolic( cardboard treated
with phenol resin for
strength) is impervious
to strong solvent based
coatings, so can be cleaned
and reused several times.
Polypropylene core has two layers
creating a strong reusable core.
Reinforced liquid polypropylene core
and fabric are fused as one, creating a
strong, solvent resistant paint roller.

High grade adhesive bonds fabric to core.

Top quality rollers undergo extra combing and vacuuming to eliminate seams and loose fibers.

Superior quality synthetic fabric blend formulations include: softness for smooth finishes and high density for maximum paint carrying (less paint loading).

Top quality fabrics will release paint evenly and not mat.

Beveled (tapered) ends prevent splattering and paint build up on edges. Makes "cutting in" easier.

WHAT PI	LE TO USE?	Depends on the gloss (sheen) of the paint and the roughness (texture) of the surface					
PILE HEIGHT	SURFACE TEXTURE						
6mm (¼")	SMOOTH SURFACES:	Untextured plaster, drywall, wood, metal doors					
10mm (³/s")	SEMI-SMOOTH SURFACES:	Light or no texture plaster, drywall, wood, most walls and ceilings					
13mm-15mm (½")	SEMI-ROUGH SURFACES:	Light stucco or textured surfaces (sand finishes), ceiling tiles, semi-rough plaster or wood surfaces.					
19mm-25mm (¾"-1")	ROUGH SURFACES:	Concrete block, textured ceilings, rough plaster and stucco, masonry floors, asphalt driveway sealers, roof coatings and chain link fences					
31mm (1 ¼")	EXTRA ROUGH SURFACES:	Concrete block, brick, deep textures or stucco, decorative plaster, chain link fences and roof coatings					

### **Roller Refills**



www.simms.ca

ITEM SURFACE DESIGNATION SIZE PILE DEPTH DIAMETER SHELF WEIGHT/PACK NO. mm in mm in PACK Kg II

### Vintage® Pro Handcrafted Professional Series

- These high quality roller refills are hand assembled, finished and tested with a caring attention to detail so that professional painters can count on a smooth, consistent and superior roller performance, time after time.
- Advanced fabric blends undergo extra cleaning and finishing to provide the ultimate painting results.
- Perfect bevelled ends for finer finishes.
- Cores resistant to water and strong solvents.
- Full selection of pile heights for every surface.

#### Sure-Fine®

Woven, shed-resistant three fibre blend formulation with identifying blue & gold pinstripes.

Holds more paint than regular woven rollers. Effortless application and superior release for "lint free" paint application. The ultimate professional fine finishing roller. 6mm pile ideal for semi-gloss and high gloss paints.

10mm pile ideal for flat, low sheen and semi-gloss paints. 15mm pile for use with flat and low sheen paints.

19mm pile for flat paints. Heavy-duty phenolic core. Ideal for today's low VOC paints.

				•	,					
R-820	SMOOTH	240	9 ½	6	1/4	38	1 ½	30	2.6	5 3/4
R-821	SMOOTH & SEMI-SMOOTH	240	9 ½	10	3/8	38	1 ½	25	2.4	5 1/4
R-822	SEMI-SMOOTH & SEMI-ROUGH	240	9 ½	13	1/2	38	1 ½	25	2.4	5 1/4
R-823	SEMI-ROUGH & ROUGH	240	9 ½	19	3/4	38	1 ½	16	1.8	4



### **Elite Professional Plus**

"Elite Professional Plus" High density, shed-resistant woven fabric provides a fine lint free finish. Paint pick-up and release is superior to regular woven rollers making painting easier. 6mm pile ideal for semi-gloss and high gloss paints. 10mm pile ideal for flat, low sheen and semi-gloss paints. 15mm pile for use with flat and low sheen paints. 19mm pile for flat paints. Solvent resistant polypropylene core. Ideal for today's low VOC paints.

R-780 R-781 R-782 R-783	SMOOTH SMOOTH & SEMI-SMOOTH SEMI-SMOOTH & SEMI-ROUGH SEMI-ROUGH & ROUGH	240 240 240 240	9 ½ 9 ½ 9 ½ 9 ½	6 10 15 19	1/4 3/8 1/2 3/4	38 38 38 38	1½ 1½ 1½ 1½	30 30 25 20	2.3 2.6 2.1 1.8	5 5 <sup>3</sup> / <sub>4</sub> 4 <sup>5</sup> / <sub>8</sub> 4
4728	SMOOTH & SEMI-SMOOTH 2 Pack	240	9 ½	10	3/8	38	1½	12	1.3	2 3/4
4729	SEMI-SMOOTH & SEMI-ROUGH 2 Pack	240	9 ½	15	1/2	38	1½	12	1.5	3 1/4





## **Roller Refills**

www.simms.ca

ITEM SURFACE DESIGNATION SIZE PILE DEPTH DIAMETER SHELF WEIGHT/PACK NO. mm in mm in PACK Kg Ib



### **Golden Touch Superior Performance Series**

"Microfiber Technology" fabric blend for a superior painting performance. Provides extremely fine, consistent finishes when rolling in either direction with low splatter and low lint application. Paint pick up and coverage is excellent along with being very durable. 6mm pile ideal for semi-gloss and high gloss paints. 10mm pile ideal for flat, low sheen and semi-gloss paints. 15mm pile for use with flat and low sheen paints and 19mm pile recommended for flat paints. Solvent resistant polypropylene core.

R-700 R-701 R-702 R-703	SMOOTH SMOOTH & SEMI-SMOOTH SEMI-SMOOTH & SEMI-ROUGH SEMI-ROUGH & ROUGH	240 240 240 240	9 ½ 9 ½ 9 ½ 9 ½ 9 ½	6 10 15 19	1/4 3/8 1/2 3/4	38 38 38 38	1½ 1½ 1½ 1½ 1½	30 30 25 20	2.5 2.5 2.0 2.0	5 ½ 5 ½ 4 ½ 4 ½
4709	SMOOTH & SEMI-SMOOTH 2 Pack	240	9 ½	10	3/8	38	1½	12	1.3	2 3/4
4710	SEMI-SMOOTH & SEMI-ROUGH 2 Pack	240	9 ½	15	1/2	38	1½	12	1.5	3 1/4
4711	SMOOTH & SEMI-SMOOTH 3 Pack	240	9 ½	10	3/8	38	1½	24	6.1	13 ½
4712	SEMI-SMOOTH & SEMI-ROUGH 3 Pack	240	9 ½	15	1/2	38	1 ½	23	6	13.3





**Polylamb®**. High density, knitted polyester and nylon fabric blend. High paint carrying capacity. Ideal for applications where coverage is required such as drywall priming, painting on particle board, plywood, masonry surfaces and other exterior jobs. 6mm pile for all flat, low sheen and semi-gloss latex paints or flat and low sheen oil paints. 10mm for flat and low sheen paints. 13mm to 31mm piles for all flat paints. Solvent resistant polypropylene core.

R-6	78 SMOOTH	240	9 ½	6	1/4	38	1 ½	30	2.3	5
R-6	79 SMOOTH & SEMI-SMOOTH	240	9 ½	10	3/8	38	1 ½	25	2.1	$4^{5/8}$
R-6	80 SEMI-ROUGH	240	9 ½	13	1/2	38	1 ½	20	1.8	4
R-6	81 SEMI-ROUGH	240	9 ½	19	3/4	38	1 ½	16	1.4	3
R-6	33 ROUGH	240	9 ½	31	1 1/4	38	1 ½	16	1.8	4

Pro Packs												
R-669	SMOOTH & SEMI-SMOOTH	240	9 ½	10	3/8	38	1 ½	10	8.4	18 ½		
R-670	SEMI-ROUGH	240	9 1/2	13	1/2	38	1 ½	10	9.1	20		
R-671	SEMI-ROUGH & ROUGH	240	9 ½	19	3/4	38	1½	10	6.8	15		

## **Roller Refills**



www.simms.ca

ITEM SURFACE DESIGNATION SIZE PILE DEPTH DIAMETER SHELF WEIGHT/PACK NO. mm in mm in pack kg ii

### **Professional**

**"Lint Free"**. Best quality, shed-resistant woven fabric blend. Provides exceptionally smooth finishes. 6mm pile ideal for semi-gloss and high gloss paints. 10mm pile ideal for flat, low sheen and semi-gloss paints. 15mm pile for use with flat and low sheen paints. 19mm pile for flat paints. Solvent resistant polypropylene core

	pile for use with flat and low sheen	•								
R-600	SM00TH	190	7 ½	6	1/4	38	1 ½	30	1.4	3
R-601	SMOOTH & SEMI-SMOOTH	190	7 ½	10	3/8	38	1½	30	1.5	3 1/4
R-620	SMOOTH	240	9 ½	6	1/4	38	1½	30	2.3	5
R-621	SMOOTH & SEMI-SMOOTH	240	9 ½	10	3/8	38	1 ½	30	2.6	5 3/4
R-622	SEMI-SMOOTH & SEMI-ROUGH	240	9 ½	15	1/2	38	1 ½	25	2.1	$4^{5/8}$
R-623	SEMI-ROUGH	240	9 ½	19	3/4	38	1 ½	20	1.8	4
Pro P	acks									
R-631	SMOOTH & SEMI-SMOOTH 10 Pack	240	9 ½	10	3/8	38	1½	10	8.4	18 ½
R-632	SEMI-SMOOTH & SEMI-ROUGH	240	9 ½	15	1/2	38	1 ½	10	8.6	19
D (22	10 Pack	240	0.1/	10	2/	20	1 1/	10	0.1	20
R-633	SEMI-ROUGH 10 Pack	240	9 ½	19	3/4	38	1½	10	9.1	20
4703	SMOOTH & SEMI-SMOOTH	240	9 ½	10	3/8	38	1½	24	3.8	8 3/8
	3 Pack									
4707	SEMI-SMOOTH & SEMI-ROUGH	240	9 ½	15	1/2	38	1 ½	23	4	8 7/8
	3 Pack									
Lint F	ree refills.									
4885	SMOOTH	450	18	6	1/4	38	1½	10	1.5	3 1/4
4886	SMOOTH & SEMI-SMOOTH	450	18	10	3/8	38	1½	10	1.8	4
4887	SEMI-SMOOTH & SEMI-ROUGH	450	18	15	1/2	38	1 ½	10	2	4 ½



### **General Purpose**

Better quality knitted polyester fabric. Moderately priced. Excellent coverage. 6mm pile for all flat, low sheen and semi-gloss latex paints or flat and low sheen oil paints. 10mm for flat and low sheen paints. 13mm to 31mm piles for all flat paints. Solvent resistant polypropylene core.

R-150	SM00TH	190	7 ½	6	1/4	38	1 ½	30	1.5	3 1/4
R-120	SMOOTH & SEMI-SMOOTH	190	7 ½	10	3/8	38	1 ½	25	1.4	3
R-151	SMOOTH	240	9 ½	6	1/4	38	1 ½	30	2.1	$4^{5/8}$
R-121	SMOOTH & SEMI-SMOOTH	240	9 ½	10	3/8	38	1 ½	25	1.8	4
R-175	SEMI-ROUGH	240	9 ½	13	1/2	38	1 ½	20	1.6	3 ½
R-177	SEMI-ROUGH	240	9 1/2	19	3/4	38	1 ½	16	1.4	3
R-179	ROUGH	240	9 ½	31	11⁄4	38	1½	16	1.6	3 ½





### www.simms.ca

## **Roller Refills**

ITEM	SURFACE DESIGNATION	SIZE		PILE DEPTH		DIAMETER		SHELF	WEIGHT/PACK	
NO.		mm	in	mm	in	mm	in	PACK	Ka	lb



### **Econo Grade**

Good quality knitted polyester fabric. Excellent for flat latex paints on surfaces where a fine finish is not required. Solvent resistant polypropylene core.

R-161	SMOOTH & SEMI-SMOOTH	240	9 ½	10	3/8	38	1 ½	25	1.6	3 ½
R-456 (2 pack)	SMOOTH & SEMI-SMOOTH	240	9 ½	10	3/8	38	1 ½	12	1.6	3 ½



### **Specialty**

100% nylon fabric. Fabric, adhesive and core bond together for use with strong solvent-based coatings. Use with epoxy, fiberglass resins, texture coatings, moisture cure urethane varnishes and adhesives. Solvent resistant polypropylene core.

R-890

240

9 $\frac{1}{2}$ 5

3/16

38

1 $\frac{1}{2}$ 30

2.7

6

Foam. Good quality, spiral wound. Single-use. Ideal for applying oil based semi-gloss and high gloss paints, melamine, urethanes, stains and varnishes. Not recommended for use with lacquer or shellac. Solvent resistant polypropylene core.

R-200 (2 pack) SMOOTH 240 9 ½ 3 1/8 38 1½ 18 1.6 3½

Foam. Better quality, spiral wound. Ideal for applying oil based semi-gloss and high gloss paints, melamine, urethanes, stains and varnishes. Not recommended for use with lacquer or shellac. Phenolic core.

R-196 SMOOTH 240 9½ 3 1/8 38 1½ 36 1.6 3½

Foam. Best quality, thicker and seamless. Ideal for use with oil based semi-gloss and high gloss paints, melamine, urethanes, stains and varnishes. Not recommended for use with lacquer or shellac. Plastic core.

R-211 SMOOTH 240 9 ½ 10 3/8 38 1½ 25 1.6 3 ½

Slit-Foam. The foam contains slits to contour around uneven surfaces. Ideal for painting stucco, brick, cinder block, cement floors and acoustical ceilings. Not recommended for use with lacquer or shellac. Plastic core.

R-216 UNEVEN SURFACES 240 9 ½ 19 ¾ 38 1½ 15 1.1 2 3/8

Mocryl® Fabric. For fine finishes. Use with semi-gloss and high gloss paints, enamels, varnishes, melamine, marine finishes, adhesives and liquid fiberglass. Solvent resistant polypropylene core.

R-221 SM00TH 240 9½ 6 ¼ 38 1½ 36 2.5 5½

Stucco. For textured paints. Ideal for creating stucco, heavy textured looks and specialty faux finishes. Solvent resistant polypropylene core.

R-223 TEXTURED 240 9 ½ 10 3/8 38 1 ½ 25 2.3 5

Driveway Sealer Applicator. Three Piece roller coater for applying driveway sealers. Consists of good quality knitted polyester fabric refill, "D.I.Y." roller frame and 48" wooden extension pole. Single-use. Replacement refill also available. Solvent resistant polypropylene core.

**APPLICATOR** DA-4551 240 9 1/2 1 ½ 10 5.0 11 R-471 **REFILL** 240 9 1/2 19 38 1½ 16 1.3  $2^{7/8}$ 

## **Roller Frames**



www.simms.ca

### **Features of a Quality Roller Frame**

Two tension bends to keep refill securely on frame, no "creeping" (sliding-off)

5-wire cage design for easy refill on/off attachment



Remember, a better quality roller frame will be more comfortable to hold, roll smoother and last longer.

life with extension pole use



**Roller Frames** 

www.simms.ca

ITEM SURFACE DESIGNATION

SIZE DIAMETER mm in mm

in

**SHELF** PACK

6

12

WEIGHT/PACK Kg lb



### **Professional**

Unique single-wire, chrome-plated roller frame. Balanced design and light tubular construction reduce "arm fatique". Can be used with standard 38mm (1 ½") diameter roller refills. Comfortable ergonomic rubber grip. Threaded for use with extension poles. Set of end bearings included with frame.

**ROL-TEK® PRO FRAME** F-2200 A-2265 **ROL-TEK® END BEARINGS** 

(For F-2200 Frame)

38 1 ½ 38 1 1/2

2.7 0.2

6 1/2



Heavy-duty  $8mm (\frac{5}{16})$  chrome-plated steel shank, reduces bending when using with an extension pole. Heavygauge 3.8mm five wire cage assembly. Available in both natural hardwood and injection-moulded plastic handles with metal insert or grommet for extra strength. Threaded for use with extension poles.

F-115 PRO CAGE FRAME, 5-WIRE

> 5-WIRE Plastic Handle Metal Grommet

**Wood Handle** 

240 9 1/2 38

1 ½

1 ½

10

4.1

9

Metal Threads with Grommet F-113 PRO CAGE FRAME,

240

9 1/2

38

10

8 1/4

3.7



Heavy-duty 8mm (5/16") chrome-plated steel shank, reduces bending when using with an extension pole. Two tension bends on five wire cage assembly to prevent refill creeping. Available in both natural hardwood and injection-moulded plastic handles with metal insert or grommet for extra strength. Threaded for use with extension poles.

PRO CAGE FRAME, F-115i 5-WIRE

240

9 1/2

38

10

1 ½

1 ½

4.5

97/8

F-113i

PRO CAGE FRAME,

Metal Threads with Grommet

**Wood Handle** 

5-WIRE Plastic Handle Metal Grommet 240

9 1/2

38

10

4.1

9

**Professional** 



F-160 **ADJUSTABLE FRAME** 

450

38

1 ½

4.5

20

10

Adjustable frame for 18" roller refills. Comfortable ergonomic rubber grip. Threaded for use with extension pole. Set of end caps included.

18

**ROLLER END CAPS** 4883

38

1 ½

0.2

1/2

### **Roller Frames**



www.simms.ca

WEIGHT/PACK ITEM SURFACE DESIGNATION SIZE DIAMETER SHELF NO. PACK mm in mm in Kg

Sturdy 6.4mm (1/4") chrome-plated steel shank. Lightweight aluminum handle which extends up to a length of 71 cm (28") eliminating use of extension pole. For simple "DIY"er household painting jobs.

F-185 EXTENDABLE HANDLE CAGE FRAME, 5-WIRE

**Aluminum Handle** 

240 9 ½ 38

4.1 12



Sturdy 6.4mm (1/4") galvanized steel shank. Two tension bends on five wire cage assembly to prevent refill creeping. Available in two unique Simms comfort design injection-moulded plastic handle designs. Threaded for use with extension poles.

9 1/2

F-194 PREMIER QUALITY CAGE FRAME,

> 5-WIRE Plastic Handle

240 9 1/2

38

38

38

38

1 ½

1 ½

5.7

5.2

20

10

12 1/4

11 ½

F-191 **GENERAL PURPOSE** 

CAGE FRAME, 5-WIRE

Plastic Handle

F-190 **GENERAL PURPOSE** 

CAGE FRAME. 5-WIRE Plastic Handle 190 7 ½

240

1 ½

1 ½

10

4.1



9

6

9

8



Economically priced. Sturdy 6.4mm (1/4") chrome-plated steel shank. Plastic handle threaded for use with extension poles. Lightweight for "DIY"er use.

9 ½

240

CONSUMER CAGE FRAME, F-189

4-WIRE

Plastic Handle



Excellent quality trim roller cage frames with plastic handles threaded for extension pole use. Fits standard 38mm (1 1/2") diameter trim roller refills.

3

4-WIRE Plastic Handle

100

75

38

38

1 ½

1 ½

24

24

4.1

3.6

2.7




TRIM CAGE FRAME, A-094

TRIM CAGE FRAME,

4-WIRE

A-053

Plastic Handle





www.simms.ca

### **Features of a Quality Roller Tray**

- Constructed of tough polypropylene plastic that will not rust and resists all common paint solvents
- Deep well design for large paint capacity
- Wide roll-out grid that covers full width of roller and distributes paint evenly, eliminating skidding



Unique integral leg design gives rigid support to the tray for use on a ladder or floor. Eliminates leg breakage. Leg notches firmly grip a wide range of step ladders.

Perfectly-fitting tray liners mean no more messy clean-ups and colour changes are as simple as changing liners.

# ROLL WITH CONFIDENCE



### **JUMBO PLASTIC TRAY**

- Extra deep to hold more paint and prevent spills
- Extremely sturdy and easy to shift while on floor without tipping
- Hand slots for stable tray carrying
- A real paint contractor favourite



### **Simms Professional Tray System**



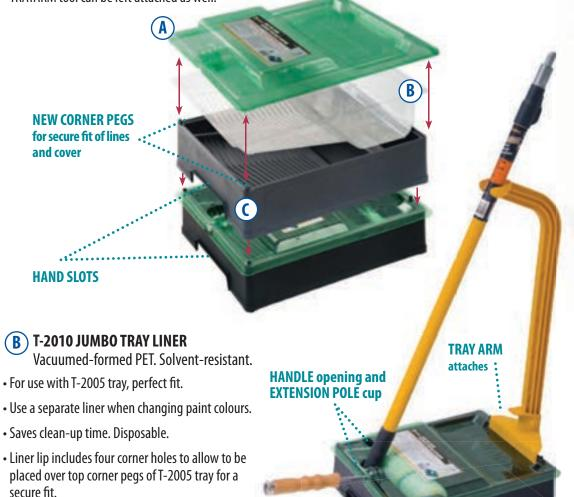
www.simms.ca

### The most popular professional roller tray in Canada!

## Includes Jumbo Paint Roller Tray, Tray Liner and Tray Cover and works with the Simms TRAYARM lifting tool

- A T-2015 JUMBO TRAY COVER Vacuumed-formed PET.
- Your environmental choice! Reduces clean-up time and disposal of paint into the environment.
- For use with T-2005 tray, designed to allow 2nd paint tray to be stacked onto cover for convenient storage.
- Keeps paint and roller fresh during painting breaks or even overnight.
- Accommodates up to a wet 1¼ (31mm) pile roller.
- Opening for handle so that roller and cage frame can be left in tray under the cover.
- Extension pole may be rested in cup-like holder and stood up in the TRAYARM, safely off the floor. Simms TRAYARM tool can be left attached as well.

- T-2005 JUMBO ROLLER TRAY
  Constructed of IMPACT RESISTANT RECYCLED
  POLYPROPYLENE plastic that will not rust and
  resists common paint solvents.
- DEEP-WELL DESIGN to hold more paint and prevent paint spills (3.5 quart (L) paint capacity).
- WIDE ANTI-SKID GRID covers full width of roller and distributes paint evenly.
- HAND SLOTS for stable tray carrying.
- Designed to be USED FROM THE FLOOR in conjunction with a roller and extension pole.
- NEW CORNER PEGS allow for a secure fit of tray liner and cover.





## **Rollers Trays & Liners**

www.simms.ca

WEIGHT/PACK ITEM DESCRIPTION **ROLLER SIZE** CAPACITY SHELF PACK mm Kg



Impact resistant recycled polypropylene. Resistant to solvents. Patented deep-well design to hold more paint and prevent spills. Anti-skid grid controls the amount of paint on roller for even painting results. Designed to be used from the floor in conjunction with a roller and extension pole. Excellent for large surface painting jobs. The professional painter's choice.

T-2005 JUMBO PROFESSIONAL Plastic Roller Tray

240 9 1/2

7.9

17 1/2

Vacuumed-formed PET. Disposable. Use a separate liner when changing paint colours on the same project. Saves clean-up time. For use with T-2005 tray. Solvent resistant. Contains a high percentage of recycled plastic

T-2010 JUMBO PROFESSIONAL **Plastic Tray Liner** 

240

9 1/2

10

50

3.4

71/2



Vacuumed-formed PET. For use with Simms T-2005 tray to keep paint fresh during breaks and overnight. Helps to reduce clean-up time and disposal of paint into the environment. Includes opening for handle so that roller and cage frame can be left assembled under cover. Contains a high percentage of recycled plastic

JUMBO PROFESSIONAL

**Plastic Tray Cover** 

1.6 3 1/2



Impact resistant recycled polypropylene. Resistant to solvents. Patented high wall, anti-skid grid and ladder leg lock design. Use on a ladder or on the floor. Another paint contractor's favourite.

T-160

LADDER-MATE® Plastic Roller Tray

240

9 ½

10

50

20

50

3.4

7 ½

Vacuumed-formed PET. Disposable. Use a separate liner when changing paint colours on the same project. Saves clean-up time. For use with T-160 tray. Solvent resistant. Contains a high percentage of recycled plastic

T-165

LADDER-MATE® **Plastic Tray Liner**  240

9 1/2

2

2

2.2

 $4^{7/8}$ 



Impact resistant recycled polypropylene. Resistant to solvents. Smaller capacity design.

T-150 **GENERAL PURPOSE** Plastic Roller Tray

9 1/2

10 ½ 4.8

Vacuumed-formed PET. Disposable. Use a separate liner when changing paint colours on the same project. Saves clean-up time. For use with T-150 tray. Solvent resistant. Contains a high percentage of recycled plastic

**GENERAL PURPOSE** T-155

**Plastic Tray Liner** 

240

9 1/2

1

1

2.1

 $4^{5/8}$ 

## **Rollers Trays & Liners**



www.simms.ca

ITEM	DESCRIPTION	ROLLER SIZ	ZE	CAPACITY	SHELF	WEIGHT/P	ACK	
NO.	DESCRIPTION	mm	in	I	qt	PACK	Kg	lb

Solvent Resistant PET Plastic For use with 18" Rollers. Extra large well holds more paint than similar size trays.

T-410 INDUSTRIAL ROLLER TRAY 2.7



Heavy gauge plated steel. Ribbed bottom. Ladder-hook legs. For painting from floor or ladder. Large paint capacity for big surface painting jobs. Excellent for strong solvent coatings.

JUMBO PROFESSIONAL T-300

Metal Roller Tray

240 9 1/2

10

10.9

24

8

Vacuumed-formed PET. Disposable. Use a separate liner when changing paint colours on the same project. Saves clean-up time. For use with T-300 tray. Solvent resistant. Contains a high percentage of recycled plastic

JUMBO PROFESSIONAL T-320

Plastic Tray Liner

240 9 1/2

50

3.6



Heavy-duty plated steel. Ribbed bottom. Ladder-hook legs. Medium level paint capacity. Solvent resistant.

T-225 **DEEP WELL** 

Metal Roller Tray

240

9 1/2

10

5.0

11



Vacuumed-formed PET. Disposable. Use a separate liner when changing paint colours on the same project. Saves clean-up time. For use with T-225 tray. Solvent resistant. Contains a high percentage of recycled plastic

T-245 **DEEP WELL** 

**Plastic Tray Liner** 

Metal Roller Tray

9 1/2

1

1

2

2.7

6

Smaller, easy to move steel tray. Ribbed bottom. Ladder-hook legs. Solvent resistant.

T-175 "D.I.Y." 240

9 1/2

1

20

26

11.8



Vacuumed-formed PET. Disposable. Use a separate liner when changing paint colours on the same project. Saves clean-up time. For use with T-175 tray. Solvent resistant. Contains a high percentage of recycled plastic

T-195

"D.I.Y."

Plastic Tray Liner

240

9 1/2

50

2.3

5





www.simms.ca

## **Roller Sets**

ITEM DESCRIPTION SIZE PILE DEPTH DIAMETER SHELF WEIGHT/PACK NO. mm in mm in PACK Kg II



#### **Professional**

"Lint Free". Pro quality set. Contains 2L (2 qt.) capacity Ladder-Mate® plastic roller tray (T-160), 5-wire roller cage frame and one shed-resistant woven fabric blend roller refill for fine finishes. Use with all paints. Ideal for flat, low sheen and semi-gloss paints on smooth and semi-smooth surfaces.

S-421 ROLLER SET 3 PIECE 240 9 ½ 10 3/8 38 1½ 10 7.3 16 (Tray, Frame & Refill)



### **General Purpose**

Better quality set. Moderately priced. Contains 1L (1 qt.) plastic roller tray (T-150), 5-wire roller cage frame and one general purpose polyester knitted fabric roller refill. Excellent coverage. Use with all flat and low sheen paints on smooth and semi-smooth surfaces.

S-960 ROLLER SET 3 PIECE 240 9 ½ 10 3/8 38 1½ 16 8.2 18 (Tray, Frame & Refill)



### **Econo Grade**

Good quality set. For basic painting where a fine finish is not required. Contains 1L (1qt.) plastic roller tray (T-150), 5-wire roller cage frame and one single-use polyester knitted fabric roller refill. Use with flat latex paints on smooth and semi-smooth surfaces.

S-950 ROLLER SET 3 PIECE 240 9 ½ 10 3/8 38 1 ½ 16 8.2 18 (Tray, Frame & Refill)



## TRAVARM

### **WORK SMARTER NOT HARDER**

A great painter's tool designed to make the job easier. Eases back and leg strain by eliminating the need to bend over to move or pick up a roller tray. Safely and visibly holds a paint roller on an extension pole in an upright position during painting breaks instead of disassembled or lying flat on the floor avoiding paint spills and accidents. Convenient for carrying a paint tray over furniture, up and down staircases, through doors and other narrow spaces with the ease of one hand. The tool affixes to the bottom of the Simms T-2005 tray for a secure lock. The adjustable clamp can be used to secure other types of trays (both metal & plastic).

A-2007 TRAY ARM 10 7.4 16

Paint Tray Lifting Tool & Organizer

### **Extension Poles**



www.simms.ca

ITEM DESCRIPTION Length

Diameter SHELF PACK in

WEIGHT/PACK lb MASTER PACK

WEIGHT/PACK Kg

#### **Pro Everlok**



Strong, sturdy and lightweight anodized aluminum extension poles. Non slip and non stick surface prevents paint buildup. Double grooved variable positive locking allows for adjustment to any length and prevents pole from twisting. Large foam handle for relaxed comfort and heavy duty aluminum threaded tip. Patent Pending.

mm

A-2064	TELESCOPIC	0.3m-0.6m	1'-2'	25	1	6	0.9	2
A-2065	TELESCOPIC	0.6m-1.2m	2'-4'	25	1	6	1.5	3.4
A-2066	TELESCOPIC	0.9m-1.8m	3'-6'	25	1	6	2.3	5.1
A-2067	TELESCOPIC	1.2m-2.4m	4'-8'	25	1	6	2.7	5.9
A-2068	TELESCOPIC	1.2m-3.6m	4'-12'	25	1	4	3.0	6.5
A-2069	TELESCOPIC	1.8m-5.4m	6'-18'	25	1	4	5.4	11.8

### **Professional Quality**



Push Button-Lock, Fiberglass / Aluminum. Exterior fiberglass pole with slot-locking aluminum inner tube. Push button (thumb release) mechanism that locks positions in 6 inch increments.

A-2054	TELESCOPIC	0.3m-0.6m	1'-2'	32	1.25	6	2.5	5.5
A-2055	TELESCOPIC	0.6m-1.2m	2'-4'	32	1 1/4	6	3.3	7.3
A-2056	TELESCOPIC	0.9m-1.8m	3'-6'	32	1 1/4	6	4.4	9.6
A-2057	TELESCOPIC	1.2m-2.4m	4'-8'	32	1 1/4	6	5.4	11.8
A-2058	TELESCOPIC	1.8m-3.6m	6'-12'	32	1 1/4	6	7.5	16.5
A-2059	TELESCOPIC	2.4m-4.8m	8'-16'	32	1 1/4	6	10.7	23.5

Lightweight and non-corrosive telescopic aluminum extension pole. Plastic tip.

Fast and easy length adjustment with a turn lock. Threaded for standard use with roller frames.

TELESCOPIC A-2040 106-180cm 42"-72" 25 10 5.0 11

High quality hardwood threaded tip extension pole for use with any standard roller frame.

6714 ONE-PIECE 135cm 15/16 0.4 50 19.4 42 3/4 **THREADED** 

High quality hardwood tapered end (no threads) extension pole. Use with Junco roofing brush. (Simms #5920).

6829 **ONE-PIECE** 135cm 54" 28  $1^{1/8}$ 0.6 11/4 50 28.0 613/4 **TAPERED** 

### **Metal Adapter**

Threaded metal tip. Attaches to end of any 23mm ( $^{15}/_{16}$ ") diameter extension pole or broom handle for use with standard roller frames.

KLAMP-TITE A-080 23 15/16 1 0.1 1/4 **ADAPTER** 





## **Promotional Rollers**

www.simms.ca
the same of the same of

www.simms.ca	ITEM NO.	SURFACE DESIGNATION	SIZE mm	E in	PILE DE mm	PTH in	DIAME mm	TER in	SHELF PACK	WEIGHT Kg	T/PACK lb
Garrange States  See Samuels States  See Samue	4704	GENERAL PURPOSE THREE PACK POLYESTER FABRIC (Solvent resistant polypropylene core)	240	91/2	10	3/8	38	1½	24	4.2	91/4
13	4702	"LINT FREE" THREE PACK POLYESTER WOVEN FABRIC (Solvent resistant polypropylene core)	240	91/2	10	3/8	38	1½	24	3.8	8 3/8
Marine G	4553	ECONO FOUR PACK POLYESTER FABRIC (Solvent resistant polypropylene core)	240	9 1/2	10	3/8	38	1½	18	3.2	7 1/8
	4562	ECONO SIX PACK POLYESTER FABRIC (Solvent resistant polypropylene core)	240	91/2	10	3/8	38	1½	12	2.1	4 <sup>5</sup> / <sub>8</sub>
	C-256	CAGE FRAME & 2 ROLLER REFILLS ECONO POLYESTER FABRIC (Solvent resistant polypropylene core)	240	9 1/2	10	3/8	38	1½	20	6.8	15
	C-260	ROLLER COATER THREE PIECE TELESCOPIC EXTENSION POLE, CAGE FRAME & ROLLER REFILL	240	9½	10	3/8	38	1½	12	8.4	18 5/8

# **Promotional Roller Sets**



www.simms.ca

ITEM NO.	SURFACE DESIGNATION	SIZ mm	E in	PILE DE mm	EPTH in	DIAMI mm	ETER in	SHELF PACK	WEIGH Kg	T/PACK lb	
4779	PRO MAX PROFESSIONAL QUALITY SIX PIECE (Tray, Liner, Frame, 2 Refills & Brush)	240	9 ½	10	3/8	38	1½	10	8.4	18 ½	
4774	PRO SELECT PROFESSIONAL QUALITY FIVE PIECE (Tray, Frame, 2 Refills & Brush)	240	9 ½	10	3/8	38	1½	10	7	15 ½	
S-369	DECOR-MATE BETTER QUALITY THREE PIECE (Tray, Frame & Refill)	240	9 ½	10	3/8	38	1½	16	8.2	18	
S-370	DECOR-MATE "LINT FREE" THREE PIECE (Tray, Frame & Refill)	240	9 ½	10	3/8	38	1½	10	7.3	16	-
S-570	STAIN FOUR PIECE (Tray, Frame, Refill & Brush)	240	9 1/2	13	1/2	38	1½	10	7.7	17	
S-721	BLUEJAY FOUR PIECE (Tray, Liner, Frame & Refill)	240	9 ½	10	3/8	38	1½	10	6.8	15	4
4479	MULTI-PIECE FIVE PIECE (Tray, Frame, 2 Refills & Brush)	240	9 ½	10	3/8	38	1½	10	7.7	17	
4769	MULTI-PIECE THIRTEEN PIECE PAINT SET	240	9 ½	10	3/8	38	1½	10	9.1	20	4





# Time Trimmer® Mini-Rollers

www.simms.ca

Painting hard to reach places and those specialty projects can be done quickly and easily with the complete line of Time Trimmer® mini-rollers. From kitchen cupboards, to stair spindles, there's a specialty Time Trimmer® mini-roller for every type of job. So when your customers want the job done right, reach for the roller that saves them time and earns you money. Reach for Time Trimmer® mini-roller from Simms.

#### ... Because Time is Money!

### **Super Fine Foam**



Ideal for high gloss paints, stains, varnishes, urethanes and melamine. Rounded ends (no lap marks)

#### **Gold Stripe Fabric**



Works well with flat and semi-gloss paints, exterior stains.


Paints both sides of corner at same time.

#### Micro Fibre Fabric



Works well with all paints, provides superior finish. Paints both sides of corner at the same time.

#### **Lint Free Fabric**




Use with flat, low sheen and semi-gloss paints. Ideal for cupboards, cabinets, shelving and doors.

## Frames hold both 100mm (4") and 150mm (6") refills



## Single-wire European format roller



# **Time Trimmer ® Mini-Rollers**



www.simms.ca

WEIGHT/PACK ITEM DESCRIPTION REFILL SIZE PILE DEPTH FRAME LENGTH TRAY SIZE SHELF PACK mm mm in cmcmin Kg

### **Super Fine Foam**

Extra high density foam. Produces super smooth finishes. No lap marks. Use when painting doors, cupboards, cabinets, furniture, toys, stairs, behind appliances and other hard to reach places. Ideal for applying melamine, urethanes, semi-aloss and high aloss paints, stains and varnishes to smooth surfaces.

A-100	ROLLER (FRAME & REFILL) Rounded Ends Threaded Handle	100	4	11		30.5	12	20	2.8	6 1/4
A-101	MINI-ROLLER Rounded Ends (12" Long Handle & 2 Refills)	100	4	11	7/16	30.5	12	20	2.9	6½



A-104	ROLLER REFILL Rounded Ends	100	4	11	<sup>7</sup> / <sub>16</sub>		20	0.5	1
A-136	ROLLER REFILL 2 PACK Rounded Ends	100	4	11	7/16		10	0.5	1
A-134	ROLLER REFILL 10 PACK Rounded Ends	100	4	11	<sup>7</sup> / <sub>16</sub>		10	2.3	5
A-106	ROLLER REFILL Rounded Ends	150	6	11	<sup>7</sup> / <sub>16</sub>		20	0.7	1½



S-100	ROLLER SET 3 PIECE	100	4	11	<sup>7</sup> / <sub>16</sub>	30.5	12 36x18	14x7	10	2.2	$4^{7/8}$
	(TRAY, FRAME & REFILL)										
	` '										
	Rounded Ends										
	Threaded Handle										



S-102	ROLLER SET 3 PIECE	150	6	11	<sup>7</sup> / <sub>16</sub>	30.5	12 36x20.5	14x8
	(TRAY, FRAME & REFILL)							
	Rounded Ends							
	Threaded Handle							



2.7

10

6



# **Time Trimmer® Mini-Rollers**

www.simms.ca

IT	ΓEM	DESCRIPTION	REFILL S	IZE	PILE DE	PTH	FRAME LE	NGTH	TRAY S	IZE	SHELF	WEIGHT/I	PACK
N	0.		mm	in	mm	in	cm	in	cm	in	PACK	Kg	lb



Su	per Fine Fo	am									
	"MINI" ROLLER SET 3 PIECE (TRAY, FRAME & REFILL) Square Ends	70	2 ¾	11	<sup>7</sup> / <sub>16</sub>	15	6 20.3x12	8 x 4 ¾	20	1.3	2 <sup>7</sup> /8
A-131	MINI-ROLLER REFILL (Replacement Refills for S115 Set) 2 Pack / Sqaure Ends	70	2 3/4	11	7/16				20	0.4	0.9



S-117 ROLLER SET 4PC (TRAY, FRAME & 2 REFILLS) Rounded Ends Threaded Handle 100 4 11 <sup>7</sup>/<sub>16</sub> 25 10 27.5 x 11x5 30 4.4 11 12.5



### **Gold Stripe Fabric**

Woven fabric. Small diameter roller gets into tight spots. Fabric over end of refill will paint both sides of corner at same time. Use with flat and semi-gloss paints and exterior stains on smooth to semi-rough surfaces. Ideal for painting interior: walls, ceilings, corners, cupboards, cabinets, closets, shelves and other hard to reach places. Excellent for painting exterior: siding, cement, fences, decks, eaves and soffits.

A-110	ROLLER (FRAME & REFILL)	100	4	12	15/32	41	16	20	3.6	8
A-112	ROLLER (FRAME & REFILL)	150	6	12	15/32	61	24	10	2.5	5 ½



A-114	ROLLER REFILL	100	4	12	<sup>15</sup> / <sub>32</sub>	20	0.7	1½
A-146	ROLLER REFILL 2 PACK	100	4	12	15/32	10	0.5	1
A-144	ROLLER REFILL 10 PACK	100	4	12	<sup>15</sup> / <sub>32</sub>	10	3.4	7 ½
A-116	ROLLER REFILL	150	6	12	15/32	20	0.8	1 3/4

# **Time Trimmer ® Mini-Rollers**



www.simms.ca

ITEM DESCRIPTION REFILL SIZE PILE DEPTH FRAME LENGTH TRAY SIZE SHELF WEIGHT/PACK NO. mm in mm in cm in cm in PACK Kg Ib

### **Gold Stripe Fabric**

S-110 ROLLER SET 3 PIECE (TRAY, FRAME & REFILL) Threaded Handle 100 4 12  $^{15}/_{32}$  30.5 12 36x18 14x7 10 2.2  $^{47}/_{8}$ 



### **Lint Free Fabric**

Lint free woven fabric. Small diameter roller gets into tight spots. Use with flat, low sheen and semi-gloss paints. Ideal for painting walls, ceilings, room corners, cupboards, cabinets, closet doors, shelves, and other hard to reach areas. For smooth to semi-smooth surfaces.

A-151	ROLLER REFILL 2 PACK	100	4	10	3/8		10	0.7	1 ½
A-154	ROLLER REFILL 2 PACK	150	6	10	3/8		10	0.8	1¾
A-153	ROLLER REFILL 10 PACK	100	4	10	3/8		10	3.4	7 ½



### **Microfiber Fabric**

Microfiber fabric. Small diameter roller gets into tight spots. Provides extremely fine, consistent finishes when rolling in either direction with low splatter and low lint application. Paint pick up and release is excellent along with being very durable. Fabric over end of the refill will paint both sides of corner at the same time

uuruu	ne. Favric over ena or the re	ını wın pai	וונ טטנוו	Sides 0	COTTIET	ut the st	unie um	е.				
A-157	EXTENDABLE ROLLER (Frame & Refill 2pk) Frame Extends up to 90mm/36"	100	4	10	3/8	90	36			10	3.3	6 1/4
A-158	ROLLER REFILL 2 PACK	100	4	10	3/8					10	0.5	1
S-112	ROLLER SET 3 PIECE (Tray, Frame, & Refill)	100	4	10	3/8	30.5	12	36	18	10	2.2	47/8
A-160	ROLLER REFILL 10 PACK	100	4	10	3/8					10	3.4	7 ½





# **Time Trimmer ® Mini-Rollers**

www.simms.ca

ITEM DESCRIPTION

REFILL SIZE mm ir PILE DEPTH mm in FRAME LENGTH cm in

TRAY SIZE

in

SHELF WEIGI PACK Ka

WEIGHT/PACK Kg lb



#### **Velour Fabric**


Short pile woven fabric. For fine finishes on smooth surfaces. Great for kitchen and bathroom painting including doors, cupboards, cabinets and other small areas. Also, works well on ironwork and metal surfaces. Ideal for applying semi-gloss and high gloss paints, urethanes, varnishes, stains, epoxy paints and lacquers.

A-118 ROLLER REFILL

100

4 5

0 0.7 1



#### **Roller Frames**

Single wire European style format. Chromed wire. Simms comfort design handles threaded for standard extension pole use. Useable with 100mm (4") or 150mm (6") refills.

F-102	ROLLER FRAME Threaded Handle	30.5	12	20	2.8	6 1/4
F-104	ROLLER FRAME	41	16	20	3.7	8



### **Roller Trays**

Threaded Handle

Vacuumed-formed PET. Deep-well design to hold more paint and prevent spills. Anti-skid grid for even paint loading. Contains a high percentage of recycled plastic

T-040 ROLLER TRAY 36 x 18 14 x 7 20 2.0 43/8

For use with 100mm (4") or less refills

T-060 ROLLER TRAY 36 x 20.5 14 x 8 20 2.5 5 ½

For use with 150mm (6") or less refills

## **Trim Coaters**



www.simms.ca

	DESCRIPTION	REFILL SIZE	:	PILE DEPTH		DIAMETER		SHELF	WEIGHT/PACK	
NO.		mm	in	mm	in	mm	in	PACK	Kg	lb

**General Purpose Woven Fabric**. Fine Finishes. Mini-diameter core and short metal wire frame and handle for small area painting. Ideal for semi-gloss and high gloss paints, enamels, varnishes, melamine, marine finishes, adhesives and fiberglass applications. Removable end caps included with roller. For smooth surfaces.

A-040	ROLLER Handle & Refill	75	3	6	1/4	22	7/8	20	0.9	2
A-041	ROLLER REFILL Two Pack	75	3	6	1/4	22	7/8	20	0.5	1



**General Purpose Polyester Fabric**. Unique Simms comfort design, short style plastic handle for painting into tight spots. Ideal for all flat paints on smooth and semi-smooth surfaces. Plastic end caps included with roller. Roller refill can also be used with standard 75mm (3") cage frame (Simms A-053).

A-044	ROLLER Handle & Refill	75	3	10	3/8	38	1½	20	1.1	23/8
A-045	ROLLER REFILL Single Pack	75	3	10	3/8	38	1½	20	0.6	11/3



**Specialty Nylon Fabric.** Unique Simms comfort design, short style plastic handle for painting into tight spots. Ideal for applying epoxy, fiberglass resins, texture coatings, moisture cure urethane varnishes and adhesives. For smooth surfaces. Plastic end caps included with roller. Roller refill can also be used with standard 75mm (3") cage frame (Simms A-053).

A-048	ROLLER Handle & Refill	75	3	3	1/8	38	1½	20	1.0	2 1/4
A-049	ROLLER REFILL Single Pack	75	3	3	1/8	38	1½	20	0.6	1 1/3



**General Purpose Foam**. Unique Simms comfort design, short style plastic handle for painting into tight spots. Ideal for applying urethanes, melamine, semi-gloss and high gloss paints, stains and varnishes. Not recommended for lacquer or shellac. For smooth surfaces. Plastic end caps included with roller. Roller refill can also be used with standard 75mm (3") cage frame (Simms A-053).

A-050	ROLLER Handle & Refill	75	3	3	1/8	38	1½	20	0.9	2
A-051	ROLLER REFILL Single Pack	75	3	3	1/8	38	1½	20	0.5	1





# **Trim Coaters**

www.simms.ca	ITEM NO.	DESCRIPTION	REFILL SI mm	ZE in	PILE DEI mm	PTH in	DIAME mm	TER in	SHELF PACK	WEIGHT Kg	/PACK Ib
7	semi-s gloss p Plastic	er Quality "Lint Free". Best quality, s mooth surfaces. 6mm ideal for semi-g aints. Both short style plastic handle o end caps included with A-054. 75mm and 100mm (4") refills with (Simms)	loss and h nd deluxe (3") rolle	nigh glo. Wire fr	ss paints ame wit	s. 10mm h threac	pile ide ded exte	eal for fl ension h	at, low sl andle vei	heen and rsions av	d semi- ailable.
	A-052	DELUXE ROLLER Handle & Refill 25 cm (10") long handle threaded for extension pole use.	75	3	6	1/4	38	1½	20	2.7	6
0	A-054	ROLLER Handle & Refill	75	3	6	1⁄4	38	1½	20	1.0	2 1/4
	A-055	ROLLER REFILL Single Pack	75	3	6	1/4	38	1½	20	0.6	11/3
	A-057	ROLLER REFILL Single Pack	75	3	10	3/8	38	1½	20	0.6	1 1/3
	A-090	DELUXE ROLLER Handle & Refill 25 cm (10") long handle threaded for extension pole use.	100	4	6	1/4	38	1½	20	2.9	6 <sup>3</sup> /s
	A-091	ROLLER REFILL Single Pack	100	4	6	1/4	38	1½	20	0.8	1 ¾
	A-093	ROLLER REFILL Single Pack	100	4	10	3/8	38	1½	20	0.8	1 ¾

## **Trim Coaters**



www.simms.ca

ITEM DESCRIPTION REFILL SIZE PILE DEPTH DIAMETER SHELF WEIGHT/PACK NO. mm in mm in pack kg ib

### **Elite Trim Coaters**

"Elite Professional Plus" high density, shed-resistant woven fabric provides a fine lint free finish. Paint pick-up and release is superior to regular woven rollers making painting easier. 10mm pile ideal for flat, low sheen and semi-gloss paints. Ideal for today's low VOC paints.

A-065	ROLLER WITH HANDLE & REFILL 25cm (10") long handle threaded for extension pole use	75	3	10	3/8	38	1½	20	3.2	7
A-066	ROLLER REFILL Single Pack	75	3	10	3/8	38	1½	20	0.6	11/3



A-096	ROLLER WITH HANDLE & REFILL 25cm (10") long handle threaded for extension pole use	100	4	10	3/8	38	1½	20	3.6	8
A-097	ROLLER REFILL Single Pack	100	4	10	3/8	38	1½	20	0.8	1 3/4



### **Trim Roller Tray**

Easy to hold trim roller tray. Unique Simms deep well design with anti-skid grid for even paint distribution. 21.6 cm x 14 cm ( $8 \frac{1}{2}$ " x  $5 \frac{1}{2}$ ") size with 0.3L (0.3 qt.) paint capacity. Vacuumed-formed solvent resistant PET plastic. Contains a high percentage of recycled plastic

T-050 ROLLER TRAY 75 3 100 2.8 6 1/4





# **Trim Roller Sets**

www.simms.ca

WEIGHT/PACK ITEM DESCRIPTION **REFILL SIZE** PILE DEPTH DIAMETER SHELF PACK mm in mm mm in Kg



#### Trim Roller Sets

**General Purpose Polyester Fabric.** Includes A-044 roller. Ideal for applying all flat paints. Not recommended for semi-gloss and high gloss coatings. For smooth and semi-smooth surfaces.

S-342 **ROLLER SET 3 PIECE** (Tray, Frame & Refill)

20 1.8 4

1 ½



**Premier Quality "Lint Free"**. Includes A-054 roller. Best quality, shed-resistant fabric for fine finishes. Ideal for all semi-gloss and high gloss paints on smooth surfaces.

S-344 **ROLLER SET 3 PIECE** (Tray, Frame & Refill)

1.8

**General Purpose Woven Fabric**. Includes A-040 mini diameter roller for tight spot painting. Ideal for semi-gloss and high gloss paints, enamels, varnishes, melamine, marine finishes, adhesives and fiberglass applications. Extra refill. Vacuumed-formed solvent resistant PET plastic T-050 tray.

**ROLLER SET 4 PIECE** S-346 (Tray, Frame & Refill)

22 7/8 1.8

20



"Premier Quality Lint Free". Best quality shed-resistant fabric for fine finishes. Ideal for all semi-gloss and high gloss paints on smooth surfaces.

S-354 TRIM ROLLER SET

100

38

11/2

2.7

6



4 PIECE (Tray, Cage Frame & 2 Refills)




www.simms.ca

ITEM DESCRIPTION SHELF WEIGHT/PACK NO. SHELF WEIGHT/PACK Kg I

#### **Bucket Grid**

Expanded metal grid in steel frame. Bent legs. For loading paint on a roller direct from a 20L (5 gal.) pail.

A-020 BUCKET GRID 24 6.8 15



### **Paint Can Liner**

Vacuumed-formed solvent resistant PET plastic. Paint can liner is designed to be used with standard 4L (1 gal) paint cans but is sturdy enough to be used on its own for painting trim work or other small painting projects. Will save painters clean-up time and saves them having to purchase and store empty paint cans. Wide lip covers the full rim of the paint can and is angled so paint will drips towards the inside of the paint can when brushing off excess paint and not down the outside of the can.

A-028 PAINT CAN LINER 20 0.73 1.6



#### **Painter's Mitt**

General Purpose. Thumb style mitt. Use with all paints. Synthetic lambswool fabric with protective polyethylene lining. Handy for painting poles, pipes, radiators, railings, wire fencing, screens and other unusual surfaces. Use in decorative faux finishing applications. Also, ideal for washing or polishing a car.

A-030 PAINTER'S MITT 20 1.7 3 34



### **Corner Roller**

General Purpose. Rounded, seamless foam roller for painting into corners and other tight spots. Plastic handle. Ideal for applying urethanes, melamine, semi-gloss and high gloss paints, stains and varnishes.

RT320C CORNER ROLLER 12 0.5 1



### **Trim Edger Tool**

For fast and easy trimming of doors, windows, ceilings and baseboards. High impact ABS plastic paint edger tool with patented angled, adjustable guide wheels. New and improved handle design which is larger and easier to hold, providing better control of the tool. Replaceable, shed-resistant nylon fabric pad. Pad size 121 mm x 89 mm  $(4 \frac{3}{4}$ " x 3  $\frac{1}{2}$ "). Use with all paints, stains, varnishes and enamels.

A-180	TRIM EDGER TOOL	20	1.6	3 ½
A-182	TRIM EDGER PAD REFILL Two Pack	20	1.0	2 1/4





www.simms.ca

ITEM DESCRIPTION SIZE SHELF WEIGHT/PACK NO. LENGTH WIDTH PACK Kg II



### **Blue Dolphin Pro-Line Painter's Tape**

Blue Dolphin Pro-Line Painter's Tape. Sharp, clean lines. Will not harm painted surfaces or drywall. Will not harm delicate surfaces and will not leave a sticky residue. 14 days clean & easy removal.

BDT25	BLUE DOLPHIN PRO-LINE PAINTER'S TAPE	55m (180ft)	25mm (1")	36	5.2	11 ½
BDT38	BLUE DOLPHIN PRO-LINE PAINTER'S TAPE	55m (180ft)	38mm (1 ½")	24	5.2	11 ½
BDT48	BLUE DOLPHIN PRO-LINE PAINTER'S TAPE	55m (180ft)	48mm (2")	24	6.6	14 ½



### **Dust Masks**

Dust masks with metal nose clip. For protection against construction dust such as drywall, wood, fibreglass and silica. Also, great for uses around the home such as mowing, sweeping, dusting, gardening and protection against pollen.

SDM005P 5 PACK MASKS	12	0.23	1/2
SDM050X BULK PACK	50	0.2	0.4



### **Sanding Sponge**

Sanding sponges. Long lasting, reusable and can be used wet or dry. Use on paint, wood, metal, plastic & drywall. Two grits on one sponge. Ideal for corners, furniture, baseboards & mouldings.

MF10	MEDIUM/FINE GRIT SQUARE	24	0.36	0.8
MC11	MEDIUM/COARSE GRIT SQUARE	24	0.36	0.8
MFA10	MEDIUM/FINE GRIT DUAL ANGLE	24	0.58	1.3
MCA11	MEDIUM/COARSE GRIT DUAL ANGLE	24	0.58	1.3
MF20	MEDIUM/FINE GRIT SQUARE BULK (NO PACKAGING)	32	0.55	1.2
MC21	MEDIUM/COARSE GRIT SQUARE BULK (NO PACKAGING)	32	0.55	1.2



#### **MAGNE-CLIP**

MAGNE-CLIP. Strong permanent magnet holds any size paint brush, 30mm(1-14") to 100mm(4"). Safely and securely clips onto any size paint can or tray, metal or plastic. Centers brush over paint can or tray preventing paint drips and spills.

5095 MAGNE-CLIP 24 3.7 8.2



#### **Brush & Roller Cleaner**

Paint brush & roller cleaner. Spin cleans and dries any size brush and roller quickly and thoroughly.

6006 SPINNER 6 3.9 8½



www.simms.ca

ITEM DESCRIPTION SHELF WEIGHT/PACK NO. SHELF WEIGHT/PACK Kg II

### **Paint Brush Extender**

Paint Brush Extender. Safely and securely holds any size brush. Easily adjusts to any angle. Fits all threaded extension poles. Allows for easier painting with difficult angles and hard to reach places.

6007 PAINT BRUSH EXTENDER 12 4 8.8



### **Caulking Guns**

1 QUART SMOOTH

	and the second s			
Traditi	onal 1/10 smooth cradle caulking gun. Available in blue			
6000	CAULKING GUN	24	6.9	1.5
	1/10 SMOOTH			
Traditi	onal 1Quart smooth type, cradle caulking gun w/strap. Features a clean out tool and spout	cutter.		
6002	CAULKING GUN	6	4.4	9.7
	1 QUART SMOOTH			
Unique	e 1/10 smooth, hex rod spring type skeleton caulking gun. Available in blue.			
6003	CAULKING GUN	24	8.6	19
	1/10 SMOOTH - HEX ROD			
For the	? "DIY"er. A "Never Drip" skeletal gun that features a spout cutter and ladder hook. Gray finis	h.		
6005	CAULKING GUN	12	6.8	15
	1/10 SMOOTH - HEX ROD			
For the	e "DIY"er. Cradle gun that features a clean out tool, spout cutter and ladder hook. Gray finish			
6009	CAULKING GUN	12	4.4	9.8
	1/10 RATCHET			
Profes	sional "Never Drip" gun features a clean out tool, spout cleaner, ladder hook and wrist strap.	Chrom	e finish	
6009C	CAULKING GUN	12	6.8	1.5
	1/10 RATCHET			
Heavy	-duty construction ideal for contractors. Featues alloy steel with a punch lever to stop caulk	flow.		
	CAULKING GUN	12	7.5	16 ½
	1/10 SMOOTH - ROTATING BARREL			
Heavy	duty construction ideal for contractors. Features a rotating barrel, punch lever, spout clean-	er, and	ladder l	hook.
6004	CAULKING GUN	6	5.4	1.





www.simms.ca

ITEM NO.	DESCRIPTION	SIZE	SHELF Pack	WEIGHT/PACK Kg lb	
Plasti	c Drop Sheets				
KL 300	UTILITY GRADE	9' x 12'	24	1.6	3 ½
KL 300 x 3	UTILITY GRADE	9' x 12'	3pk	1.6	3 ½
KL 31025	UTILITY GRADE	10' x 25'	16	2.2	4.8
KL 10400	UTILITY GRADE	9' x 400'	1	2.5	5 ½
KL 400	STANDARD GRADE	9' x 12'	18	1.4	3
KL 41025	STANDARD GRADE	10' x 25'	20	3.1	6.8
KL 800	HEAVY DUTY GRADE	9' x 12'	9	1.5	3.4
KL 81025	HEAVY DUTY GRADE	10' x 25'	18	7.7	17
KLE10	PRO 1 MIL	9' x 12'	24	4.5	10
KLE20	PRO 2 MIL	9' x 12'	16	6.6	14 ½
KLE30	PRO 3 MIL	9' x 12'	12	7.3	16
KLE101025	GENERAL PURPOSE	10' x 25'	16	16.8	37
KLE301025	INDUSTRIAL PURPOSE	10' x 25'	12	16.4	36

# Floor Finish Applicators



www.simms.ca

### Features of a Quality floor finish applicator



25cm (10") wide padded wood block applicators for applying stains, urethane and other finishes to floors

Wood block is threaded for use with standard broom handles

Pads are replaceable (screw and wig-nut attachment)

Synthetic lambswool type of fabric pad for applying oil-based stains and finishes





Woven fabric pad laminated to foam backing (resists shedding) for applying waterbased stains and finishes





# QUALITY and INNOVATION SINCE 1866

### **Head Office**

Tel: 506.635.6330 Fax: 506.635.6309

**Mailing address: Courier address:** 

T.S. Simms & Co. T.S. Simms & Co.

P.O. Box 820, 560 Main Street, Suite 320 Saint John, NB E2L 4C5 Saint John, NB E2K 1J5

### **Customer Service & Order Desk** (For Canada & U.S.A.)

Email: orderdesk@simms.ca

**Tel:** 506.635.6305 Fax: 506.635.6323

**Toll Free: Toll Free Fax:** 1.800.561.9100 1.888.756.0533



